## CONTENTS

The	Annual Governance Statement Message from the Leader of Bromsgrove District Council Explanatory Foreword Statement of Accounting Policies	3 10 11 18
ine	Core Financial Statements Movement in Reserves Statement Comprehensive Income and Expenditure Statement Balance Sheet Cashflow Statement	32 34 36 37
Not	es to the Core Financial Statements	
1	Accounting Standards Issued, not Adopted	38
2	Critical Judgements in Applying Accounting Policies	39
3	Assumptions Made about the Future and Other Major Sources of Estimation Uncertainty	39
4	Exceptional Items	40
5	Material Items of Income and Expenditure	40
6	Events after the Balance Sheet Date	40
7		
	Adjustments between Accounting Basis and Funding Basis under Regulations	41
8	Transfers to/from Earmarked Reserves	43
9	Other Operating Expenditure	44
10	Financing and Investment Income and Expenditure	44
11	Taxation and Non-specific Grant Income	44
	Capital Notes	
12	Property, Plant and Equipment	45
13	Investment Properties	49
14	Intangible Assets	50
15	Non-Current Assets held for sale	51
16	Capital Expenditure and Financing	52
17	Group Accounts	53
18	Inventories	55
19	Short Term Debtors	55
20	Cash and Cash Equivalents	55
21	Creditors	56
22	Provisions	56
23	Other Long Term Liabilities	56
24	Usable Reserves	56
25	Unusable Reserves	57
26	Movement in Capital Receipts Unapplied	60

DI	Jinsylove District Courien - Statement of Accounts 2015/14	
	CONTENTS	Page
28	Investing Activities	61
29	Financing Activities	61
30	Amounts reported for Resource Allocation Decisions	62
31	Trading Operations	64
32	Publicity	64
33	Non Distributed Costs	64
34	Members Allowances	64
35	Officers' Remuneration	65
36	External Audit Costs	70
37	Grant Income	70
38	Related Parties	72
39	Leases	74
	Financial Instrument Notes	
40	Financial Instruments Balances	75
41	Interest and Investment Income	76
42	Short Term Investments	76
43	Short term Borrowing	76
44	Nature and Extent of Risks Arising from Financial Instruments	77
45	Defined Benefit Pension Schemes	80
46	Contingent Liabilities	85
47	Social Housing Contribution	85
	Collection Fund Account and Related Notes to the Account	86
1		87
2 3	Council Tax Levels National Non Domestic Rates	88 88
4	Council Tax Major Preceptors	88
5	Collection Fund Surpluses/Deficits	88
6	Bad Debt Provision	89
7	NNDR Provision for appeals	89
	Statement of Responsibilities for the Statement of Accounts	90
	Auditors Report	91
	Glossary of Terms	Appendix A
		<i></i>

## Draft Annual Governance Statement 2013/14

## 1. Scope and responsibility

Bromsgrove District Council is responsible for ensuring that:

- its business is conducted in accordance with legal requirements and proper standards
- public money is safeguarded, properly accounted for, and used economically, efficiently and effectively.

The Council has a duty under the Local Government Act 1999 to make arrangements to secure continuous improvement in the way its functions are exercised, having regard to a combination of economy, efficiency and effectiveness.

In discharging this overall responsibility, Bromsgrove District Council is also responsible for maintaining proper arrangements for the governance of its affairs, which facilitate the effective exercise of its functions, including arrangements for the management of risk.

The Council's Executive Director of Finance and Resources is the officer with statutory responsibility for the administration of the Council's financial affairs as set out in section 151 of the Local Government Act 1972.

## 2. The purpose of the Governance Framework

The governance framework comprises the cultural values, systems and processes used by the Council to direct and control its activities, enabling it to engage, lead and account to the community. The framework allows the Council to monitor the achievement of its strategic objectives and to consider whether appropriate, cost-effective services have been delivered.

A significant part of the framework is the Council's system of internal control which is designed to manage risk to a reasonable level. It cannot eliminate all risks of failure to achieve policies, aims and objectives and can therefore only provide reasonable and not absolute assurance of effectiveness. The system of internal control is based on an ongoing process designed to identify and prioritise the risks to the achievement of the Council's policies, aims and objectives, to evaluate the likelihood and potential impact of those risks being realised, and to manage them efficiently, effectively and economically.

The governance framework has been in place at Bromsgrove District Council for the year ended 31 March 2014 and up to the date of approval of the annual report and accounts.

Bromsgrove District Council has responsibility for conducting, at least annually, a review of the effectiveness of its governance framework including the system of internal control. The review of effectiveness is informed by the work of the Members, Executive Directors, Heads of Service, and other managers of the Council who have responsibility for the development and maintenance of the Governance environment, and the Internal Audit Manager's annual report, and by the external auditors and other review agencies and inspectorates.

## 3. The Governance Framework

The Chartered Institute of Public Finance and Accountancy (CIPFA) has identified six principles of corporate governance that underpin the effective governance of all local authorities. Bromsgrove District Council has used these principles when assessing the adequacy of its governance arrangements. The main elements that contribute to these arrangements are listed below:

## Core Principle 1: focusing on the purpose of the Council and on outcomes for the community and creating and implementing a vision for the local area

- As part of the Transformation work undertaken clear Strategic Purposes have been developed and agreed by the Corporate Management Team and Members. Work is also being undertaken to link these purposes to the budgets in the authority.
- The residents magazine "Together Bromsgrove" is sent to all households twice a year
- Regular staff forums are held by Senior Management Team to communicate key issues and aims and purposes of the Council
- The Bromsgrove Partnership provides a partnership review forur
- Use of Worcestershire Viewpoint to support the measurement of resident satisfaction
- Consultation informs our Community Strategy which is available to the public
- The Council's budget monitoring statements show financial plans at a detailed level for the financial year
- Effective budgetary monitoring takes place monthly and is reported on a quarterly basis to Cabinet, Overview and Scrutiny and Full Council
- Savings have exceeded expectations
- Service standards have been published and are available to the public
- Scrutiny task groups are supported by Officers and have delivered tangible outcomes

## Core Principle 2: Members and Officers working together to achieve a common purpose with clearly defined functions and roles

- The Council's Constitution clearly sets out the roles and responsibilities of Councillors, and the procedural rules for Full Council, Cabinet and the other Boards operated by the Council
- Terms of reference for member working groups (e.g. Scrutiny Task Groups) are clearly defined
- Officers are appointed with clear job descriptions
- Adoption of statutory and professional standards
- Compliance with Financial Regulations and Contract Procedure Rules that are reviewed and approved by the Council
- Financial administration procedures are agreed by the Executive Director of Finance and Resources
- Appropriate segregation of duties and management supervision
- A clear scheme of Councillor/Officer delegation exists to provide clarity on the powers entrusted to those appointed to make decisions on behalf of the Council.
- The roles and responsibilities of Councillors are underpinned by an extensive Member Development Programme to include both mandatory and discretionary training.
- Overarching legal agreement between Bromsgrove District Council and Redditch Borough Council clearly defines the roles and responsibilities and the support from officers to deliver the joint services

## Core Principle 3: promoting values for the authority and demonstrating the values of good governance through upholding high standards of conduct and behaviour

- The Council's priorities and aims clearly demonstrate its vision and values
- A Member/ Officer protocol is set out within the Constitutior
- The behaviour of Councillors is regulated by the Member Code of Conduct and is supported by a number of protocols.
- There is an established and effective Standards Committee

## Core Principle 4: taking informed and transparent decisions which are subject to effective scrutiny and management of risk

There is an established and effective Overview and Scrutiny Boarc

- There is an established and effective Audit Board to advise Council on the effectiveness of Internal Control arrangements
- Shared Service Board receives regular progress and benefit realisation update: A review of the constitution is undertaken on a regular basis to ensure it enables members to make informed and transparent decisions
- A formal Service Level Agreement is in place with Worcester City Council to ensure Internal Control arrangements are reviewed in a consistent and professional way
- Decisions taken are formally minuted
  - An amended standard report template is in place which is subject to regular review by Officers to ensure appropriate information is available to members in making informed decisions.
- The Cabinet forward plan is rolled forward and reviewed weekly at Corporate Management Team.
- Overview and Scrutiny have an annual workplan supported by any considerations from the forward plan and have the authority to pre-scrutinise any Cabinet decisions. During 2013/14 Overview and Scrutiny undertook pre-scrutiny of :
  - Town Centre Regeneration and Public Realm improvements
  - Bromsgrove Parking Review
  - · CCTV Code of Practice
- Regular Task Groups are established to review service areas and to make recommendations for their improvement. These have included during 2013/14
  - Artrix Outreach Work
  - Youth provision
  - Air quality
  - Joint Srutiny of WRS
- Formal governance arrangements are in place for the shared services. The Shared Service Board meets on a regular basis to consider the impact of shared services and the benefits realised from the transformational activities being undertaken by the Council.
- Consideration of risk implications in committee reports and the decision making process
- Audit Board have a workplan that is reviewed at each meeting for completeness
- Full risk register for corporate and shared service risks. In addition the risk management of departmental risks was undertaken for 2013/14 by a web based on-line system to ensure managers control and mitigate risks in a timely manner
- Active health and safety arrangements, including a robust policy, Member champion, regular consideration of issues at SMT and Health and Safety Committee
- Regular Trade Union liaison meetings with Senior Management Team
- Financial management arrangements, where managers are responsible for managing their services within available resources and in accordance with agreed policies and procedures. Elements include:

monthly review of budgetary control information by Officers and the appropriate Portfolio Holder, to compare expected and actual performance

formal quarterly budgetary monitoring reports to the Cabinet and Overview and Scrutiny Board

- A revised and effective complaints/ compliments procedure is in place and is widely publicised.
- A whistle blowing policy is in place and available on the Council's web site
- · Freedom of Information requests are dealt with in accordance with established protocols
- All committee reports include reference where relevant to the potential impact on the Council's services

## Core Principle 5: developing the capacity and capability of Members and officers to be effective

The Council operates a Member Development Programme, overseen by a cross party Member Development Steering Group. The Programme is extensive and includes: induction, chairmanship training, performance training, portfolio holder training and mock Full Councils.

- Portfolio Holders meet on a monthly basis with Directors and Heads of Service to ensure they are aware of all issues within their service and to enable them to present reports at Cabinet in relation to their portfolio area
- The shared services have continued to develop across Bromsgrove District Council and Redditch Borough Council to improve resilience and capacity to deliver services
- There have been numerous opportunities for staff to take part in transformation sessions to include an understanding of systems thinking methods and to review current systems to enable an awareness of how improvements could be made.
- All staff have the opportunity to attend training courses, as approved by their Managers, provided through the staff training directory. Each member of staff receives a monthly one to one with their manager, at which training is also discussed.
- An induction programme is in place for Members
- Deputy s151 and Monitoring Officers are in place
- Staff Leadership Training is currently being developed
- Development of roles and responsibilities for staff managing the transformation of services

## Core Principle 6: engaging with local people and other stakeholders to ensure robust public accountability

- The Sustainable Community Strategy is positively used and developed in conjunction with the Bromsgrove Partnership.
- The Council has an Equalities Policy which is currently under review, convenes an Equality and Diversity Forum and supports community events that are funded via the Forum's annual community bids process.
- The District Council has a service level agreement with the voluntary sector infrastructure organisation, Bromsgrove and Redditch Network (BARN) to support the Compact and enable BARN to attend Bromsgrove Partnership Board meetings.
- The Council has service agreements with Artrix and Community transport service delivery (WRS) to ensure joint decisions are made on service provision
- Surveys are conducted on the Council's website, at the Customer Service Centre and resident feedback is obtained at Council events (e.g. Street Theatre) if required as determined by Heads of Service.
- Board, Cabinet and Council meetings are open to the public, with papers available on the internet.
- Clear and colourful publications e.g. Annual Report, residents' magazine "Together Bromsgrove"
- Customer complaints are tracked and monitored and actions reported to residents via the website.

## 4. Review of effectiveness

The Council has responsibility for conducting, at least annually, a review of the effectiveness of its governance framework including the system of internal control. This responsibility is in practice carried out by Senior and 4<sup>th</sup> tier Managers, with the S151 officer informing the Cabinet of any significant matters warranting their attention.

The review of effectiveness of the system of internal control is informed by three main sources: the work of Internal Audit; by Managers who have responsibility for the development and maintenance of the internal control environment; and also by comments made by external auditors and other review agencies/inspectorates.

## Internal Audit

Bromsgrove's responsibility for maintaining an effective internal audit function is set out in Regulation 6 of the Accounts and Audit Regulations 2003. This responsibility is delegated to the Executive Director Finance and Resources.

The Worcester City Internal Audit Services Team has been in place since June 2010 and operates in accordance with best practice professional standards and guidelines. It independently and objectively reviews, on a continuous basis, the extent to which the internal control environment supports and promotes the achievement of the Council's objectives and contributes to the proper, economic, efficient and effective use of resources. All audit reports go to the manager of the service, the appropriate Director and the Chief Executive. The Audit Board receives a quarterly report of internal audit activity and have input and final approval of the annual audit plan for the forthcoming year.

## <u>Managers</u>

Individual managers are responsible for establishing and maintaining an adequate system of internal control within their own sections and for contributing to the control environment on a corporate basis. There are a number of significant internal control areas which are subject to review by internal audit. All managers acknowledge their responsibilities and confirm annually that they have implemented and continuously monitored various significant controls. This is done on a checklist covering the following areas: Council objectives and service plans, staffing issues, corporate procedure documents, service specific procedures, risk management, performance management and data quality, and action on independent recommendations. This checklist is reviewed by the Executive Director Finance and Resources.

## External auditors and other review agencies/inspectorates

Our external auditors have not identified any significant weaknesses in our internal control arrangements when working with us throughout the year and in their annual audit letter.

Other external reviews during the year included:

External Auditor work, for example subsidy claim audits and annual audit

## 5. Significant governance and internal control issues

During 2013/14 there were no complaints made to the Standards Committee of alleged breaches of the Code of Conduct.

There were a small number of audit reports with no assurance and limited assurance, the internal audit service is working with Service Manager to help make improvements in these area to ensure controls are properly put in place

The External Audit Annual Governance Statement and internal reviews have identified a number of actions to be undertaken to improve the governance arrangements these include (with current actions on each issue) :

## Approach to Strategic Financial Planning

Work has been undertaken to link budgets to new strategic purposes and decisions over budget allocations and savings. This work has been done as part of the 2014/15 budget setting.

Clearer forward plans should be in place around assets and workforce to underpin the MTFP. Review work to be undertaken during 2014/15.

## Approach to Governance

Improve Managers budget management skills to enable more effective forecasting of the projected financial positions.

Managers have been asked what they need to help them develop this skill and training plans are currently being developed.

An action plan has been developed to address all the issues raised in the staff survey

Officers to ensure all recommendations identified in limited assurance internal audits are implemented.

## Approach to Financial Control

Ensure that in year reporting includes review of saving plans – to be in place for 2014/15 budget monitoring.

Risk Management to be embedded into the day to day procedures and corporate risks should be routinely reported.

Councillor Margaret Sherrey Leader of the Council XX September 2014 Kevin Dicks Chief Executive XX September 201

## <u>Worcestershire Internal Audit Shared Services Manager's Opinion on the Effectiveness of the</u> <u>System of Internal Control at Bromsgrove District Council (the Council) for the Year Ended</u> <u>31<sup>st</sup> March 2014</u>

## 1. <u>Audit Opinion</u>

1.1 The internal audit of Bromsgrove District Council's systems and operations during 2013/14 was conducted in accordance with the Internal Audit Annual plan which was approved by the Audit Board on 14<sup>th</sup> March 2013.

1.2 The Internal Audit function was set up as a shared service in 2010/11 and hosted by Worcester City, for 5 district councils. The shared service operates in accordance with the Institute of Internal Auditors Public Sector Internal Audit Standards 2013.

1.3 The Internal Audit Plan for 2013/2014 was risk based (assessing audit and assurance factors, materiality risk, impact of failure, system risk, resource risk fraud risk, and external risk) using a predefined scoring system. It included:

- a number of core systems which were designed to suitably assist the external auditor to reach their 'opinion' other corporate systems for example governance and

- a number of operational systems, for example environmental enforcement, depot and stores and Land Charges were looked at to maintain and improve its control systems and risk management processes or reinforce its oversight of such systems.

1.4 The 2013/14 internal audit plan was delivered in full providing sufficient coverage for the s151 and Internal Audit Service Manager to form an overall opinion.

1.5 In relation to the twenty one reviews that have been undertaken, fourteen audits have been finalised and seven are nearing completion at clearance meeting or draft report stage. Risk management was re-launched during 2012/13 with a Corporate Risk Register being formulated and training being provided. However, further development and embedding is required to move towards a trustworthy system which can be relied upon. An audit in this area returned an assurance level of 'limited assurance'. Further work is required to embed this throughout the organisation with the outcomes being monitored by the Risk Management Group. Other areas which also returned an assurance level of 'limited' included Corporate Governance ~ Fraud and, NDR.

A key area which returned a 'no' assurance level was ICT. All areas where assurance was 'limited' or below will be addressed by management and have a defined action plan in place in order to address the weaknesses and issues identified. Where audits are to be finalised a comprehensive management action plan will be required and agreed by the s151 Officer.

1.6 As part of the process of assessing the Council's control environment, senior officers within the Council are required to complete an annual "Internal Control Assurance Statement" to confirm that the controls in the areas for which they are responsible are operating effectively. Officers were required to acknowledge their responsibilities for establishing and maintaining adequate and effective systems of internal control in the services for which they are responsible and confirming that those controls were operating effectively except where reported otherwise. For the majority of areas no areas of significant risk have been identified. Any concerns raised by managers will be assessed and addressed by the Authorities Corporate Management Team.

1.7 The majority of the completed audits have been allocated an audit assurance of either 'moderate' or above meaning that there is generally a sound system of internal control in place, no significant control issues have been encountered and no material losses have been identified during a time of continuing significant transformation and change.

1.8 WIASS can conclude that no system of control can provide absolute assurance against material misstatement or loss, nor can Internal Audit give that assurance. This statement is intended to provide reasonable assurance based on the audits performed in accordance with the approved plan and the scoping therein. Based on the audits performed in accordance with the approved plan, the Worcestershire Internal Audit Shared Service Manager has concluded that the internal control arrangements during 2013/14 managed the principal risks identified in the audit plan and can be reasonably relied upon to ensure that the Council's corporate objectives have been met.

Andy Bromage Worcestershire Internal Audit Shared Services Manager

Jun-14

## Message from the Leader of Bromsgrove District Council

Welcome to the Council's Financial Accounts for the year 2013/14. We hope that you find these accounts interesting and informative. While we can't escape the financial pressures which Local Government is facing we will continue to look for innovative ways of securing the valuable services we provide to our community.

It was six years ago when we were one of the first Councils to share a Chief Executive with another Council. Since then we have continued to share services with Redditch Borough Council, a partnership which has seen significant savings already and will see further savings year on year.

Over the last 3 years we have embarked on a new way of looking at our service delivery by transforming services to those that are driven by customer demand. We have developed Strategic Purposes that will focus our delivery on customer needs and are working closely with our stakeholders to ensure we address all issues facing our community. Transformation puts our customers at the heart of everything we do.

By working together and changing the way we do things, we can improve our services and save money and we are receiving great compliments along the way !

For 2013/14, despite the continued budget pressures the Council achieved an underspend against its revenue budgets. These funds will be set aside to support future initiatives across the District.

We have to move with the times if we want to survive at a local level – standing still is not an option.

**Cllr Margaret Sherrey, Leader of the Council** 

## Explanatory Foreword

### 1 Role and content of the Explanatory Foreword

This foreword provides background information and a concise summary of the Council's financial position for the year ended 31st March 2014. It also provides an overview of the format of the remainder of the Financial Statements.

The financial statements are produced in accordance with the requirements of the "Code of Practice on Local Authority Accounting in the United Kingdom 2013/14" (The Code).

## 2 Structure of the Accounts

The Council's Accounts for the year are set out on the following pages. The major accounts are classified as Single Entity and Supplementary Single Entity Financial Statements. Group Statements follow the format of the Core Single Entity Statements. Minor roundings throughout the accounts are accepted on the basis they do not materially impact the user's understanding.

The Core **Single Entity** Statements comprise the following:

Movement in Reserves Statement	Comprehensive Income & Expenditure Statement
An overall decrease of £0.81 million in District Council useable reserves	An accounting deficit of £1.459 million for 2013/14 has been reported; the outturn (taxation) position is £0.647 million surplus.
This statement shows the movement in year in the different reserves held by the Council, analysed into useable reserves (those can can be used to fund expenditure or reduce local taxation) and other reserves. Revenue reserves have increased by $\pounds1.229$ million whilst capital reserves have decreased by $\pounds1.310$ million	This statement shows the accounting cost of providing services in the year rather than the amount to be funded from taxation in accordance with regulations The main elements in the move from accounting to taxation basis are capital depreciation and impairment charges plus pension charges. The taxation position is shown in the movement in reserves statement
Cash Flow Statement	Balance Sheet
A net cash outflow of £1.889 million in 2013/14 in cash or cash equivalents	An increase of £2.327 million in District Council net assets as at 31 March 2014
This statement summarises the cash that has been paid to us and which we have paid to other organisations.	The balance sheet shows the value as at the balance sheet date of the assets and liabilities recognised by the District Council. At 31 March 2014 the Council's net worth was £13.580 million (single entity).

## 3 Capital and Revenue Expenditure

In essence the Comprehensive Income and Expenditure Statement (CIES) relates to income received in the year and spending on items used in the year. Capital expenditure broadly relates to items we have bought which will be used for more than one year. An amount is charged to the CIES each year to reflect the cost equivalent to the

## 4 Revenue Expenditure

At its meeting on 20 February 2013 Bromsgrove District Council set a net revenue budget of £11.422m (including planned transfers to earmarked reserves). Band D equivalent Council Tax was set at £196.51, an increase of 1.9% on the previous year.

The General Fund Revenue Balance increased by £0.647 compared to a budgeted use of balances of £0.137 m. This has enabled the Council to increase general fund balances to £3.741m. Additionally the Council has set aside resources to fund future expected payments in a number of areas including costs associated with the implementation of shared services and transformation. Details of individual earmarked reserves can be found in the notes to these financial statements

### Service successes and achievements

Bromsgrove Continues to regenerate its Town Centre and has achieved the following:

- · New Police/Fire offices now open.
- Work on refurbishment of former Parkside school and addition of new Library underway and due for completion Spring 2015.
- New paving and resurfaced roadway in Worcester Road.
- Planning approval for new Sainsbury superstore in Birmingham Road.
- Work on refurbishment of the High Street underway with completion due August 2014.
- Preferred developer chosen for former Market hall site and planning application for major retail store; cinema and restaurants expected by end of 2014.
- Expressions of interest being sought for development site in Stourbridge Road (currently a Council owned car park)
- Former Fire Station and County Council offices to be marketed for retail purposes.
- Plans for a new leisure Centre currently being discussed by members.
- · Refurbishment of area outside Asda store completed.
- Approval given for investment into new market stalls for when the market returns to the High Street.
- Townscape Lottery Initiative funding for improving High Street premises.
  - Website www.betterbromsgrove.com in operation to promote regeneration programme.
- · Awaiting signed contracts for proposed care Village in Recreation Road.

## There have also been some improvements to our leisure facilities across the District, which include:

Plans to refurbish Tennis Courts at Sanders Park has been approved and work will be completed early 2014/15.

3 Play areas have benefited from being refurbished at Braces Lane, Aston Fields and St Chads Park

An Outdoor Gym is planned for Clent and will be completed in 2014/15

## Savings and efficiencies

Since delivering significant savings to the District as a result of our shared services with Redditch Borough and other Councils, Bromsgrove has started an innovative programme of transformation using the systems thinking methodology. Systems are mapped out to identify any areas of waste and duplication of work within the process. The aim is to reduce the waste and to ensure that processes provide an easy and improved service to the customer whilst realising savings. As shared services have become more embedded across the Council focus has moved to the delivery of the transformation programme. The programme is enabling the Council to radically change the way it delivers services to the customer as well as making savings. In the last year transformational work has started in some of the core services including Revenues, Benefits, Planning, Environment and Leisure. The Council is also looking at some of the more internal services including IT, HR and Print, to ensure waste is driven from the organisation and to improve customer service. One of the ways of doing this is by working across a particular area or "place" to deliver services. By delivering similar services in one area at the same time we can improve the environment more quickly and save money. We are also working with our partners in Health, Housing and County Council to support a more cross cutting approach to services provided.

## Budget vs actual expenditure

The following table sets out the Council's actual net expenditure by department in 2013/14 compared to budget.

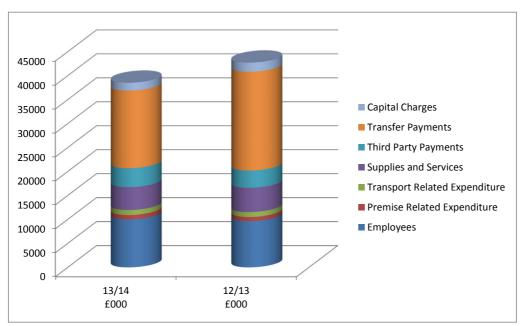
Department	Budget	Actual Net Expenditure	Variance
	£000	£000	£000
Finance & Resources / Customer Access	742	703	-39
Community Services	1,921	1,857	-64
Environmental Services	3,750	3,863	113
Planning / Leisure / Regulatory Client	3,845	3,605	-240
Corporate / Legal / Bus Trans	3,114	2,767	-347
Departmental Outturn	13,372	12,795	-577
Non Service Related	70	0	-70
Exclude Capital Charges not charged to taxpayer	-2,205	-2,205	0
Council Net Total	11,237	10,590	-647

Contributory factors to the overall under spend include:

- a) A reduction in general expenditure due to an 'essential spend' only policy
- b) Staff Vacancies throughout the Council
- c) a reduction in the cost of contracts following renegotiation.
- d) Reduced Staff Training programme
- e) overspends relate to a reduction in car park income
- f) Major repairs required on Refuse Vehicles

The Income and Expenditure Account details the gross costs of service provision amounting to  $\pm 38.515m$  (2012/13  $\pm 42.517m$ )



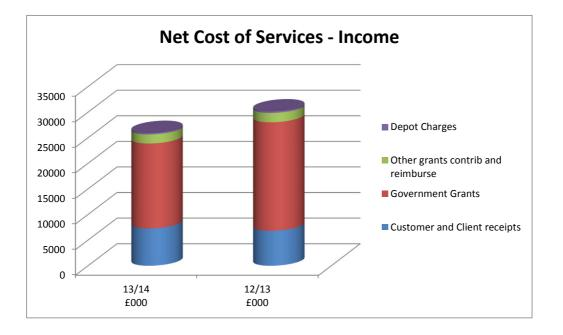


Employee expenses comprise payments to and on behalf of the Council's employees and include salaries, employers' National Insurance and Superannuation contributions, training, professional subscriptions and recruitment.

Transfer payments are payments made to others for which no goods or services are received and are principally in respect of Housing benefits and Council tax benefits (Council tax benefits 2012/13 only; for 2013/14 onwards eligible claimants now receive a discount at source against their council tax bill).

Capital charges comprise depreciation, amortisation and impairment charges, where applicable. These charges represent the cost of using assets in the provision of services. These costs do not get charged to the Council Tax payer as they are reversed out of the General Fund via the Movement in Reserves Statement.

The gross income of £25.916m (2012/13 £30.135m)shown in the Income and Expenditure Account has been analysed as follows:



The figure for government grants income includes  $\pounds 16.073 \text{ m}$  ( $\pounds 20.358 \text{ m} 2012/13$ ) towards the cost of housing and Council Tax benefits (Council tax benefits 2012/13 only) and their administration.

Income from fees and charges include car parking fees, building control fees, planning fees, land charge fees, licensing fees and charges for the use of sports centres.

Internal recharges represent the credit to net cost of services for support service costs charged to capital and trading activities, combined with depot charges to other areas for additional services provided.

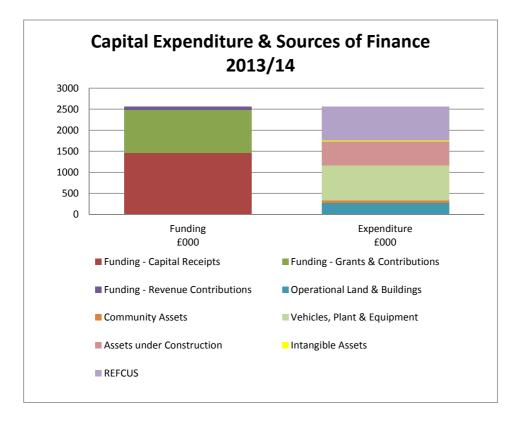
## A reconciliation between the above tables and the Comprehensive Income and Expenditure Statement is provided at Note 30 to the accounts.

## Capital

Capital expenditure amounted to £2.559m against a planned budget of £5.1million. The main areas of expenditure were in, Environmental Services replacement of fleet vehicles and plant (833k), Community Services with Grants to RSL's (£100k); and Disabled Facilities Grants & Discretionary Home Repairs (£537k); Leisure and Culture recreation areas (434k); IT hardware and software (69k); Town centre improvements (185k), Regulatory services share of new systems (6k), Parkside School (£280K)

The Capital expenditure was funded from Capital Receipts (£1.461) Governments Grants and other Contributions (including S106 Contributions) (£1.020) and direct Revenue Contributions (£77K).

A number of capital schemes will continue in 2014/15 which includes works on the Town Centre during along with the work on Parkside School which will become the new Council Offices early 2015. There has also been a large slippage in the Vehicle Replacement programme due to a full assessment of the requirements of the fleet for Bromsgrove moving forward.



## **Group Accounts**

In accordance with the 2013 Code the Council has considered its relationship with a number of bodies in order to determine whether or not group accounts are required. It has been identified that during the financial year the District Council had a significant influence over the operating and financial policies of Bromsgrove Arts Development Trust in being able to appoint a majority of the Board Members. It has been concluded that a group relationships exists with this Trust and therefore the Council has prepared Group Accounts.

Bromsgrove Arts Development Trust is a registered charity; the District Council has the right to appoint 6 of the 8 delegates on the Trust's Board. The principal activity of the Trust is to ensure the continued, secure provision of the building known as the Artrix, which is used for the provision of Arts and Cultural Services for the residents of the District. As this Trust's sole activity is to ensure the continued provision of the Artrix Building rather than the provision of Arts and Cultural Services to the District, the Trust incurs neither expenditure nor receives income and is therefore not required by the Charities Commission to produce independent financial statements. The accounts and accounting policies are based on the property valuation supplied by an independent valuation service and the Council's own policies and procedures.

#### **Corporate Governance**

The Council's governance arrangements are detailed within the Annual Governance Statement which accompanies the Financial Statements.

#### Retirement Benefits (IAS 19)

The Council's share of the assets and liabilities of the Pension Fund is a net liability and has been calculated in accordance with IAS19. The net liability has decreased by £2.601m to £26.811m (£27.267m including joint committee). A further explanation can be found in note 45 to the Core Financial Statements.

The net pension liability is a position taken at just one point in time. Market prices can move up as well as down in the short term and it is therefore not possible to quantify what long term effect the movement in market process will have on the Pension Fund.

## Shared Services

The Council has continued to work with Redditch Borough Council to develop shared services, this has created savings as well as resilience. From the 1st April 2012 a number of shared services began, this included Financial Services, Legal and Democratic Services, Environmental Services Management, Housing Strategy and Customer Services. Revenue Services joined these during February 2013. In addition to this Bromsgrove continues to work with other authorities in Worcestershire.

## **Planned Future Developments**

As previously mentioned the Council will continue to look to improve services via Transformation with a new plan being introduced and due to be completed during 2014/15. This will improve services for local people as well as look to reducing costs. During 2013/14 a clear statement of the Council's purposes was set out, after listening to our customers. Working to these purposes will help us understand the needs of the district and how with our partners we can improve the lives of our residents and the prospects for Bromsgrove as a whole.

The developments in the Town Centre are one of the key future plans for the Council with actions already in place to make significant improvements within the Town.

### **Economic Outlook**

The Council has managed savings over the last few years in recognition of the economic climate . Officers have ensured that areas of non essential expenditure are limited and procurement advice and support has been fundamental to achieving savings through renegotiation of contracts. Where possible vacancies have been held open unless there is an urgent need for the post.

As the host authority for Worcestershire Regulatory Shared Service the Council has shown that services can be delivered across the County whilst realising significant savings.

Although the Council needs to look at making savings over future years it is in the fortunate positon of having balances in excess of £3 million. Well above the minimum prudent level of balances, these can be used to support future spend and any budget shorfalls.

A number of specific savings were included in the 2014/15 budget reports and are therefore already assumed in the Council's future Medium Term Financial Plan.

Full details of the Council's Medium Term Financial Plan are available on the Council's website.

#### Accounts and Audit Regulations

The Accounts and Audit Regulations 2011 provide details on the approval and publication of the statement, detailing the requirement on authorities to ensure that the Statement of Accounts are appropriately signed. This covers the responsibilities of the responsible financial officer (who signs the Statement of Responsibilities) and a further requirement for the statement to be signed and dated by the person presiding at the committee or meeting at which the statement was approved.

#### **Borrowing and Funds Available**

The Council had a nil capital financing requirement at 31 March 2014.

#### Events after the Reporting Date

There are no material adjusting events that have been considered after the Balance Sheet date.

## **Further Information**

Further information on the accounts is available from the Executive Director Finance and Corporate Resources, The Council House, Burcot Lane, Bromsgrove, Worcestershire, B60 1AA. In addition, interested members of the public have a statutory right to inspect the accounts before the audit is complete. The availability of the accounts for inspection is advertised in the local press.

This document can also be made available in other languages and alternative formats on request from the Customer Service Centre on 01527 881288 or email worcestershirehub@bromsgrove.gov.uk.

### For a large print version of this document telephone 01527 881288

#### STATEMENT OF ACCOUNTING POLICIES

This section provides a summary of the significant accounting policies and estimation techniques used in the preparation of Bromsgrove District Council's accounts.

#### 1. General Principles

The Statement of Accounts summarises the Council's transactions for the 2013/14 financial year and its position at the yearend of 31 March 2014. The Council is required to prepare an annual Statement of Accounts by the Accounts and Audit Regulations 2011 which require the accounts to be prepared in accordance with proper accounting practices. These practices primarily comprise the Code of Practice on Local Authority Accounting in the United Kingdom 2013/14 and the Service Reporting Code of Practice 2013/14, supported by International Financial Reporting Standards (IFRS) and statutory guidance issued under section 12 of the 2003 Act.

The accounting convention adopted in the Statement of Accounts is principally historical cost, modified by the revaluation of certain categories of non-current assets and financial instruments.

#### 2. Accruals of Income and Expenditure

Activity is accounted for in the year that it takes place, not simply when cash payments are made or received. In particular:

Fees for the provision of goods and services due from customers are accounted for as income at the date the Council provides the relevant goods or services.

Supplies are recorded as expenditure when they are consumed – where there is a gap between the date supplies are received and their consumption, they are carried as inventories on the Balance Sheet.

Expenses in relation to services received (including services provided on employees) are recorded as expenditure when the services are received rather than when payments are made.

Interest receivable on investments and payable on borrowings is accounted for respectively as income and expenditure on the basis of the effective interest rate for the relevant financial instrument rather than the cash flows fixed or determined by the contract.

Where revenue and expenditure have been recognised but cash has not been received or paid, a debtor or creditor for the relevant amount is recorded in the Balance Sheet. Where debts may not be settled, the balance of debtors is written down and a charge made to revenue for the income that might not be collected.

Accruals will be made for items of income and expenditure in excess of £500, lower amounts will only be actioned at the request of the relevant budget holder.

#### 3. Cash and Cash Equivalents

Cash is represented by cash in hand and deposits with financial institutions repayable without penalty on notice of not more than 24 hours.

Cash equivalents are investments that are short-term highly liquid investments held at the Balance Sheet date that are readily convertible to known amounts of cash on the Balance Sheet date and which are subject to an insignificant risk of changes in value.

In the Cash Flow Statement, cash and cash equivalents are shown net of bank overdrafts that are repayable on demand and form an integral part of the Council's cash management.

#### STATEMENT OF ACCOUNTING POLICIES

## 4. Exceptional Items

Exceptional items are ones that are material in terms of the Council's overall expenditure and are not expected to recur frequently or regularly. Exceptional items are included in the cost of the service to which they relate (or on the face of the Income and Expenditure Account if that degree of prominence is necessary in order to give a fair presentation of the accounts). A full explanation of each exceptional item is given in the Notes to the Core Financial Statements.

#### 5. Prior Period Adjustments, Changes in Accounting Policies and Estimates and Errors

Prior period adjustments may arise as a result of change in accounting policies or to correct a material error. Changes in accounting estimates are accounted for prospectively, ie in current and future years affected by the change. Changes in accounting estimates do not give rise to a prior period adjustment.

Changes in accounting policies are only made when required by proper accounting practices or if the change provides more reliable or relevant information about the Council's financial position or performance. Changes are applied retrospectively (unless stated otherwise) by adjusting opening balances with an additional balance sheet presented at the beginning of the earliest comparative period.

Material errors discovered in prior period figures are corrected retrospectively by amending opening balances and comparative amounts for the prior period.

#### 6. Charges to Revenue for Non-Current Assets

Services, support services and trading accounts are debited with the following amounts to record the cost of holding fixed assets during the year:

Depreciation attributable to the assets used by the relevant service

Revaluation and impairment losses on assets used by the service where there are no accumulated gains in the Revaluation Reserve against which losses can be written off

Amortisation of intangible fixed assets attributable to the service.

The Council is not required to raise council tax to fund depreciation, revaluation and impairment losses or amortisations. Depreciation, revaluation and impairment losses and amortisations are therefore replaced by the contribution in the General Fund Balance, by way of an adjusting transaction with the Capital Adjustment Account in the Movement in Reserves Statement for the difference between the two.

#### 7. Employee Benefits

#### **Benefits Payable During Employment**

Short-term employee benefits are those due to be settled within 12 months of the year-end. They include such benefits as wages and salaries, paid annual leave and paid sick leave for current employees and are recognised as an expense for services in the year. An accrual is made for the cost of holiday entitlement, flexitime and time off in lieu not taken by employees before the year-end. The accrual is charged to Surplus or Deficit on the Provision of Services, but then reversed out through the Movement in Reserves Statement so that holiday entitlements are charged to revenue in the financial year in which the absence occurs. These are measured at the undiscounted amount that the Council expects to pay as a result of the unused entitlement.

#### **Termination Benefits**

Termination benefits are amounts payable as a result of a decision by the Council to terminate an officer's employment before the normal retirement date or an officer's decision to accept voluntary redundancy. They are charged on an accruals basis to the Non Distributed Costs line in the Comprehensive Income and Expenditure Statement when the Council is demonstrably committed to the termination or making an offer to encourage voluntary redundancy.

Where termination benefits involve the enhancement of pensions, statutory provisions require the General Fund balance to be charged with the amount payable by the Council to the pension fund or pensioner in the year, not the amount calculated according to the relevant accounting standards.

#### STATEMENT OF ACCOUNTING POLICIES

In the Movement in Reserves Statement, appropriations are required to and from the Pensions Reserve to remove the notional debits and credits for pension enhancement termination benefits and replace them with debits for the cash paid to the pension fund and pensioners and any such amounts payable but unpaid at the year-end.

#### Post Employment Benefits

Employees of the Council are members of the Local Government Pensions Scheme, administered by Worcestershire County Council.

The Scheme provides defined benefits to members (retirement lump sum and pensions), earned as employees working for the Council.

The Local Government Scheme is accounted for as a defined benefits scheme:-

The liabilities of the Worcestershire County Council pension fund attributable to the Council are included in the Balance Sheet on an actuarial basis using projected unit method, i.e. an assessment of the future payments that will be made in relation to retirement benefits earned to date by employees, based on assumptions about mortality rates, employee turnover rates, etc. and projections of projected earnings for current employees.

The assets of Worcestershire County Council pension fund attributable to the Council are included in the Balance Sheet at their fair value.

The change in the net pensions liabilities is analysed in seven components:-

i) Current service cost – the increase in liabilities as a result of years of service earned this year – allocated in the Comprehensive Income and Expenditure Statement to the services for which the employees worked.

ii) Past service cost – the increase in liabilities arising from current year decisions whose effect relates to years of service earned in earlier years – debited to the Surplus or Deficit on the Provision of Services in the Comprehensive Income and Expenditure Statement as part of Non Distributed Costs.

iii) Interest cost – the expected increase in the present value of liabilities during the year as they move one year closer to being paid – debited to the Financing and Investment Income and Expenditure line in the Comprehensive Income and Expenditure Statement.

iv) Expected return on assets – the annual investment return on the fund assets attributable to the Council, based on an average of the expected long-term return – credited to the Financing and Investment Income and Expenditure line in the Comprehensive Income and Expenditure Statement.

v) Gains/losses on settlements and curtailments – the result of actions to relieve the Council of liabilities or events that reduce the expected future service or accrual of benefits or employees – debited or credited to the Surplus or Deficit on the Provision of Services in the Comprehensive Income and Expenditure Statement as part of Non Distributed Costs.

vi) Actuarial gains and losses - changes in the net pensions liability that arise because events have not coincided with assumptions made at the last actuarial valuation or because the actuaries have updated their assumptions – debited to the Pensions Reserve.

vii) Contributions paid to the Worcestershire County Council pension fund – cash paid as employer's contributions to the pension fund in settlement of liabilities; not accounted for as an expense.

In relation to retirement benefits, statutory provisions require the General Fund balance to be charged with the amount payable by the Council to the pension fund in the year, not the amount calculated according to the relevant accounting standards. In the Statement of Movement on the General Fund Balance, this means there are appropriations to and from the Pension reserve to remove the notional debits and credits for retirement benefits and replace them with debits for cash paid to the pension fund and any amounts payable to the fund but unpaid at the year end.

#### STATEMENT OF ACCOUNTING POLICIES

An independent actuary, based on triennial valuations, determines the employers' contributions.

There is no impact on the revenue account of the authority as a result of the application of IAS19 requirements as the effects are statutorily removed in the Statement of Movement in the General Fund Balance when calculating amounts chargeable to Council Tax payers. The resulting pension costs charged to the Council's accounts in respect of its employees are equal to the contributions paid to the funded pension scheme for these employees. Further costs arise in respect of certain pensions paid to retired employees on an unfunded basis.

Further information can be found in Worcestershire County Council's Superannuation Fund Annual Report, available on request from:

Mr P Birch CPFA **Director of Resources** Worcestershire County Council County Hall, Spetchley Road, Worcester WR5 2NP

### 8. Events After the Reporting Period

Events after the Balance Sheet date are those events, both favourable and unfavourable, that occur between the end of the reporting period and the date when the Statement of Accounts is authorized for issue. Two types of events can be identified:

- Those that provide evidence of conditions that existed at the end of the reporting period the statement of Accounts is adjusted to reflect such events.
- Those that are indicative of conditions that arose after the reporting period the Statement of Accounts is not adjusted to reflect such events, but where a category of events would have a material effect, disclosure is made in the notes of the nature of the events and their estimated financial effect.

Events taking place after the date of authorisation for issue are not reflected in the Statement of Accounts.

#### 9. Financial Instruments Review

A financial instrument is any contract that gives rise to a financial asset of one entity and a financial liability or equity instrument of another entity.

#### Recognition

Financial assets and liabilities are recognised in the Balance Sheet when the council becomes a party to the contractual provisions of the instrument.

#### **De-recognition**

All financial assets are de-recognised when the rights to receive cashflows from the assets have expired or the trust has transferred substantially all of the risks and rewards of ownership.

Financial liabilities are de-recognised when the obligation is discharged, cancelled or expires.

#### **Classification and measurement**

For the purpose of subsequent measurement, financial assets and liabilities other than those designated and effective as hedging instruments are classified into the following categories upon initial recognition: loans and receivables: financial assets at fair value through income and expenditure; held to maturity investments; and available-for-sale financial assets. Other financial liabilities

#### Loans and receivables

Loans and receivables are non-derivative financial assets with fixed or determinable payments which are not quoted in an active market. They are included in current assets.

#### STATEMENT OF ACCOUNTING POLICIES

The Council's loans and receivables comprise: Fixed deposits, principally comprising funds held with banks and other financial institutions, cash and cash equivalents, trade receivables, accrued income, 'other debtors', borrowings and trade payables.

Loans and receivables are recognised initially at fair value, net of transaction costs, and are measured subsequently at amortised cost, using the effective interest method, less provision for impairment.

#### Financial assets at fair value through profit or loss

Financial assets and financial liabilities at 'fair value through income and expenditure' are financial assets or financial liabilities held for trading. A financial asset or financial liability is classified in this category if acquired principally for the purpose of selling in the short term.

Derivatives are also categorised as held for trading unless they are designated as hedges.

Derivatives which are embedded in other contracts but which are not 'closely-related' to those contracts are separated out from those contracts and measured in this category. Assets and liabilities in this category are classified as current assets and current liabilities.

The Council's financial assets and liabilites at fair value through income and expenditure comprise: Investments managed as a single portfolio by an appointed fund manager

These financial assets and financial liabilities are recognised initially at fair value, with transaction costs expensed in the income and expenditure account. Subsequent movements in the fair value are recognised as gains or losses in the comprehensive income and expenditure statement.

#### Held-to-maturity investments

Held-to-maturity investments are non-derivative financial assets with fixed or determinable payments and fixed maturity other than loans and receivables. Investments are classified as held-to-maturity if the Group has the intention and ability to hold them until maturity. The Council currently no assets designated into this category.

#### Available-for-sale financial assets

Available-for-sale financial assets are non-derivative financial assets that are either designated to this category or do not qualify for inclusion in any of the other categories of financial assets. The Council currently no assets designated into this category.

#### Other financial liabilities

All other financial liabilities are recognised initially at fair value, net of transaction costs incurred, and measured subsequently at amortised cost using the effective interest method.

The Council's other financial liabilities comprise: borrowings and trade payables are classified as amortised cost. The comprehensive income and expenditure statement is charged with interest receivable/payable, impairment losses and any gain or loss on disposal/maturity.

## 10. Grants and Contributions

Grants and contributions are recognised when there is reasonable assurance that the council will comply with the conditions attached to them and the grants or contributions will be received. Grants and contributions are accounted for on an accruals basis and are recognised immediately in the Comprehensive Income and Expenditure Statement as income, except to the extent that the grant or contribution has a condition that the council has not satisfied.

#### Revenue Grants and contributions are accounted for as follows:-

Revenue grants received with no conditions outstanding are credited to the Comprehensive Income and Expenditure account. If the grant or contribution is earmarked by the Council and that expenditure has not been incurred then that grant or contribution is transferred to the relevant Earmarked Reserves, reflecting its status as a revenue resource available to finance expenditure.

#### STATEMENT OF ACCOUNTING POLICIES

Revenue grants and contributions received where conditions remain outstanding are recognised as part of the Revenue Grants Receipts in Advance on the balance sheet. Once the condition is met, the grant or contribution will be treated as a revenue grant received with no conditions as above.

#### Capital grants and contributions are accounted for as follows:-

Capital grants and contributions received where expenditure has been incurred, where there are no conditions outstanding, are accounted for on an accruals basis and recognised immediately in the Comprehensive Income and Expenditure Statement.

Capital grants and contributions received where expenditure has not yet been incurred, where there are no conditions outstanding, are accounted for on an accruals basis and recognised immediately in the Comprehensive Income and Expenditure Statement. As the expenditure to be financed by that grant has not been incurred the grant or contribution is transferred to the Capital Receipts Reserve reflecting it's status as a capital resource available to finance expenditure.

Capital grants and contributions received where conditions remain outstanding are recognised as part of the Capital Grants Receipts in Advance on the balance sheet. Once the condition is met, the grant or contribution will be treated as a capital grant received with no conditions as above.

Where capital grants are credited to the Comprehensive Income and Expenditure Statement, they are reversed out of the General Fund Balance in the Movement in Reserves Statement. Where the grant has yet to be used to finance capital expenditure, it is posted to the Capital Grants Unapplied Reserve. Where it has been applied, it is posted to the Capital Adjustment Account. Amounts in Capital Grants Unapplied Reserve are transferred to the Capital Adjustment Account once they have been applied to fund capital expenditure.

#### 11. Heritage Assets

The Council has undertaken a full review of all service areas to identify any collections of Heritage Assets which are held in support of the primary objective of the service provision. The carrying amounts of heritage assets are reviewed where there is evidence of impairment for heritage assets, eg where an item has suffered physical deterioration or breakage or where doubts arise as to its authenticity. Any impairment is recognised and measured in accordance with the Authority's general policies on impairment Sale proceeds are accounted for in accordance with the Council's general provisions relating to the disposal of property, plant and equipment.

The Authority has conducted a review of its assets and has determined that no material items are held that meet the definition of heritage assets. The Authority owns items of civic regalia but these are de minimus and are not reflected in the authority's balance sheet.

#### 12. Intangible Assets

Intangible Assets represent expenditure that has been properly capitalised but which does not create a tangible asset for the Council. Intangible assets include acquired and internally developed software used in the services provided or administration that qualify for recognition as an intangible asset. They are accounted for using the cost model whereby capitalised costs are amortised over a straight-line basis over their estimated useful lives, as these assets are considered finite. Residual values and estimated useful lives are reviewed at each reporting date. In addition, they are subject to impairment testing as described in point 20 of these accounting policies. There is a corresponding transfer from the Capital Adjustment Account to neutralise the effect of the amortisation charges on the General Fund Balance. The useful life applied to this classification of assets is 3 - 7 years.

Acquired software licences are capitalised on the basis of the costs incurred to acquire and install the specific software.

#### STATEMENT OF ACCOUNTING POLICIES

Costs associated with maintaining computer software, ie expenditure relating to patches and other minor updates as well as their installation are expensed as incurred.

Expenditure on research (or the research stage of an internal project) is recognised as an expense in the period in which it is incurred.

Costs that are attributable to the development phase of new customised software for IT and telecommunication systems are recognised as intangible assets provided they meet the following recognition requirements:-

- . Completion of the intangible asset is technically feasible so that it will be available for use or sale;
- . the council intends to complete the intangible asset and use or sell it;
- . the council has the ability to use or sell the intangible asset;
- . the intangible asset will generate probable future economic benefits. Among other things, this requires that there is a market for the output from the intangible asset or for the intangible asset itself, or, it is to be used internally,
- . the asset will be used in generating such benefits;
- . there are adequate technical, financial and other resources to complete the development and to use or sell
- the intangible asset; and
- . the expenditure attributable to the intangible asset during its development can be measured reliably.

Development costs not meeting these criteria for capitalisation are expensed as incurred.

Directly attributable costs include employee (other than directors) costs incurred on software development along with an appropriate portion of relevant overheads. Internally generated software developments recognised as intangible assets are subject to the same subsequent measurement method as externally acquired software licences. However, until completion of the development project, the assets are subject to impairment testing only as described below in point 19.

#### 13. Inventories and Long Term Contracts

Inventories are included in the Balance Sheet at the lower of cost and net realisable value. The cost of inventories is assigned using:-

• The lower of cost and net realisable value, except where inventories are acquired through a non-exchange transaction in which case their cost is deemed to be fair value as at the date of acquisition or;

• The lower of costs and current replacement cost where they are held for distribution at no charge or for a nominal charge, or the consumption in the production process of goods top be distributed at no charge or for a nominal charge.

The council's inventories comprise items for Central Depot Stores, Vending Machine Stock, Pest Control Stock and the Postal Franking Machine.

Long term contracts are accounted for on the basis of charging the Surplus or Deficit on the Provision of Services with the value of works and services received under the contract during the financial year.

#### 14. Investment Property

Investment properties are those that are used solely to earn rentals and/or capital appreciation. The definition is not met if the property is used in the delivery of services, the production of goods or is held for sale.

Investment properties are measured initially at cost and subsequently at fair value, based on the amount at which the asset could be exchanged between knowledgeable parties at arm's length. Properties are not depreciated but are revalued annually according to market conditions at the year end. Gains and losses on revaluation are posted to the Comprehensive Income and Expenditure Statement to the Financing and Investment Income and Expenditure line. The same treatment is applied to gains and losses on disposals. Revaluation gains and losses are not permitted by statutory arrangements to have an impact on the General Fund Balance in the Movement in Reserves Statement and are posted to the Capital Adjustment Account and, for sale proceeds greater than £10,000 the Capital Receipts Reserve.

Rentals received for investment properties are credited to the Financing and Investment Income line and result in a gain for the General Fund Balance.

## STATEMENT OF ACCOUNTING POLICIES

## 15. Jointly Controlled Operations and Jointly Controlled Assets

Jointly controlled operations are activities undertaken by the Council in conjunction with other venturers that involve the use of the assets and resources of the venturers rather than the establishment of a separate entity. The Authority recognises on its Balance Sheet the assets that it controls and the liabilities that it incurs and debits and credits the Comprehensive Income and Expenditure Statement with the expenditure it incurs and the share of income it earns from the activity of the operation.

The Council is responsible for hosting Worcestershire Regulatory Services under a contractual arrangement which is defined as a Jointly Controlled Operation. Under this arrangement, each participant accounts separately for its own transactions arising within the agreement including the assets, liabilities, income expenditure and cash flows. As host to the Regulatory Shared Service, the Council accounts for the expenditure incurred for Redditch Borough Council, Wyre Forest District Council, Worcester City Council, Wychavon District Council, Malvern Hills District Council and Worcestershire County Council, its partners in the arrangement. However assets and liabilities of the pension scheme are the joint responsibility of the partnership. These have been accounted for in the full accounts of the Council as host and the notes to the Pension Scheme give details of the amounts attributable to the partners as defined in the partnership agreement.

Jointly controlled assets are items of property, plant or equipment that are jointly controlled by the Authority and other venturers, with the assets being used to obtain benefits for the venturers. The joint venture does not involve the establishment of a separate entity. The Council accounts for only is share of the jointly controlled assets, the liabilities and expenses that it incurs on its own behalf or jointly with others in respect of its interst in the joint venture and income that it earns from the venture.

#### 16. Shared Services/Joint Services Arrangements

Bromsgrove District Council provides the hosting for a number of shared service arrangements with Redditch Borough Council and Wyre Forest District Council. Bromsgrove also hosts Worcestershire Regulatory Services which is a Jointly Controlled Operation. Other Shared Services are also hosted by Worcester City Council and Wyre Forest District Council.

Each arrangement is accounted for within the records of Bromsgrove District Council with a monitoring report prepared for partner authorities on a monthly basis for consideration of the operational costs together with an annual statement of assets and liabilities extracted from the account of Bromsgrove District Council. There is a responsibility for each partner Council to account for their share of the arrangement within their statement of accounts.

When entering into shared services with Redditch Borough Council, all capital assets that are purchased are financed by each authority separately and accounted for on their own balance sheet. Any assets purchased prior to the start of the shared service are not included in the shared service; the costs associated with this remain on the accounts of the authority that purchased the asset only.

The Management team is shared across both authorities as well as other services. Cross charging occurs where a resource is used by the other authority where there is not a formal shared service in place.

Each authority pays a fair share of services which are shared, in line with the Business Case; all direct expenditure is shared on this basis, with income staying with the home authority. Where a cost is only in relation to one authority, this falls outside the Business Case and the authority that gains the benefit for this is fully charged.

Where support services are fully recharged across direct services a review of these has been undertaken. On doing this it has been established that currently no internal recharges are to be charged to/from Bromsgrove District Council with the exception of accommodation in one area. The work has shown that as Services become shared each authority is already paying its full share of internal recharges within the splits of the live shared services. Services that were not shared during this period have been looked at by each authority and Bromsgrove District Council is already paying its share of all support services.

#### STATEMENT OF ACCOUNTING POLICIES

Shared Services	Host Council	Basis of split
ICT/Business Transform ation	Brom sgrove District	Redditch 50% Bromsgrove 50%
Elections/Electoral	Brom sgrove District	Redditch 46.5% Bromsgrove 53.3%
Registration		
Building Control	Brom sgrove District	Based on existing budget split
Policy, Performance &	Brom sgrove District	Redditch 50% Bromsgrove 50%
Communications		P. S. M.
Land Charges	Brom sgrove District	Redditch 40% Bromsgrove 60%
Internal Audit	Worcester City	Redditch 63% Bromsgrove 37%
Bromsgrove Community Safety	Redditch Borough	100% Brom sgrove
North Worcestershire	Wyre Forest District	Service level agreement
Regeneration		a taraa ahaa ahaa ahaa ahaa ahaa ahaa ah
Payroll	Redditch Borough	P ayroll numbers
Climate Change	Redditch Borough	Redditch 50% Bromsgrove 50%
Directorate Support	Redditch Borough	Agreed support work
Man agement Team	Joint Redditch &	Redditch 50% Bromsgrove 50% (Housing
	Brom sgrove	100% Redditch)
Land Drainage	Wyre Forest District	Based on existing budget split
Legal & Committee Services	Brom sgrove District	Redditch 50% Bromsgrove 50%
Leisu re Services	Redditch Borough	Various dependent on facility
CCTV/Lifelin e	Redditch Borough	Redditch 60% Bromsgrove 40%
Post Room	Redditch Borough	Redditch 75% Bromsgrove 25%
Fin an cial Services	Redditch Borough	Redditch 63% Bromsgrove 37%
Human Resources	Redditch Borough	Redditch 65% Bromsgrove 35%
Revenue S ervices	Redditch Borough	Redditch 56% Bromsgrove 44%
Customer Services	Redditch Borough	Management only 50/50
Land Charges	Brom sgrove District	Bromsgrove 60% Redditch 40%
Strategic Housing	Brom sgrove District	Bromsgrove 50% Redditch 50%
Environmental Services	Bromsgrove District	Management only 50/50
Management		

#### 17. Leasing

Leases are classified as finance leases where the terms of the lease transfer substantially all the risks and rewards incidental to the ownership of the property, plant and equipment from the lessor to the lessee. All other leases are classified as operating leases.

## The council as lessee

#### Finance Leases

Property, plant and equipment held under finance leases is recognised on the Balance Sheet at the commencement of the lease at its fair value measured at the lease's inception (or the present value of the minimum lease payments, if lower). The asset recognised is matched by a liability for the obligation to pay the lessor. Initial direct costs of the Council are added to the carrying amount of the asset. Premiums paid on entry into a lease are applied to writing down the lease liability. Contingent rents are charged as expenses in the periods in which they are incurred.

Lease payments are apportioned between:

a charge for the acquisition of the interest in the property, plant or equipment - applied to write down a lease liability, and

#### STATEMENT OF ACCOUNTING POLICIES

a finance charge (debited to the Financing and Investment Income and Expenditure line in the Comprehensive Income and Expenditure Statement).

Property, plant and equipment recognised under finance leases is accounted for using the policies applied generally to such assets, subject to depreciation being charged over the lease term if this is shorter than the asset's estimated useful life (where ownership of the asset does not transfer to the authority at the end of the lease period).

#### **Operating leases**

Rentals paid under operating leases are charged to the Comprehensive Income and Expenditure Statement as a cost to the services benefiting from the use of the lease property, plant or equipment. Charges are made on a straight line basis over the life of the lease.

#### The council as lessor

#### Finance leases

Where the Council grants a finance lease over a property, plant or equipment, the relevant asset is written out of the Balance Sheet as a disposal and the carrying amount is written off to the Other Operating Expenditure line in the Comprehensive Income and Expenditure Statement.

Lease rentals receivable are apportioned between:

a charge for the acquisition of the interest in the property, plant or equipment – applied to write down the lease debtor finance income (credited to the Comprehensive Income and Expenditure Statement).

The gain credited to the Comprehensive Income and Expenditure Statement, or the write off of the value of disposals, is not to be adjusted against council tax. Amounts are therefore appropriated to the Capital Adjustment Account from the General Fund in the Movement in Reserves Statement.

## **Operating leases**

Where the Council grants an operating lease over property, plant or equipment, the asset is retained in the Balance Sheet. Rental income is credited to the Other Operating Expenditure line in the Comprehensive Income and expenditure Statement.

#### 18. Overheads and Support Services

The costs of overheads and support services are charged to those that benefit from the supply or service in accordance with the costing principles of the CIPFA *Service Reporting Code of Practice 2013/14* (SerCOP). The total absorption costing principle is used – the full cost of overheads and support services are shared between users in proportion to the benefits received, with the exception of:

Corporate and Democratic Core – costs relating to the Council's status as a multi-functional, democratic organisation.

Non Distributed Costs – the cost of discretionary benefits awarded to employees retiring early and any depreciation and impairment losses on non-operational properties.

These two cost categories are defined in SerCOP and accounted for as separate headings in the Comprehensive Income and Expenditure Statement.

#### 19. Property, Plant and Equipment

#### Recognition

Property, plant and equipment shall be recognised as an asset on the councils balance sheet if:

It is probable that the future economic benefits or service potential associated with the item will flow to the council, The cost of the item can be measured reliably, The item has a cost of at least £10,000; or

#### STATEMENT OF ACCOUNTING POLICIES

Collectively, a number of items have a cost of at least £10,000, where the assets are functionally independent, they had broadly simultaneous purchase dates, are anticipated to have simultaneous disposal dates and are under single managerial control.

Where a large asset, for example a building, includes a number of components with significantly different asset lives, e.g. plant and equipment, then these components are treated as separate assets and depreciated over their own useful economic lives.

#### Measurement

All property, plant and equipment assets are measured initially at cost, representing the costs directly attributable to acquiring or constructing the asset and bringing it to the location and condition necessary for it to be capable of operating in the manner intended by management.

Following initial recognition assets shall be valued as follows:-

Infrastructure, community assets and assets under construction shall be measured at historical cost. All other classes of assets are measured at fair value using a valuation method appropriate for the asset in accordance with IAS 16 and the 2012 SORP.

Assets are then carried in the Balance Sheet using the following measurement bases:

• Operational land and buildings, other than low cost housing and rent to mortgage properties (see below), are included at existing use value in accordance with the 2012 SORP.

• Low cost housing and rent to mortgage properties are included at market value.

• Infrastructure assets such as environmental improvements (eg footbridges, highways furniture and bus shelters) are included at depreciated historical cost.

• Vehicles, Plant and Equipment, other than park equipment and play areas (see below), are included at fair value. The council has adopted a historical cost basis as a proxy for fair value as the assets have short useful lives or low values or both.

- Specialised operational assets such as the skateboard park and equipment in play areas and parks where there is no established market value, have been valued on a depreciated replacement cost basis.
- Community assets, such as Parks and Recreation Grounds, are included at depreciated historical costs

• Investment Properties, which are assets that are not directly used in the delivery of a service and are held for investment potential with any rental income being negotiated at arms length, such as Industrial Properties, are included at market value.

• Assets under Construction are new capital works that will result in the creation of a new asset but will involve expenditure over several years are carried on the Balance Sheet at cost and classified as non-operational until they are finished and brought into operational use.

A programme of valuations, to be carried out by the County Council's Valuation Officer (under an SLA), is in place to ensure all appropriate fixed assets are revalued every 5 years. The County Council's Valuation Officer has been asked to review the impact of the current economic climate on the Council's fixed assets and has confirmed that there is no material impact on their value in the financial year.

#### Depreciation

Depreciation is charged on all assets used in the provision of services. It represents the use of capital assets by that service. It is calculated on a straight line basis by writing off the cost or revalued amount for assets, less the residual value for each asset, over the useful life of each asset.

Depreciation is provided for on all Property, Plant and Equipment assets with a determinable finite life (except for investment properties), by allocating the value of the assets in the Balance Sheet over the periods expected to benefit from their use.

Depreciation is charged on the asset values at the beginning of the financial year. All assets have now been revalued within the last four years. No depreciation is charged on assets in the year of acquisition or enhancement. No charge is made for non operational assets.

The useful life of assets is based on individual assets but generally is based on:

#### STATEMENT OF ACCOUNTING POLICIES

	Estimated useful life	
	(years)	
Other Land and Buildings	5-50	
Vehicles, Plant and Equipment	2-15	
Infrastructure	5-20	

#### Disposals

When an asset is disposed of or decommissioned, the value of the asset in the Balance Sheet is written off to the Comprehensive Income and Expenditure Statement as part of the gain or loss on disposal. Receipts from disposals are credited to the same line in the Comprehensive Income and Expenditure Statement as part of the gain or loss on disposal. Any revaluation gains in the Revaluation Reserve are transferred to the Capital Adjustment Account.

Amounts received in excess of £10,000 are categorised as capital receipts. A proportion of receipts relating to housing disposals (75% for dwellings, 50% for land and other assets, net of statutory deductions and allowances) is payable to the Government. The balance of receipts is credited to the Capital Receipts Reserve, and can then only be used for new investment or set aside to reduce the Council's underlying need to borrow (the capital financing requirement). Receipts are appropriated to the Reserve from the General Fund Balance in the Movement in Reserves Statement.

As the cost of fixed assets is fully provided for under separate arrangements for capital financing, the written-off value of disposals is not a charge against Council Tax; amounts are appropriated to the Reserve from the General Fund Balance in the Movement in Reserves Statement for the written off value of disposals.

#### Componentisation

Where an item of PPE has major components whose cost is significant in relation to the total cost of the item, the components are depreciated separately. The Council has established a threshold of £1 million for determining whether an asset needs to be componentised and a component value of more than 20% of the total asset value to determine if part of an asset is considered as a component.

#### **Residual values**

Where assets are held past their estimated useful life their residual values are usually immaterial or below the £10,000 de minimus level for inclusion on the balance sheet. Where an asset has reached the end of its estimated life and is still used, its value is reviewed to confirm that its value is immaterial. This is done annually at the end of the accounting year.

#### De minimus capital expenditure

Purchases of assets or enhancement work with a value of £10,000 or lower are not recorded in the asset register. De minimus assets financed from capital resources are written off to the service in the year that expenditure is incurred. Credits are made from the Capital Adjustment Account to ensure the written down assets do not have an impact on Council Tax.

#### 20. Impairment testing of intangible assets and property, plant and equipment

At each reporting period end, the Authority checks whether there is any indication that any of its tangible or intangible noncurrent assets have suffered an impairment loss. If there is indication of an impairment loss, the recoverable amount of the asset is estimated to determine whether there has been a loss and, if so, its amount.

If there has been an impairment loss, the asset is written down to its recoverable amount, with the loss charged to the revaluation reserve to the extent that there is a balance on the reserve for the asset and, thereafter, to expenditure. Where an impairment loss subsequently reverses, the carrying amount of the asset is increased to the revised estimate of the recoverable amount but capped at the amount that would have been determined had there been no initial impairment loss. The reversal of the impairment loss is credited to expenditure to the extent of the decrease previously charged there and thereafter to the revaluation reserve.

#### STATEMENT OF ACCOUNTING POLICIES

#### 21. Non-current assets and liabilities classified as held for sale and discontinued operations

Assets intended for disposal are reclassified as 'held for sale' once all of the following criteria are met:

The asset (or disposal group) is available for immediate sale in its present condition subject only to terms which are usual and customary for such sales, and

The sale is highly probable and sale should be expected to be completed with 12 months of the date of classification as 'held for sale', and

The asset (or disposal group) must be actively marketed for a sale price that is reasonable in relation to its fair value.

When these conditions have been met, the asset or disposal group is classified as 'held for sale' and presented separately in the statement of financial position.

Liabilities are classified as 'held for sale' and presented as such in the statement of financial position if they are directly associated with a disposal group.

Assets classified as held for sale are measured at the lower of their carrying amounts immediately prior to their classification as 'held for sale' and their fair value less costs to sell. No assets classified as 'held for sale' are subject to depreciation or amortisation, subsequent to their classification as 'held for sale'.

#### 22. Provisions, Contingent Liabilities and Contingent Assets

#### Provisions

Provisions are made where an event has taken place that gives the Council a legal or constructive obligation that probably requires settlement by a transfer of economic benefits or service potential, and a reliable estimate can be made of the amount of the obligation. For instance, the Council may be involved in a court case that could eventually result in the making of a settlement or the payment of compensation.

Provisions are charged as an expense to the appropriate service line in the Comprehensive Income and Expenditure Statement in the year that the Council becomes aware of the obligation, and are measured at the best estimate at the balance sheet date of the expenditure required to settle the obligation, taking into account relevant risks and uncertainties.

When payments are eventually made, they are charged to the provision carried in the Balance Sheet. Estimated settlements are reviewed at the end of each financial year – where it becomes less than probable that a transfer of economic benefits will now be required (or a lower settlement than anticipated is made), the provision is reversed and credited back to the relevant service.

Where some or all of the payment required to settle a provision is expected to be recovered from another party (eg from an insurance claim), this is only recognised as income for the relevant service if it is virtually certain that reimbursement will be received if the Council settles the obligation.

#### **Contingent Liabilities**

A contingent liability arises where an event has taken place that gives the Council a possible obligation whose existence will only be confirmed by the occurrence or otherwise of uncertain future events not wholly within the control of the Council. Contingent liabilities also arise in the circumstances where a provision would otherwise be made but either it is not probable that an outflow of resources will be required or the amount of the obligation cannot be measured reliably.

Contingent liabilities are not recognised in the Balance Sheet but disclosed in a note to the accounts.

#### STATEMENT OF ACCOUNTING POLICIES

#### **Contingent Assets**

A contingent asset arises where an event has taken place that gives the Council a possible asset whose existence will only be confirmed by the occurrence or otherwise of uncertain future events not wholly within the control of the Council.

Contingent assets are not recognised in the Balance Sheet but disclosed in a note to the accounts where it is probable that there will be an outflow of economic benefits or service potential.

#### 23. Reserves

The Council sets aside specific amounts as reserves for future policy purposes or to cover contingencies. Reserves are created by appropriating amounts out of the General Fund Balance in the Movement in Reserves Statement. When expenditure to be financed from the reserve is incurred, it is charged to the appropriate service in that year to score against the Surplus or Deficit on the Provision of Services in the Comprehensive Income and Expenditure Statement. The reserve is then appropriated back into the General Fund Balance in the Movement in Reserves Statement so that there is no net charge against council tax for the expenditure.

Certain reserves are kept to manage the accounting processes for non-current assets, financial instruments, employee and retirement benefits and do not represent usable resources for the Council.

#### 24. Revenue Expenditure Funded from Capital under Statute

Revenue expenditure funded from capital under statute represents expenditure that may be capitalised under statutory provisions but does not result in the creation of tangible assets. Revenue expenditure funded from capital under statute incurred during the year have been written off as expenditure to the relevant service line in the Comprehensive Income and Expenditure Statement.

Where the Council has determined to meet the cost of the Revenue expenditure funded from capital under statute from existing capital resources or by borrowing, a transfer to the Capital Adjustment Account then reverses out the amounts charged to the Statement of Movement on the General Fund Balance so there is no impact on the level of council tax.

## <u>25. VAT</u>

VAT payable is included as an expense only to the extent that it is not recoverable from Her Majesty's Revenue and Customs. VAT receivable is excluded from income.

#### 26. Accounting for Council Tax

The Council Tax income included in the CIES is the accrued income for the year, and not the amount required under regulation to be transferred from the Collection Fund to the General Fund (the Collection Fund Demand). The difference is taken to the Collection Fund Adjustment Account through the MiRS.

As the collection of Council Tax for preceptors (Worcestershire County Council, the West Mercia Police and Crime Commissioner, and Hereford and Worcestershire Fire & Rescue Authority) is an agency arrangement, the cash collected belongs proportionately to Bromsgrove District Council as the billing authority and to the preceptors. This gives rises to a debtor or creditor position for the difference between cash collected from tax-payers and cash paid to preceptors under regulation.

#### 27. Accounting for the collection of National Non-Domestic Rates (NNDR)

From 1<sup>st</sup> April 2013, the treatment of NNDR changed as Government legislation localised a proportion (40%) to the Council. In accounting terms from 1<sup>st</sup> April 2013, Bromsgrove District Council collects NNDR partly as an agent of central government, Worcester County Council and of the Fire and Rescue Authority, and partly on its own account. As with council tax, the cash collected belongs proportionately to Bromsgrove District Council as the billing authority, and to central government, Worcester County Council and the Fire and Rescue Service as preceptors. This gives rise to a debtor or creditor position for the difference between cash collected from tax-payers and cash paid to preceptors under regulation.

## STATEMENT OF ACCOUNTING POLICIES

Finally, I wish to thank all Financial Services staff and their colleagues throughout the Council, who have worked on preparing these statements. I also wish to thank the Executive Directors and Heads of Service for their assistance and co-operation throughout this process.

Jayne Pickering Executive Director (Finance & Resources) XX September 2014

## Movement in Reserves Statement for the year ended 31 March 2014

	Single Entity Movement in Reserves							
	Notes	General Fund sooo <del>3</del> Balance	Earmarked GF 8000 <del>3</del> 8 Reserves	Capital Receipts Reserve	Capital Grants 0003 0 Unapplied	7 Total Usable 8 Reserves	Unusable s Reserves	Total Authority Reserves - single Entity
Balance at 1 April 2012		2,581	2,080	3,358	15	8,034	9,226	17,260
Movement in reserves during 2012/13 Surplus or (deficit) on provision of services	·	(2,120)		-	-	(2,120)		(2,120)
Other Comprehensive Income and Expenditure		-	-	-	-	-	(3,887)	(3,887)
Total Comprehensive Income and Expenditure Adjustments between		( 2,120)	-	-	-	(2,120)	(3,887)	(6,007)
accounting basis & funding basis under regulations	7	2,546	-	(322)	21	2,245	( 2,245)	-
Net Increase/Decrease before Transfers to Earmarked Reserves		426	-	(322)	21	125	(6,132)	(6,007)
Transfers to/from Earmarked Reserves	8	87	( 87)	-	-	-	-	-
Increase/(Decrease) in Year		513	(87)	(322)	21	125	(6,132)	(6,007)
Balance at 31 March 2013 carried forward	-	3,094	1,993	3,036	36	8,159	3,094	11,253

Single Entity Movement in Reserves

#### Group Movement in Reserves Note 17

	Authority's Share of Subsidiary	Total Authority Reserves - Group
£000s	£000s	£000s
17,260	4,474	21,734
(2,120)	(76)	(2,196)
(3,887)	504	(3,383)
(6,007)	428	(5,579)
-	-	-
(6,007)	428	(5,579)
-	-	-
(6,007)	428	(5,579)
11,253	4,902	16,155

## Movement in Reserves Statement for the year ended 31 March 2014

		Single Entity Movement in Reserves						
Movement in reserves during 2013/14 Surplus or (deficit) on provision								
of services		(1,460)	-	-	-	(1,460)	-	(1,460)
Other Comprehensive Expenditure and Income		-	-	-	-	-	3,786	3,786
Total Comprehensive Income and Expenditure Adjustments between		(1,460)	-	-	-	(1,460)	3,786	2,326
accounting basis & funding basis under regulations	7	2,689	-	(1,290)	(20)	1,379	(1,379)	(0)
Net Increase/Decrease before Transfers to Earmarked Reserves		1,229	-	(1,290)	(20)	(81)	2,407	2,326
Transfers to/from Earmarked Reserves	8	(582)	582	-	-	-	-	-
Increase/(Decrease) in Year		647	582	(1,290)	(20)	(81)	2,407	2,326
Balance at 31 March 2014 carried forward		3,741	2,575	1,746	16	8,078	5,501	13,579

Group Movement in Reserves Note 17

(1,460)	(89)	(1,549)
3,786	227	4,013
2,326	138	2,464
(0)	-	(0)
2,326	138	2,464
-	-	-
2,326	138	2,464
13,579	5,040	18,619

# Single Entity Comprehensive Income and Expenditure Statement for the year ended 31 March 2014

2	012/13					2013/14	
£000s	£000s	£000s		Note	£000s	£000s	£000s
Expenditure	Income	Net	Continuing operations:	ž	Expenditure	Income	Net
6,954	(5,858)	1,096	Central services to the public		2,049	(1,028)	1,021
2,618	(368)	2,250	Cultural Services		2,600	(419)	2,181
7,747	(2,677)	5,070	Environmental & Regulatory Services		8,107	(2,778)	5,329
2,756	(1,279)	1,477	Planning Services		2,814	(1,249)	1,565
918	(1,224)	(306)	Highways and transport services		749	(1,360)	(611)
18,124	(16,838)	1,286	Housing services		18,502	(17,301)	1,201
3,494	(1,889)	1,605	Corporate and democratic core		3,416	(1,778)	1,638
106	(2)	104	Non distributed costs	33	277	(2)	275
-	-	-	Exceptional Item - Exceptional Costs of downward revaluations	4		-	-
42,717	(30,135)	12,582	Cost Of Services		38,514	(25,915)	12,599
		672	Other Operating Expenditure	9			291
		1,071	Financing and Investment Income and Expenditure	10			1,100
		(12,205)	Taxation and Non-Specific Grant	11			(12,531)
		2,120	(Surplus) or Deficit on Provision of S	ervice	es		1,459
		-	(Surplus) or deficit on revaluation of pro equipment assets	perty,	plant &		(257)
		3,887	Remeasurements of the net defined per	nsion I	liability		(3,529)
		3,887	Other Comprehensive Income and Ex	pend	liture		(3,786)
		6,007	Total Comprehensive Income and Ex	pendi	iture	_	(2,327)

# Group Comprehensive Income and Expenditure Statement for the year ended 31 March 2014

2	012/13					2013/14	
£000s	£000s	£000s		Note	£000s	£000s	£000s
Expenditure	Income	Net	Continuing operations:	ž	Expenditure	Income	Net
6,954	(5,858)	1,096	Central services to the public		2,049	(1,028)	1,021
2,720	(368)	2,352	Cultural Services	17	2,718	(419)	2,299
7,747	(2,677)	5,070	Environmental & Regulatory Services		8,107	(2,778)	5,329
2,756	(1,279)	1,477	Planning Services		2,814	(1,249)	1,565
918	(1,224)	(306)	Highways and transport services		749	(1,360)	(611)
18,124	(16,838)	1,286	Housing services		18,502	(17,301)	1,201
3,494	(1,889)	1,605	Corporate and democratic core		3,416	(1,778)	1,638
106	(2)	104	Non distributed costs	33	277	(2)	275
42,819	(30,135)	12,684	Cost Of Services		38,632	(25,915)	12,717
		672	Other Operating Expenditure	9			291
		1,071	Financing and Investment Income and Expenditure	10			1,100
		(12,205)	Taxation and Non-Specific Grant Income	11			(12,531)
		2,222	(Surplus) or Deficit on Provision of S	ervice	es	_	1,577
		(26)	Share of the Surplus or deficit on the provision of services by associates	17			(29)
		(504)	Authority Share of (Surplus) or deficit on revaluation of property, plant & equipment assets	17			(484)
		3,887	Remeasurements of the net defined per	nsion	liability		(3,529)
		3,357	Other Comprehensive Income and Ex	pend	liture		(4,042)
		5,579	Total Group Comprehensive Income	and E	Expenditure	_	(2,465)

# Balance Sheet as at 31 March 2014

		Single Entity Balance Sheet			Group Balance Sheet Note 17		
	Note	31 March 2014 £000s	31 March 2013 £000s		31 March 2014 £000s	31 March 2013 £000s	
Non-current assets							
Property, plant and equipment	12	31,455	30,411		38,175	36,946	
Investment property	13	347	316		347	316	
Intangible assets	14	801	1,122		801	1,122	
Assets held for sale	15	870	941		870	941	
Total non-current assets		33,473	32,790		40,193	39,325	
Current assets							
Short term investments	42	1,000	-		1,000	-	
Inventories	18	145	201		145	201	
Short Term Debtors	19	5,102	3,698		5,102	3,698	
Cash and Cash Equivalents	20	8,669	10,559		8,669	10,559	
Total current assets	-	14,917	14,458		14,917	14,458	
Current liabilities							
Short Term Borrowing	43	(80)	(69)		(80)	(69)	
Short Term Creditors	21	(6,312)	(4,934)		(6,312)	(4,934)	
Total current liabilities		(6,392)	(5,003)		(6,392)	(5,003)	
Long term liabilities							
Provisions	22	(510)	(185)		(510)	(185)	
Other Long Term Liabilities	23	(27,268)	(29,658)		(27,268)	(29,658)	
Capital Grants Receipts in Advance	37	(639)	(1,149)		(639)	(1,149)	
Total long term liabilities	-	(28,418)	(30,992)		(28,418)	(30,992)	
Net Assets:	-	13,580	11,253	-	20,300	17,788	
Reserves							
Usable reserves	7 & 24	(8,079)	(8,158)		(8,079)	(8,158)	
Unusable Reserves	25	(5,501)	(3,095)		(12,221)	(9,630)	
Total Reserves:	-	(13,580)	(11,253)	-	(20,300)	(17,788)	

# Single Entity Statement Of Cash Flows For The Year Ended 31 March 2014

	Note	2013/14 £000s	2012/13 £000s
Net (surplus) or deficit on the provision of services		1,459	1,597
Adjustments to net surplus or deficit on the provision of services for non-cash movements		(2,828)	(4,143)
Adjustments for items included in the net surplus or deficit on the provision of services that are investing and financing activities		1,198	723
Net cash outflow from operating activities	27	(171)	(1,823)
Investing activities	28	2,073	(2,874)
Financing activities	29	(13)	(370)
Net (increase) or decrease in cash and cash equivalents		1,889	(5,067)
Cash and cash equivalents at the beginning of the reporting period		(10,559)	(5,492)
Cash and cash equivalents at the end of the reporting period		(8,670)	(10,559)

# Note 1: Accounting Standards That Have Been Issued But Have Not Yet Been Adopted

The following issued accounting standards have not yet been adopted:

• IFRS 13 Fair Value Measurements – IFRS 13 defines fair value and sets out a framework for measuring fair value. It also identifies new disclosures in respect of fair value measurements. It provides a fair value hierarchy to be used in the valuation of assets and liabilities which will enable users to assess the valuation method used and it's impact on the Balance Sheet and Comprehensive Income and Expenditure Statement. The changes will be presentational.

• IFRS 11 Joint Arrangements – IFRS 11 provides new definitions of Joint Arrangements which could impact on the way in which partner councils account for the Worcestershire Regulatory Shared Service Joint Committee. Under the new definitions this arrangement becomes a Joint Operation. This council already recognises its share of the assets and liabilities of the arrangement in its accounts.

• IFRS 12 Disclosure of Interests in Other Entities – IFRS 12 provides disclosure requirements for interests in other entities including joint arrangements. The Council will be required to make disclosures about the nature of its interests in the Joint Committee arrangements in place.

• IAS 32 Financial Instruments: Presentation – IAS 32 outlines the accounting requirements for the presentation of financial instruments, particularly their classification into financial assets, financial liabilities and equity instruments. It also prescribes strict rules for offsetting financial assets and liabilities within the balance sheet. The changes will be presentational.

## Note 2: Critical Judgements in Applying Accounting Policies

The critical judgements made in the Statement of Accounts are:

There is a high degree of uncertainty about future levels of funding for local government. However, the Authority has determined that this uncertainty is not yet sufficient to provide an indication that the assets of the Authority might be impaired as a result of a need to close facilities and reduce levels of service provision. The Council holds earmarked reserves of  $\pounds 2.575m$  and General Fund balances of  $\pounds 3.741m$ 

The Council has determined that the Worcestershire Regulatory Services Shared Service meets the definition of a Jointly Controlled Operation. The Council has therefore accounted for its share of the Joint Committee's assets and liabilities and income and expenditure as documented in the Legal Agreement.

The Council has determined that a Group Accounting relationship exists with Bromsgrove Arts Development Trust as it has been identified that the Council is able to appoint the majority of the Board responsible for governing this Trust. Where material the Group position is disclosed on the face of the applicable Core Statement. Further information is disclosed in **note 17**.

Following changes in legislation the Council is required to account for Business rates differently, disclosing its share of Business rates balances within its balance sheet. The Council has made a provision against the potential cost of business rates appeals based on indicative information from the Valuation Office combined with other factors including the outcome of previous appeals and local knowledge.

# Note 3: Assumptions Made About the Future and Other Major Sources of Estimation Uncertainty

The Statement of Accounts contains estimated figures that are based on assumptions made by the Authority about the future, or that are otherwise uncertain. Estimates are made taking into account historical experience, current trends and other relevant factors. However, because balances cannot be determined with certainty, actual result could be materially different from the assumptions and estimates.

The items in the Council's Balance Sheet at 31 March 2014 for which there is a significant risk of material adjustment in the forthcoming financial year are as follows:

ltem	Uncertainties	Effect if Actual Results Differ from Assumptions
Property, Plant and Equipment	dependent on assumptions about the level of repairs and maintenance that will be incurred in relation to	

# Note 3: Assumptions Made About the Future and Other Major Sources of Estimation Uncertainty

Item	Uncertainties	Effect if Actual Results Differ from Assumptions
ŕ	on a number of complex judgements relating to the discount rate used, the rate at which salaries are projected to increase, changes in retirement ages,	
	balances of £0.666m and Housing Benefit debtor balances of £0.857m Provisions for bad debts are	If recoverability of these balances were to fall the amount set aside as a provision for bad debts would have to increase. For example, if recoverability of all ages of debt fell by 10% an additional £57k would have to be set aside.
Provision for Business Rates Appeals	business rates appeals based on the current list of live	The Council bears 40% of the cost of successful appeals. If the projected reduction in rateable values used in the provision calculation increased by 1% the cost to Bromsgrove Disctrict Council would be £70k.
		If the courts rule that the charges were unlawful the Council could be liable for the repayment of personal search fees dating back to the implementation of the Environmental Information Regulations (January 2005)

## Note 4: Exceptional Items

There have been no exceptional items during the financial year.

# Note 5: Material Items of Income and Expenditure

There have been no material items of income and expense during the financial year.

### Note 6: Events after the Balance Sheet Date

There are no material adjusting events after the Balance Sheet date.

# Note 7: Adjustments between Accounting Basis and Funding Basis under Regulations

2013/14         Put of a start of		Usa			
Reversal of items debited or credited to the Comprehensive.       Income & Expenditure Statement         Charges for depreciation and impairment of non-current assets       1,570       -       (1,570)         Revaluation losses on Property, Plant & Equipment       (321)       -       321         Movements in the market value of investment properties       (31)       -       -       31         Amotisation of intangible assets       374       -       (374)         Capital grants and contributions       - </th <th>2013/14</th> <th></th> <th></th> <th></th> <th></th>	2013/14				
Income & Expenditure Statement         Charges for depreciation and impairment of non-current assets       1,570       -       (1,570)         Revaluation losses on Property, Plant & Equipment       (321)       -       321         Movements in the market value of investment properties       (31)       -       321         Amortisation of intangible assets       374       -       (374)         Capital grants and contributions       -       -       -         Revenue expenditure funded from capital under statute and associated       494       -       -       -         Amount soft onor-current assets written off on disposal or sale as part of the gain/loss on disposal to the Comprehensive Income & Expenditure       (380)       380         Ansertin involving the Capital Grants Unapplied Account       120       -       (120)         Comprehensive Income & Expenditure Statement       (701)       -       (120)         Capital grants and contributions unapplied credited to the       (701)       -       701       -         Capital grants and contributions unapplied tredited to the Capital Receipts Reserve:       Income & Expenditure Chapital Receipts Reserve:       Income & Expenditure Chapital Receipts Reserve:       Income & Expenditure Chapital Receipts Reserve:         Tander of cash sale proceeds credited as part of the gain/loss on disposal to the Comprehensive Income & Expenditu	Adjustments involving the Capital Adjustment Account:				
Revaluation losses on Property, Plant & Equipment       (321)       -       -       321         Movements in the market value of investment properties       (31)       -       -       311         Amoritsation of intangible assets       374       -       (374)         Capital grants and contributions       374       -       -       (374)         Revenue expenditure funded from capital under statute and associated       484       -       315       (799)         Moments of non-current assets witten of on disposal or sale as part of the gain/loss on disposal to the Comprehensive Income & Expenditure       (380)       380         Anounts of non-current assets witten of on disposal or sale as part of the gain/loss on disposal to the Comprehensive Income & Expenditure       120       -       -       (120)         Insertion of items debited or credited to the Comprehensive Income & Expenditure Statement       611       -       61       -       -         Comprehensive Income & Expenditure Statement       (171)       171       -					
Movements in the market value of investment properties       (31)       -       31         Amottsation of intangible assets       374       -       (374)         Amount station of intangible assets       374       -       (374)         Revenue expenditure funded from capital under statute and associated       484       -       315       (799)         Movements in the market value of assets held for sale reported as other operating income in the Comprehensive Income & Expenditure       (380)       380         Amount Sof non-current assets written off on disposal or sale as part of the gain/loss on disposal to the Comprehensive.       120       -       (120)         Insertion of items debited or credited to the Comprehensive.       1701       -       (120)         Capital grants and contributions unapplied credited to the Comprehensive Income & Expenditure Charged against the General Fund and HRA balances       (61)       61       -         Capital argents to capital financing transferred to the Capital       -       (1.097)       1.097         Adjustment Account       -       -       (1.097)       1.097         Adjustments involving the Capital Receipts Reserve:       -       -       (1.461)       -         Tansfer of cash sale proceeds credited as part of the gain/loss on disposal to the Comprehensive Income & Expenditure Statement       -       -       -	Charges for depreciation and impairment of non-current assets	1,570	-	-	(1,570)
Amortisation of intangible assets 374 - (374) Capital grants and contributions Revenue expenditure funded from capital under statute and associated arrant funding Movements in the market value of assets held for sale reported as other (380) 380 380 380 380 380 380 380 380 380 380	Revaluation losses on Property, Plant & Equipment	(321)	-	-	321
Capital grants and contributions       -       -       -         Revenue expenditure funded from capital under statute and associated       484       -       315       (799)         Movements in the morket value of assets held for sale reported as other gam/loss on disposal to the Comprehensive Income & Expenditure       (380)       380         Amounts of non-current assets written of an disposal or sale as part of the gam/loss on disposal to the Comprehensive Income & Expenditure       120       -       (120)         Statement       Insertion of items debited or credited to the Comprehensive Income & Expenditure Statement       701       -       -         Capital grants and contributions unapplied credited to the Comprehensive Income & Expenditure Statement       (701)       -       701       -         Capital grants and contributions unapplied credited to the Comprehensive Income & Expenditure Statement       (1,097)       1,097       .         Adjustment sinvolving the Capital Receipts Reserve:       Transfer of cash as proceeds credited as part of the gain/loss on disposal to the Comprehensive Income & Expenditure Statement       (1,141)       1       -       -         Use of the Capital Receipts Reserve:       Transfer of deferred sale proceeds credited as part of the gain/loss on disposal to the Comprehensive Income & Expenditure Statement       -       -       -       -       -       -       -       -       -       -	Movements in the market value of investment properties	(31)	-	-	31
Revenue expenditure funded from capital under statute and associated 484 - 315 (799) Movements in the market value of assets held for sale reported as other (380) 380 Amounts of non-current assets written off on disposal or sale as part of the gain/loss on disposal to the Comprehensive Income & Expenditure 120 (120) Statement assets written off on disposal or sale as part of the gain/loss on disposal to the Comprehensive Income & Expenditure 120 (120) Statement Income & Expenditure Statement (701) - 701 - 701 - Comprehensive Income & Expenditure Statement (701) - 701 - 0 - 0 - 0 - 0 - 0 - 0 - 0 - 0 - 0 -	Amortisation of intangible assets	374	-	-	(374)
arant funding 484 - 315 (1999) Movements in the market value of assets held for sale reported as other (380) 380 operating income in the Comprehensive Income & Expenditure (380) 380 Amounts of non-current assets written off on disposal or sale as part of the gain/loss on disposal to the Comprehensive Income & Expenditure 120 (120) Insertion of items debited or credited to the Comprehensive_ Income & Expenditure Statement Adjustments involving the Capital Grants Unapplied Account: Capital grants and contributions unapplied credited to the Comprehensive Income & Expenditure Statement (701) - 701 - Comprehensive Income & Expenditure Statement (1,097) 1,097 Adjustments involving the Capital Grants Unapplied Account: Tansfer of capital financing transferred to the Capital - (1,097) 1,097 Adjustment sinvolving the Capital Receipts Reserve: Transfer of capital Receipts Reserve: Transfer of deferred sale proceeds credited as part of the gain/loss on disposal to the Comprehensive Income & Expenditure Statement Adjustments involving the Deferred Capital Receipts Reserve: Transfer of deferred sale proceeds credited as part of the gain/loss on disposal to the Comprehensive Income & Expenditure Statement Adjustments involving the Deferred Capital Receipts Reserve: Transfer of deferred sale proceeds credited as part of the gain/loss on disposal to the Comprehensive Income & Expenditure Statement Adjustments involving the Financial Instruments Adjustment Account Adjustment Account Adjustment Sinvolving the Financial Instruments Adjustment Sinvolving the Pension Reserve: Reversal of items relating to retirement benefits debited or credited to the Comprehensive Income & Expenditure Statement Adjustments involving the Comprehensive Income & Expenditure Statement Adjustments involving the Comprehensive Income & Expenditure Statement Adjustment Sinvolving the Comprehensive Income & Expenditure Statement Adjustment Sinvolving the Comprehensive Income & Expenditure Statement Adjustment Sinvolving the Comprehensive Income & Expen	Capital grants and contributions		-	-	-
arant funding Movements in the market value of assets held for sale reported as other operating income in the Comprehensive Income & Expenditure as part of the gain/loss on disposal to the Comprehensive Income & Expenditure 120 (120) Statement Income & Expenditure Statement Income & Expenditure Statement Income & Expenditure Statement Income Incoment Incoment In		484	-	315	(799)
Statement Insertion of items debited or credited to the Comprehensive Income & Expenditure Statement Adjustments involving the Capital Grants Unapplied Account: Capital grants and contributions unapplied redited to the Comprehensive Income & Expenditure Statement Capital grants and contributions unapplied redited to the Comprehensive Income & Expenditure Statement Capital grants and contributions unapplied redited to the Comprehensive Income & Expenditure Statement Capital grants capital financing transferred to the Capital Adjustment Account Transfer of cash sale proceeds credited as part of the gain/loss on disposal to the Comprehensive Income & Expenditure Statement Capital expenditure expenditure Statement	Novements in the market value of assets held for sale reported as other operating income in the Comprehensive Income & Expenditure Amounts of non-current assets written off on disposal or sale as part of				380
Income & Expenditure Statement           Adjustments involving the Capital Grants Unapplied Account:         (701)         701         .           Comprehensive Income & Expenditure Statement         (701)         .         701         .           Comprehensive Income & Expenditure Statement         (61)         61         .		120	-	-	(120)
Account:       (701)       701       701         Capital grants and contributions unapplied credited to the Comprehensive Income & Expenditure Statement       (701)       701       -         Capital expenditure charged against the General Fund and HRA balances       (61)       61       -         Application of grants to capital financing transferred to the Capital       -       (1,097)       1,097         Adjustment Account       -       (1,097)       1,097       1,097         Adjustment Sinvolving the Capital Receipts Reserve:       -       (1,461)       -       -         Transfer of cash sale proceeds credited as part of the gain/loss on disposal to the Comprehensive Income & Expenditure Statement       (171)       171       -       -         Adjustments involving the Deferred Capital Receipts Reserve:       -       -       -       -       -         Transfer of deferred sale proceeds credited as part of the gain/loss on disposal to the Comprehensive Income & Expenditure Statement       -					
Capital grants and contributions unapplied credited to the       (701)       -       701       -         Comprehensive Income & Expenditure Statement       (61)       61       -         Application of grants to capital financing transferred to the Capital       -       (1,097)       1,097         Adjustment Account       -       (1,097)       1,097       1,097         Adjustments involving the Capital Receipts Reserve:       -       (1,461)       -       -         Adjustments involving the Deferred Capital Receipts       -       (1,461)       -       1,461         Adjustments involving the Deferred Capital Receipts       -       -       -       -       -         Reserve:       -	Adjustments involving the Capital Grants Unapplied				
Comprehensive Income & Expenditure Statement       (701)       -       701       -         Capital expenditure charged against the General Fund and HRA balances       (61)       61       -         Application of grants to capital financing transferred to the Capital       -       (1,097)       1,097         Adjustment Account       -       (1,097)       1,097         Adjustment Account       -       -       (1,097)       1,097         Adjustment Account       -       -       (1,097)       1,097         Adjustments involving the Capital Receipts Reserve:       -       -       -       -         Transfer of cash sale proceeds credited as part of the gain/loss on disposal to the Comprehensive Income & Expenditure Statement       -       <					
Capital expenditure charged against the General Fund and HRA balances       (61)       61         Application of grants to capital financing transferred to the Capital       (1,097)       1,097         Adjustment Account       (1,097)       1,097         Adjustments involving the Capital Receipts Reserve:       (171)       171       -         Transfer of cash sale proceeds credited as part of the gain/loss on       (171)       171       -       -         Adjustments involving the Deferred Capital Receipts       Expenditure       -       (1,461)       -       1,461         Adjustments involving the Deferred Capital Receipts       Expenditure       - <td></td> <td>(701)</td> <td>-</td> <td>701</td> <td>-</td>		(701)	-	701	-
Application of grants to capital financing transferred to the Capital       (1,097)       1,097         Adjustment Account       Transfer of cash sale proceeds credited as part of the gain/loss on       (171)       171       -         Transfer of cash sale proceeds credited as part of the gain/loss on       (171)       171       -       -         Adjustments involving the Deferred Capital Receipts       Reserve:       -       (1,461)       -       1,461         Adjustment sinvolving the Deferred Capital Receipts       Reserve:       -		(61)		61	-
Adjustments involving the Capital Receipts Reserve:         Transfer of cash sale proceeds credited as part of the gain/loss on disposal to the Comprehensive Income & Expenditure Statement       (171)       171       -         Use of the Capital Receipts Reserve to finance new capital expenditure       -       (1,461)       -       1,461         Adjustments involving the Deferred Capital Receipts Reserve:       -       (1,461)       -       1,461         Transfer of deferred sale proceeds credited as part of the gain/loss on disposal to the Comprehensive Income & Expenditure Statement       -       -       -       -         Adjustments involving the Financial Instruments Adjustment account:       - <t< td=""><td>Application of grants to capital financing transferred to the Capital</td><td>-</td><td>-</td><td></td><td>1,097</td></t<>	Application of grants to capital financing transferred to the Capital	-	-		1,097
disposal to the Comprehensive Income & Expenditure Statement       (1/1)       1/1       -       -         Use of the Capital Receipts Reserve to finance new capital expenditure       -       (1,461)       -       1,461         Adjustments involving the Deferred Capital Receipts       Reserve:       -       -       -         Transfer of deferred sale proceeds credited as part of the gain/loss on disposal to the Comprehensive Income & Expenditure Statement       -       -       -       -         Adjustments involving the Financial Instruments       Adjustment Account:       -					
disposal to the Comprehensive Income & Expenditure Statement Use of the Capital Receipts Reserve to finance new capital expenditure (1,461) (1	Transfer of cash sale proceeds credited as part of the gain/loss on	(171)	171		
Adjustments involving the Deferred Capital Receipts         Reserve:         Transfer of deferred sale proceeds credited as part of the gain/loss on disposal to the Comprehensive Income & Expenditure Statement         Adjustments involving the Financial Instruments         Adjustment Account:         Amount by which finance costs charged to the Comprehensive Income & Expenditure Statement are different from finance costs chargeable in the vear in accordance with statutory requirements         Adjustments involving the Pensions Reserve:         Reversal of items relating to retirement benefits debited or credited to the Comprehensive Income & Expenditure Statement       2,971       -       (2,971)         Employer's pension contributions and direct payments to pensioners payable in the year.       (1,833)       -       1,833         Adjustments involving the Collection Fund Adjustment Account:       Adjustments income credited to the Comprehensive Income & Expenditure Statement is different from council tax income       671       -       (671)         Adjustments involving the Accumulated Absences Adjustments involving the Accumulated Absences       -       -       -       -       -         Adjustment Account:       -		(1/1)			
Reserve:       Transfer of deferred sale proceeds credited as part of the gain/loss on disposal to the Comprehensive Income & Expenditure Statement       -         Adjustments involving the Financial Instruments       -       -         Adjustment Account:       -       -         Amount by which finance costs charged to the Comprehensive Income & Expenditure Statement are different from finance costs chargeable in the vear in accordance with statutory requirements       -       -         Adjustments involving the Pensions Reserve:       -       -       -       -         Reversal of items relating to retirement benefits debited or credited to the Comprehensive Income & Expenditure Statement       2,971       -       (2,971)         Employer's pension contributions and direct payments to pensioners payable in the year.       -       1,833       -       1,833         Adjustments involving the Collection Fund Adjustment Account:       -       -       (2,971)       -       (2,971)         Adjustments involving the Collection Fund Adjustment Account:       -       -       -       (2,971)       -       (2,971)         Adjustments involving the Accumulated Absences       -       -       -       (671)       -       (671)         Caluated for the year in accordance with statutory requirements       -       -       -       (671)       -       (671)		-	(1,461)	-	1,461
Transfer of deferred sale proceeds credited as part of the gain/loss on       -       -         disposal to the Comprehensive Income & Expenditure Statement       -       -         Adjustments involving the Financial Instruments       -       -         Adjustment Account:       -       -         Amount by which finance costs charged to the Comprehensive Income &       -       -         Expenditure Statement are different from finance costs chargeable in       -       -         the vear in accordance with statutory requirements       -       -       -         Adjustments involving the Pensions Reserve:       -       -       -       -         Reversal of items relating to retirement benefits debited or credited to       2,971       -       -       (2,971)         Employer's pension contributions and direct payments to pensioners       (1,833)       -       1,833         payable in the year.       -       -       (2,971)       -       -         Adjustments involving the Collection Fund Adjustment       -       -       -       (2,971)         Adjustments involving the Accounci tax income credited to the Comprehensive       -       -       (671)         Calculated for the year in accordance with statutory requirements       -       -       (671)         Calculated fo					
Adjustments involving the Financial Instruments         Adjustment Account:         Amount by which finance costs charged to the Comprehensive Income &         Expenditure Statement are different from finance costs chargeable in the vear in accordance with statutory requirements         Adjustments involving the Pensions Reserve:         Reversal of items relating to retirement benefits debited or credited to the Comprehensive Income & Expenditure Statement       2,971       -       -       (2,971)         Employer's pension contributions and direct payments to pensioners pavable in the year.       (1,833)       -       -       1,833         Adjustments involving the Collection Fund Adjustment       Account:       -       -       (671)         Adjustments involving the Accumulated Absences       Adjustment Account:       -       -       -       -       3         Adjustment Account:       (3)       -       -       3       -       3	Transfer of deferred sale proceeds credited as part of the gain/loss on	-	-	-	-
Amount by which finance costs charged to the Comprehensive Income &         Expenditure Statement are different from finance costs chargeable in	Adjustments involving the Financial Instruments				
Expenditure Statement are different from finance costs chargeable in       -       -       -       -         Adjustments involving the Pensions Reserve:       Reversal of items relating to retirement benefits debited or credited to       2,971       -       -       (2,971)         Employer's pension contributions and direct payments to pensioners payable in the year.       (1,833)       -       -       1,833         Adjustments involving the Collection Fund Adjustment       Account:       -       -       (671)         Amount by which council tax income credited to the Comprehensive Income & Expenditure Statement is different from council tax income       671       -       -       (671)         Calulated for the vear in accordance with statutory requirements       Adjustments involving the Accumulated Absences       -       -       3         Adjustments involving the Accumulated statutory requirements       -       -       -       3         Adjustments involving the Accumulated Absences       -       -       -       3         Adjustments involving the Accumulated for the vear in accordance with statutory requirements       - <td></td> <td></td> <td></td> <td></td> <td></td>					
the year in accordance with statutory requirements         Adjustments involving the Pensions Reserve:         Reversal of items relating to retirement benefits debited or credited to the Comprehensive Income & Expenditure Statement       2,971       -       -       (2,971)         Employer's pension contributions and direct payments to pensioners payable in the year.       (1,833)       -       -       1,833         Adjustments involving the Collection Fund Adjustment Account:       -       -       1,833         Amount by which council tax income credited to the Comprehensive Income & Expenditure Statement is different from council tax income       671       -       -       (671)         Calulated for the year in accordance with statutory requirements       -       -       (671)       -         Adjustments involving the Account:       -       -       -       (671)       -       -       (671)         Calulated for the year in accordance with statutory requirements       -       -       -       (671)       -       -       (671)       -		_	_	_	_
Reversal of items relating to retirement benefits debited or credited to       2,971       -       -       (2,971)         the Comprehensive Income & Expenditure Statement       2,971       -       -       (2,971)         Employer's pension contributions and direct payments to pensioners       (1,833)       -       -       1,833         Adjustments involving the Collection Fund Adjustment       (1,833)       -       -       1,833         Adjustments involving the Collection Fund Adjustment       -       -       (671)         Amount by which council tax income credited to the Comprehensive       -       -       (671)         Income & Expenditure Statement is different from council tax income       671       -       -       (671)         calculated for the vear in accordance with statutory requirements       -       -       (671)       -       -       (671)         Adjustment Account:       -       -       -       -       -       (671)       -					
the Comprehensive Income & Expenditure Statement       2,971       -       -       (2,971)         Employer's pension contributions and direct payments to pensioners       (1,833)       -       -       1,833         Adjustments involving the Collection Fund Adjustment       (1,833)       -       -       1,833         Adjustments involving the Collection Fund Adjustment       -       -       (2,971)       -       1,833         Adjustments involving the Collection Fund Adjustment       -       -       1,833       -       -       1,833         Amount by which council tax income credited to the Comprehensive       -       -       (671)       -       -       (671)         calculated for the year in accordance with statutory requirements       -       -       (671)       -       -       (671)         Adjustment Account:       -       -       -       -       (671)       -       -       -       (671)         Adjustment Account:       - </td <td></td> <td></td> <td></td> <td></td> <td></td>					
the Comprehensive Income & Expenditure Statement Employer's pension contributions and direct payments to pensioners payable in the year. Adjustments involving the Collection Fund Adjustment Account: Amount by which council tax income credited to the Comprehensive Income & Expenditure Statement is different from council tax income calculated for the year in accordance with statutory requirements Adjustments involving the Accumulated Absences Adjustment Account: Amount by which officer remuneration charged to the Comprehensive Income & Expenditure Statement on an accruals basis is different from remuneration chargeable in the year in accordance with statutory requirements (3) 3	-	2,971	-	-	(2,971)
Adjustments involving the Collection Fund Adjustment         Account:         Amount by which council tax income credited to the Comprehensive         Income & Expenditure Statement is different from council tax income       671       -       (671)         calculated for the vear in accordance with statutory requirements       671       -       (671)         Adjustments involving the Accumulated Absences       Adjustment Account:       -       3         Amount by which officer remuneration charged to the Comprehensive       (3)       -       -       3         Income & Expenditure Statement on an accruals basis is different from remuneration chargeable in the year in accordance with statutory requirements       (3)       -       -       3	Employer's pension contributions and direct payments to pensioners	(1,833)	-	-	1,833
Amount by which council tax income credited to the Comprehensive       671       -       (671)         Income & Expenditure Statement is different from council tax income       671       -       (671)         calculated for the vear in accordance with statutory requirements       671       -       (671)         Adjustments involving the Accumulated Absences       671       -       (671)         Adjustment Account:       -       -       3         Amount by which officer remuneration charged to the Comprehensive       -       -       3         Income & Expenditure Statement on an accruals basis is different from remuneration chargeable in the year in accordance with statutory       (3)       -       -       3					
Income & Expenditure Statement is different from council tax income 671 (671) calculated for the vear in accordance with statutory requirements Adjustments involving the Accumulated Absences Adjustment Account: Amount by which officer remuneration charged to the Comprehensive Income & Expenditure Statement on an accruals basis is different from remuneration chargeable in the year in accordance with statutory requirements (3) 3					
calculated for the year in accordance with statutory requirements         Adjustments involving the Accumulated Absences         Adjustment Account:         Amount by which officer remuneration charged to the Comprehensive         Income & Expenditure Statement on an accruals basis is different from remuneration chargeable in the year in accordance with statutory requirements         (3)       -       -       3		671	_	_	(671)
Adjustment Account:         Amount by which officer remuneration charged to the Comprehensive         Income & Expenditure Statement on an accruals basis is different from         remuneration chargeable in the year in accordance with statutory         requirements	calculated for the year in accordance with statutory requirements	0,1			(0,1)
Income & Expenditure Statement on an accruals basis is different from (3) 3 remuneration chargeable in the year in accordance with statutory requirements	Adjustment Account:				
requirements	Income & Expenditure Statement on an accruals basis is different from	(3)	-	-	3
Total Adjustments         2,689         (1,290)         (20)         (1,379)					
	Total Adjustments	2,689	(1,290)	(20)	(1,379)

_	Usable Reserves				
2012/13 Comparative figures	General Fund Balance sooo <del>3</del>	capital sooos Receipts s Reserve	Capital Grants vnapplied	<ul> <li>Movement in</li> <li>Unusable</li> <li>Reserves</li> </ul>	
Adjustments involving the Capital Adjustment Account:					
<u>Reversal of items debited or credited to the Comprehensive</u> Income & Expenditure Statement					
Charges for depreciation and impairment of non-current assets	1,488	-	-	(1,488	
Revaluation losses on Property, Plant & Equipment	-	-	-	-	
Movements in the market value of investment properties	(25)	-	-	25	
Amortisation of intangible assets	399	-	-	(399	
Capital grants and contributions	(290)	-	-	290	
Revenue expenditure funded from capital under statute	372	-	-	(372	
Amounts of non-current assets written off on disposal or sale as part of the gain/loss on disposal to the Comprehensive Income & Expenditure	(15)	-	-	15	
Statement Insertion of items debited or credited to the Comprehensive Income & Expenditure Statement					
Capital expenditure charged against the General Fund balance	(211)	-	-	211	
Adjustments involving the Capital Grants Unapplied	(211)				
Account:				-	
Capital grants and contributions unapplied credited to the	-	-	-	-	
Comprehensive Income & Expenditure Statement Contributions from Revenue			212	(212)	
Application of grants to capital financing transferred to the Capital				(212	
Adjustment Account	-	-	(191)	191	
Adjustments involving the Capital Receipts Reserve:				-	
Transfer of cash sale proceeds credited as part of the gain/loss on	-	15	-	(15	
disposal to the Comprehensive Income & Expenditure Statement					
Use of the Capital Receipts Reserve to finance new capital expenditure Adjustments involving the Deferred Capital Receipts	-	(337)	-	337	
Reserve:					
Transfer of deferred sale proceeds credited as part of the gain/loss on					
disposal to the Comprehensive Income & Expenditure Statement	-	-	-	-	
Adjustments involving the Financial Instruments					
Adjustment Account: Amount by which finance costs charged to the Comprehensive Income &					
Expenditure Statement are different from finance costs chargeable in	(5)	-	-	5	
the vear in accordance with statutory requirements	(-)				
Adjustments involving the Pensions Reserve:					
Reversal of items relating to retirement benefits debited or credited to	2,381	-	-	(2,381)	
the Comprehensive Income & Expenditure Statement Employer's pension contributions and direct payments to pensioners	(1 501)			1 501	
payable in the year	(1,591)	-	-	1,591	
New Schemes Added (Share of Joint Committee)	-	-	-	-	
Adjustments involving the Collection Fund Adjustment					
Account: Amount by which council tax income credited to the Comprehensive					
Income & Expenditure Statement is different from council tax income	35	-	-	(35)	
calculated for the year in accordance with statutory requirements					
Adjustments involving the Accumulated Absences Adjustment Account:					
Adjustment Account: Amount by which officer remuneration charged to the Comprehensive					
Income & Expenditure Statement on an accruals basis is different from	9	_	_	(9)	
remuneration chargeable in the year in accordance with statutory	5				
requirements		(222)		(2.2.4.5)	
Total Adjustments	2,547	(322)	21	(2,246)	

# Note 8: Transfers to/from Earmarked Reserves

This note sets out the amounts set aside from the General Fund balances in earmarked reserves to provide financing for future expenditure plans and the amounts posted back from earmarked reserves to meet General Fund expenditure in 2014/15

	80008 social at 1 April 2012	7 Transfers Out 2012/13	თით 2012/13 თიივრიs In 2012/13	Balance at 31 March 2013	000 7 Transfers Out 2013/14	800 Transfers In 2013/14 0	3 Balance at 31 March 2014
General Fund:	20003	20003	20003	20003	20003	20003	20003
Building Control Partnership	(6)	-	(11)	(17)	-	-	(17)
Building Control-Other	-	-	(7)	(7)	-	(29)	(36)
Community Safety	(115)	50	(20)	(85)	15	(25)	(95)
Economic Regeneration	(126)	52	(13)	(87)	20	(8)	(75)
Election Services	(17)	-	-	(17)	13	(13)	(17)
Financial Services	(18)	33	(161)	(146)	75	(499)	(571)
Health Improvement Initiatives	(99)	95	(39)	(43)	30	-	(13)
Housing Schemes	(193)	47	(23)	(169)	13	(14)	(170)
ICT/Systems	(213)	94	(110)	(229)	20	(110)	(319)
Leisure/Community Safety	(85)	35	(79)	(129)	37	(64)	(157)
Litigation Reserve (Including Land Charges)	(215)	65	(80)	(230)	-	-	(230)
Local Development Framework	(42)	26	-	(16)	2	-	(15)
Local Neighbourhood Partnerships	(16)	-	-	(16)	-	-	(16)
Local Strategic Partnership	(1)	-	(1)	(2)	2	-	-
Organisational Development	(4)	-	-	(4)	-	-	(4)
Other	(163)	49	(12)	(126)	44	(17)	(99)
Regulatory Services (Partner Share)	(5)	6	(2)	(2)	-	(7)	(9)
Replacement Reserve (including Recycling Extension)	(262)	-	(113)	(375)	-	(113)	(488)
Route Optimisation	(35)	35	-	-	-	-	-
Shared Services	(465)	209	(39)	(295)	48	-	(247)
Single Status/Job Evaluation		-	-	-	-	-	-
Total	(2,080)	795	(708)	(1,993)	317	(899)	(2,576)

# Note 9: Other Operating Expenditure

	2013/14 £000s	2012/13 £000s
Parish council precepts	700	670
Pension Fund Employer Administration Costs	25	18
Movement in the market value of assets held for sale *	(380)	-
Gain or loss on the disposal of non-current assets	(54)	(16)
	291	672

\* Increases in market value are only reflected to the extent that they reverse previous revaluation losses charged to the Comprehensive Income & Expenditure Statement

# Note 10: Financing and Investment Income and Expenditure

	2013/14 £000s	2012/13 £000s
Interest payable and similar charges	-	-
Net Interest on the net defined benefit liability (Pension Fund)	1,208	1,184
Interest Receivable and Similar Income	(79)	(106)
Gain/loss on trading accounts (not applicable to service)	3	(8)
Income and expenditure in relation to investment properties and changes in their value	(32)	1
	1,100	1,071

# Note 11: Taxation and Non-Specific Grant Income and Expenditure

Capital grants and contributions (701) (290)	Council Tax income Non Domestic Rates Income and Expenditure Revenue Support Grant Non-ringfenced government grants Grants to Parishes Capital grants and contributions	<b>2013/14</b> <b>£000s</b> (7,430) (1,045) (2,293) (1,102) 40 (701)	2012/13 £000s (7,809) (3,414) (66) (626) - (290)
--	--	---	---

#### Note 12: Non Current Assets - Property, Plant & Equipment

Movements in 2013/14	Other Land & Buildings	Vehicles, Plant & Equipment	Infrastructure Assets	Community Assets	PP&E Under Construction	Total Council PPE
	£000s	£000s	£000s	£000s	£000s	£000s
Cost or Valuation	26.420	10.070	5.40	765	170	
At 1 April 2013	26,130	10,979	549	765	170	38,593
Additions	269	833		67	571	1,740
Donations Revaluation Increases/(decreases) recognised in the Revaluation Reserve Revaluation Increases/(decreases) recognised in the Surplus/Deficit on	178 321					- 178 321
provision of services	521	_				521
Derecognition-Disposals	(83)	(302)				(385)
Derecognitions-Other		(99)			(5)	(104)
Reclassified to/from Held for Sale	451					451
Other Reclassifications		221		-	(255)	(34)
At 31 March 2014	27,266	11,632	549	832	481	40,760
Accumulated Depreciation and Impairment						
At 1 April 2013	(876)	(7,057)	(250)	-	-	(8,183)
Depreciation Charge	(484)	(955)	(28)			(1,467)
Depreciation written out to the Revaluation Reserve	79					79
Depreciation written out to the		-				_
Surplus/Deficit on provision of services Impairment losses/reversals recognised in the Revaluation Reserve						-
Impairment losses/reversals recognised in the Surplus/Deficit on provision of						-
Derecognition-Disposals	5	260				265
Derecognitions-Other						-
Sale						-
Reclassifications	(1.276)	(7 752)	(270)			-
At 31 March 2014	(1,276)	(7,752)	(278)	-	-	(9,306)
Net Book Value						
At 31 March 2014	25,990	3,880	271	832	481	31,454
At 31 March 2013	25,254	3,922	299	765	170	30,410

Total Council PPE	Group Asset (Note 17)	Total Group PPE
£000s	£000s	£000s
38,593 1,740	6,535 -	45,128 1,740
-	-	-
178	185	363
321	-	321
(385)		(385)
(104)		(104)
451	-	451
(34)		(34)
40,760	6,720	47,480
(8,183) (1,467) - - - 265 - - -	0 (118) 118 -	(8,183) (1,585) 197 -
-		<i>(</i> <b>, , - , )</b>
(9,306)	0	(9,571)
31,454	6,720	38,174
30,410	6,535	36,945

Movements in 2012/13	Other Land & Buildings	Vehicles, Plant & Equipment	Infrastructure Assets	Community Assets	PP&E Under Construction	Total Council PPE
	£000s	£000s	£000s	£000s	£000s	£000s
Cost or Valuation						
At 1 April 2012	26,581	10,713	549	724	135	38,702
Additions		290		38	38	366
Donations Revaluation Increases/(decreases) recognised in the Revaluation Reserve recognised in the Surplus/Deficit on provision of services		(24)				- - (24)
Derecognition-Disposals						-
Derecognitions-Other						-
Reclassified to/from Held for Sale	(451)					(451)
Other Reclassifications				3	(3)	-
At 31 March 2013	26,130	10,979	549	765	170	38,593
Accumulated Depreciation and Impairment						
At 1 April 2012	(413)	(6,108)	(222)	-	-	(6,743)
Depreciation Charge	(463)	(973)	(28)			(1,464)
Depreciation written out to the	(150)	(2.0)	(20)			(-,,
Revaluation Reserve Depreciation written out to the						-
Surplus/Deficit on provision of services		24				24
Reclassifications						-
At 31 March 2013	(876)	(7,057)	(250)	-	-	(8,183)
Net Book Value						
At 31 March 2013	25,254	3,922	299	765	170	30,410
At 1 April 2012	26,168	4,605	327	724	135	31,959

Total Council PPE	Group Asset	Total Group PPE
£000s	£000s	£000s
38,702 366 - (24) - - (451)	6,168 - - <b>367</b> - - -	44,870 366 - 367 (24) - - (451)
38,593	6,535	45,128
(6,743) (1,464) -	(203) (102) <b>305</b>	(6,946) (1,566) 305
24	-	24
-	-	-
(8,183)	-	(8,183)
30,410	6,535	36,945

#### Depreciation

The following useful lives and depreciation rates have been used in the calculation of depreciation: Other Land and Buildings - 8-75 years, Land is not depreciated, building lives advised by valuers Vehicles, Plant, & Equipment - 1-25 years

Infrastructure - 5-20 years

#### **Capital Commitments**

At 31 March 2014, the Authority has entered into a number of contracts for the construction or enhancement of Property, Plant and Equipment in 2014/15 and future years budgeted to cost £3,891. Commitments reported at 31 March 2013 were £341k. Included in the future commitments is a project to move to the Council Offices from the current location to Parkside School, this is costing £3.2m and is a joint project with Worcestershire County Council

Scheme Name	
	<b>Amount Committed</b>
Sports Facility/Play areas	414
Fleet replacement	174
Depot - Various items of plant, etc	: 17
New bins	6
Park Side School	3,280
	3,891

#### Valuation of Property, Plant and Equipment.

The basis for valuation of the individual classes of assets owned by the Council is explained in the Statement of Accounting Policies. The net book value as at 31 March represents the value of the assets belonging to the Council. The Council carries out a rolling programme that ensures that all Property, Plant and Equipment required to be measured at fair value is revalued at least every five years. All valuations were carried out by the Council's valuation provider, Worcestershire County Council Property Services. Valuations of land and buildings were carried out in accordance with the methodologies and bases for estimation set out in the professional standards of the Royal Institution of Chartered Surveyors. Valuations of vehicles, plant, furniture and equipment are based on current prices where there is an active second-hand market or latest list prices adjusted for the condition of the asset.

	Operational Assets					
	o Other Land & Buildings	# Vehicles, Plant 00 & Equipment 9	B sooo <del>B</del> sooo <del>B</del>	B Community Assets	s Surplus Assets	Total sooo <del>s</del>
Valued at Historical Cost	401	11,058	549	832	-	12,840
Valued at fair value as at:						
Current Year	4,550					4,550
2012/2013	-	-	-	-	-	-
2011/2012	13,511	-	-	-	-	13,511
2010/2011	6,396	-	-	-	-	6,396
2009/2010	2,267	-	-	-	-	2,267
2008/2009	-	-	-	-	-	-
2007/2008	-	-	-	-	-	-
Total Gross carrying amount less impairment at 31 March 2014	27,125	11,058	549	832	-	39,564

#### Fixed Assets (Land and Buildings) Held

The fixed assets (land and buildings) held by the Council include the following:

	31 March 2014 No's	31 March 2013 No's
Council Offices at Burcot Lane	1	1
Council Offices Parkside	0	0
Depot	1	1
Sport Centre	1	1
Customer Service Centre	1	1
Public Conveniences	3	3
Car Parks	14	14
Cemeteries	2	2
Tourist Information Centre	1	1
Hostels	1	1
Other Properties	6	6
Allotments Sites	8	8
Parks/Recreation Grounds/Open Spaces and Play areas	63	63

## Note 13: Non Current Assets - Investment Property

The following items of income and expense have been accounted for in the Financing and Investment Income and Expenditure line in the Comprehensive Income and Expenditure Statement:

	2013/14	2012/13
	£000s	£000s
Rental income from investment property	(19)	(34)
Direct operating expenses arising from investment property	18	60
Net (gain)/loss	(1)	26

There are no restrictions on the Authority's ability to realise the value inherent in its investment property or on the Authority's right to the remittance of income and the proceeds of disposal.

The Authority has no contractual obligations to purchase, construct or develop investment property or repairs, maintenance or enhancement.

The following table summarises the movement in the fair value of investment properties over the year:

	31 March 2014 £000s	31 March 2013 £000s
Balance at the start of the year	316	531
Additions:		
Purchases	-	-
Construction	-	-
Subsequent expenditure	-	-
Disposals	-	-
Net gains/(losses) from fair value adjustments	31	25
Transfers		
To/from inventories	-	-
To/from Property, Plant & Equipment	-	-
Other changes	-	(240)
Balance at the end of the year	347	316

Other changes - An investment property was transferred to Assets Held for Sale as part of the town centre disposal group.

## Note 14: Non Current Assets - Intangible Assets

The Council's intangible assets comprise acquired software licences and own software developments. All software is given a finite useful life, based on assessments of the period that the software is expected to be of use to the Authority. The useful lives assigned to the major software suites used by the Authority are:

Other Assets	
Software standard treatment	3 Years
Shared Software with Redditch BC	5 Years
Large projects with longer term benefits i.e. Spatial Project	7 Years

The carrying amounts for the reporting periods under review can be analysed as follows:

	Total 2013/14	Total 2012/13
Balance at the start of the year:	£000s	£000s
Gross carrying amounts	3,214	3,184
Accumulated amortisation	(2,093)	(1,719)
Net carrying amount at start of year	1,121	1,465
Additions:		
Purchases	20	55
Transfers from assets under construction	34	
Other Disposals:		
Revaluation increases or decreases	-	-
Removal of fully amortised asset no longer in use - Gross	-	(25)
Removal of fully amortised asset no longer in use - Amortisation	-	25
Amortisation for the period	(374)	(399)
Other changes	-	-
Net carrying amount at the end of the year	801	1,121
Comprising:		
Gross carrying amounts	3,268	3,214
Accumulated amortisation	(2,467)	(2,093)
	801	1,121

All amortisation and impairment charges (or reversals, if any) are included within 'depreciation, amortisation and impairment of non-financial assets'. No intangible assets have been pledged as security for liabilities.

There is one item of capitalised software that is material to the financial statements.

	Carrying Amount	
	2013/14	2012/13
	£000s	£000s
Spatial Project	688	1,032

This is held at historic cost, amortised over the life of the asset in line with our accounting policies. The asset has not been revalued as it is a bespoke system and therefore no market valuation is available. Remaining amortisation period is 2 years.

## Note 15: Non Current Assets - Assets Held for Sale

	2013/14 £000s	2012/13 £000s
Balance outstanding at start of year	941	250
Assets newly classified as held for sale:		
Property, Plant and Equipment	-	-
Intangible Assets	-	-
Other assets/liabilities in disposal groups	-	691
Revaluation losses	(10)	-
Revaluation gains	390	-
Impairment losses	-	-
Assets declassified as held for sale:		
Property, Plant and Equipment	-	-
Intangible Assets	-	-
Other assets/liabilities in disposal groups	(451)	-
Assets sold	-	-
Transfers from non-current to current	-	-
Other movements	-	-
Balance outstanding at year-end	870	941

During the year ended 31 March 2010 the Council entered into negotiations to sell the Museum for £285,000 (carrying value £250,000 on classification as held for sale). At 31 March 2014 it was considered highly probable that the property would still be sold within 12 months. The asset has been revalued to £240,000 carrying value.

At the start of the 2012/13 financial year the Council marketed several sites and classified them as a disposal group, these were transferred to AHFS as completion was anticipated before 31 March 2014. The scheme has been subject to change and one of the assets initially transferred to the disposal group will now be retained. The residual disposal group assets have been valued and the resulting revaluation gain is shown above. Only gains that reverse previous revaluation losses charged to the Comprehensive Income & Expenditure Statement have been reflected in these financial statements.

The Council House is currently classed as an opertional Asset in the accounts, however there is now approval from Members to sell this site at Market Value, it was decided that the Council House was not yet being actively marketed by the Council and still be used by staff it did not fullfil the definition of an 'Asset Held For Sale' during 2013/14

# Note 16: Capital Expenditure and Financing

The total amount of capital expenditure incurred in the year is shown in the table below together with the resources that have been used to finance it. Where capital expenditure is to be financed in future years by charges to revenue (as assets are used by the Authority), the expenditure results in an increase in the Capital Financing Requirement (CFR), a measure of the capital expenditure incurred historically by the Authority that has yet to be financed.

3	31 March 2014 £000s	31 March 2013 £000s
Opening Capital Financing Requirement	-	-
Capital investment		
Property, Plant and Equipment	1,739	390
Intangible Assets	20	56
Revenue Expenditure Funded from Capital under Statute	799	821
Sources of Finance		
Capital receipts	(1,461)	(343)
Government grants and other contributions	(1,020)	(733)
Sums set aside from revenue:		
Direct revenue contributions	(77)	(191)
Closing Capital Financing Requirement		-

#### Note 17: Group Accounts

#### A. Nature of the relationship between Bromsgrove District Council and Bromsgrove Arts Development Trust

The Bromsgrove Arts Development Trust was established on 23 April 2003 by Trust Deed, the Trustees have been registered with the Official Custodian of Charities, these include Members of Bromsgrove District Council.

The Council appoints the majority of the Members to this Trust with a representation of 6 of the 8 Trustees. As such this gives them the ability to influence decisions made by this Board. The Council supplies no funding for this Trust which solely holds the building known as the Artrix, it is not responsible for service provision and any assets or liabilities arising there from. As such the figures used for consolidation are based on the property valuation which has been carried out by an independent valuation service, from Worcestershire County Council.

The Arts Development Trust asset shown in the Group Balance Sheet (PPE) is the Artrix. This is used in the provision of Arts and Culture for the Community and is not the property of Bromsgrove District Council. It should be noted that although consolidation is being undertaken for this asset, not only does the Council not own it, in the event of a possible sale the Council has no right to a share in the proceeds nor can the Council determine whether or not sale of this property should be undertaken.

The Trust is not required to produce accounts by the Charities Commission because it has no actual income or expenditure during the year. The only entry for the Trust would be the depreciation calculated for the building.

There is no goodwill as the group did not arise through a purchase.

#### B. Property, Plant and Equipment

	31 March 2014		31 March 2013	
	BDC Trust		BDC	Trust
	£000	£000	£000	£00
Property, Plant & Equipment				
Net Book Value	31,455	6,720	30,411	6,535

The Property, Plant and Equipment Asset being consolidated within the group accounts relates solely to the Artrix Building held by Bromsgrove Arts Development Trust.

#### C. Reconciliation of Group Movement in Reserves Statement to the Group Balance Sheet

	31 March 2014	31 March 2013
	£'000	£'000
Total Reserves in the Group Movement in Reserves Statement	18,620	16,154
Minority interest's share of reserves in subsidiaries	1,680	1,634
Total Reserves in the Group Balance Sheet	20,300	17,788

## D. Usable Reserves

There is no impact on the authority's usable reserves as a result of preparing Group Accounts.

#### E. Unusable Reserves

Ва

Net

	31 March 2014 £'000	31 March 2013 £'000
Revaluation Reserve	(4,818)	(4,796)
Capital Adjustment Account	(28,657)	(27,995)
Pensions Reserve	27,268	29,658
Collection Fund Adjustment Account	564	(106)
Accumulated Adjustments Account	141	144
Group Revaluation Reserve	(2,896)	(2,720)
Building Reserve	(2,144)	(2,181)
Minority Interest	(1,680)	(1,634)
alance as at 31st March	(12,222)	(9,630)

## F. Group Comprehensive Income & Expenditure Statement

The group comprehensive income and expenditure mirrors the single entity accounts with the exception of the following items:-

. additional depreciation charged in relation to the Artrix Building ( $\pounds$ 118k) within Cultural Services and the recognition of the minority interest in this charge ( $\pounds$ 30k)

. the authority's share of the upward revaluation on the Artrix Land & Buildings recognised in Other Comprehensive Income & Expenditure (£227k)

#### G. Group Cashflow statement

The group cashflow statement mirrors the single entity accounts with the exception of the following items:-

. additional depreciation charged in relation to the Artrix Building recognised in net (surplus) or deficit on the provision of services (£118k), matched by an adjustment to net surplus or deficit on the provision of services for non-cash movements.

The following amounts would be reflected in the Statement of Group Cash flows:

	31 March 2014 £'000	31 March 2013 £'000
Net (surplus) or deficit on the provision of services	1,577	1,699
Adjustments to net surplus or deficit on the provision of services for non-cash movements Adjustments for items	- 2,946	- 4,245
included in the net surplus or deficit on the provision of services that are investing and financing activities	1,198	723
t cash outflow from operating activities	(171)	(1,823)

# Note 18: Inventories

	31 March 2014	31 March 2013
	£000s	£000s
Balance at 1 April	201	232
Purchases	556	542
Recognised as an expense in the year	(615)	(569)
Written off	-	(4)
Reversals of write offs in previous years	3	-
Balance at 31 March	145	201

# Note 19: Debtors

	31 March 2014 £000s	31 March 2013 £000s
Central Government Bodies	1,464	666
Other Local Authorities *	1,457	1,380
Other Entities and individuals *	1,363	894
Other Entities and individuals - Pre-Payments	662	616
Council Tax Payers	156	141
	5,102	3,697
Items marked with a * are reflected as part of the financial instruments balances	2,820	2,274

# Note 20: Cash and Cash Equivalents

	31 March 2014 £000s	31 March 2013 £000s
Cash in Hand (Petty Cash)	1	1
Bank current accounts	(332)	(242)
Current account(s) and cash in hand	(331)	(241)
Bank call accounts HSBC Reward Account Bank of Scotland National Westminster Bank Santander <i>Call accounts</i>	3,000 3,000 0 3,000 9,000	3,000 3,000 2,300 2,500 10,800
Total cash and cash equivalents	8,669	10,559

Within the total cash and cash equivalents figure as at 31 March 2014 £**0.667**m (2012/13: £0.884m) is held on behalf of the Joint Committee (Worcestershire Regulatory Services)

# Note 21: Short Term Creditors

	31 March 2014 £000s	31 March 2013 £000s
Central Government Bodies	(688)	(303)
Other Local Authorities *	(2,128)	(2,173)
Other Local Authorities - receipts in advance	(25)	(30)
Other Entities and individuals *	(1,757)	(1,112)
Other Entities and individuals - receipts in advance	(902)	(827)
Council Tax payers	(204)	(122)
Council Tax Preceptors	(608)	(366)
Totals	(6,312)	(4,933)
Items marked with a * are reflected as part of the financial instruments balances	(3,885)	(3,285)

## Note 22: Provisions

The Council maintains a number of provisions for bad and doubtful debts which reduce the value of the related debtor shown on the balance sheet (reflected in note 19 Debtors).

Additionally the Council established provisions relating to the potential clawback of claims paid by the Council's former insurer, business rates appeals and accumulated absences (employee benefits).

	31 March 2014 £000s	31 March 2013 £000s
Business Rates Appeals MMI clawback levy Employee benefits	(369) - (141)	0 (40) (144)
Employee benefits	(141)	(144) (184)

# Note 23: Other Long Term Liabilities

	31 March 2014 £000s	31 March 2013 £000s
Net Pensions liability	(27,268)	(29,658)
	(27,268)	(29,658)

# Note 24: Usable Reserves

Movements in the Authority's usable reserves are detailed in the Movement in Reserves Statement and Note 7 and Note 8.

# Note 25: Unusable Reserves

	31 March 2014 £000s	31 March 2013 £000s
Revaluation Reserve	(4,818)	(4,796)
Capital Adjustment Account	(28,657)	(27,995)
Pensions Reserve	27,268	29,658
Collection Fund Adjustment Account	564	(106)
Accumulated Absences Account	141	144
	(5,502)	(3,095)

# Note 25.1: Movement in Revaluation Reserve

The Revaluation Reserve contains the gains made by the Authority arising from increases in the value of its Property, Plant and Equipment. The balance is reduced when assets with accumulated gains are:

- · revalued downwards or impaired and the gains are lost
- · used in the provision of services and the gains are consumed through depreciation, or
- · disposed of and the gains are realised.

The Reserve contains only revaluation gains accumulated since 1 April 2007, the date that the Reserve was created. Accumulated gains arising before that date are consolidated into the balance on the Capital Adjustment Account.

		2013/1/ £000s	4 £000s	2012/13 £000s
I	Balance at 1 April		(4,795)	(4,630)
ι	Upward revaluation of assets	-		-
	Downward revaluation of assets and impairment losses not charged to the Surplus/Deficit on the Provision of Services	-		
	Surplus or deficit on revaluation of non-current assets not posted to the Surplus or Deficit on the Provision of Services		(257)	-
	Difference between fair value depreciation and historical cost depreciation	230		(165)
	Accumulated gains on assets sold or scrapped Amount written off to the Capital Adjustment Account	4_	234	- (165)
I	Balance at 31 March		(4,818)	(4,795)

# Note 25.2: Movement in Capital Adjustment Account

The Capital Adjustment Account absorbs the timing differences arising from the different arrangements for accounting for the consumption of non-current assets and for financing the acquisition, construction or enhancement of those assets under statutory provisions. The Account is debited with the cost of acquisition, construction or enhancement as depreciation, impairment losses and amortisations are charged to the Comprehensive Income and Expenditure Statement (with reconciling postings from the Revaluation Reserve to convert fair value figures to a historical cost basis). The Account is credited with the amounts set aside by the Authority as finance for the costs of acquisition, construction and enhancement.

201	3/14	2012/13
£000s	£000s	£000s
Balance at 1 April Reversal of items relating to capital expenditure debited or credited to the Comprehensive Income and Expenditure Statement:	(27,995)	(29,570)
Charges for depreciation and impairment of non-current assets 1,571		1,487
· Revaluation (gains)/losses on Property, Plant and Equipment (324)		-
<ul> <li>Amortisation of intangible assets 374</li> <li>Revenue expenditure funded from capital under statute 799</li> <li>Movement in Market Value of assets held for sale* (380)</li> <li>Amounts of non-current assets written off on disposal or sale as</li> <li>part of the gain/loss on disposal to the Comprehensive Income 120</li> </ul>		399 372 -
and Expenditure Statement	2,160	2,258
Adjusting amounts written out of the Revaluation Reserve (234) Net written out amount of the cost of non-current assets consumed in the year	1,926	<u>    165  </u> 2,423
Capital financing applied in the year: Use of the Capital Receipts Reserve to finance new capital expenditure (1,461)		(337)
<ul> <li>Capital grants and contributions credited to the Comprehensive</li> <li>Income and Expenditure Statement that have been applied to (701) capital financing</li> </ul>		(290)
Application of grants to capital financing from the Capital Grants Unapplied Account (4)		
. Application of grants to capital financing from the Capital Grants Unapplied Account (REFCUS) (315)		-
Statutory provision for the financing of capital investment charged against the General Fund and HRA balances Capital expenditure charged against the General Fund in		(5)
<ul> <li>Capital expenditure charged against the General Fund (16)</li> <li>Capital expenditure charged against the General Fund (61)</li> </ul>		(191)
	(2,558)	(823)
Movements in the market value of Investment Properties debited or credited to the Comprehensive Income and Expenditure Statement	(31)	(25)
Balance at 31 March	(28,658)	(27,995)

\* Increases in market value of assets held for sale are only reflected to the extent that they reverse previous revaluation losses charged to the Comprehensive Income & Expenditure Statement

# Note 25.3: Movement in Pensions Reserve

The Pensions Reserve absorbs the timing differences arising from the different arrangements for accounting for post employment benefits and for funding benefits in accordance with statutory provisions. The Authority accounts for post employment benefits in the Comprehensive Income and Expenditure Statement as the benefits are earned by employees accruing years of service, updating the liabilities recognised to reflect inflation, changing assumptions and investment returns on any resources set aside to meet the costs. However, statutory arrangements require benefits earned to be financed as the Authority makes employer's contributions to pension funds or eventually pays any pensions for which it is directly responsible. The debit balance on the Pensions Reserve therefore shows a substantial shortfall in the benefits earned by past and current employees and the resources the Authority has set aside to meet them. The statutory arrangements will ensure that funding will have been set aside by the time the benefits come to be paid.

	2013/14 £000s	2012/13 £000s
Balance at 1 April	29,659	24,983
Actuarial gains or losses on pensions assets and liabilities	(3,529)	4,410
Reversal of items relating to retirement benefits debited or credited to the Surplus or Deficit on the Provision of Services in the Comprehensive Income and Expenditure Statement	2,971	1,857
Employer's pensions contributions and direct payments to pensioners payable in the year	(1,833)	(1,592)
Balance at 31 March	27,268	29,659

# Note 25.4: Movement in Collection Fund Adjustment Account

The Collection Fund Adjustment Account manages the differences arising from the recognition of council tax income in the Comprehensive Income and Expenditure Statement as it falls due from council tax payers compared with the statutory arrangements for paying across amounts to the General Fund from the Collection Fund.

	2013/14 £000s	2012/13 £000s
Balance at 1 April	(106)	(141)
Amount by which council tax income and non domestic rates income credited to the Comprehensive Income and Expenditure Statement is different from council tax income and non domestic rates income calculated for the year in accordance with statutory requirements	670	35
Balance at 31 March	564	(106)
Council Tax National Non Domestic Rates	(169) 733 564	(106) - (106)

# Note 25.5: Movement in Accumulated Absences Adjustment Account

The Accumulated Absences Account absorbs the differences that would otherwise arise on the General Fund Balance from accruing for compensated absences earned but not taken in the year, eg annual leave entitlement carried forward at 31 March. Statutory arrangements require that the impact on the General Fund Balance is neutralised by transfers to or from the Account.

	2013/14 £000s	2012/13 £000s
Balance at 1 April	144	135
Amount by which officer remuneration charged to the Comprehensive Income and Expenditure Statement on an accruals basis is different from remuneration chargeable in the year in accordance with statutory requirements	(3)	9
Balance at 31 March	141	144

# Note 26.: Movement in Capital Receipts unapplied

Capital Receipts Unapplied represents the income from the sale of fixed assets that can be used to fund capital expenditure

	2013/14 £000s	2012/13 £000s
Balance at 1 April	(3,036)	(3,358)
Amounts Receivable	(171)	(15)
Applied to finance capital expenditure	1,461	337
Balance at 31 March	(1,746)	(3,036)

# Note 27: Cash Flow Statement - Operating Activities

The cash flows for operating activities include the following items:

2013/14	2012/13
£000s	£000s
Interest received (79)	(106)

# Note 28: Cash Flow Statement - Investing Activities

	2013/14 £000s	2012/13 £000s
Purchase of property, plant and equipment, investment property and intangible assets	1,759	419
Purchase of short-term and long-term investments	1,000	-
Other payments for investing activities	-	-
Proceeds from the sale of property, plant and equipment, investment property and intangible assets	(174)	(16)
Proceeds from short-term and long-term investments	-	(2,750)
Other receipts from investing activities	(512)	(527)
Net cash flows from investing activities	2,073	(2,874)

# Note 29: Cash Flow Statement - Financing Activities

	2013/14 £000s	2012/13 £000s
Other receipts from financing activities Repayments of short- and long-term borrowing Other payments for financing activities	(2) (11)	(384) 14 -
Net cash flows from financing activities	(13)	(370)

#### Note 30: Amounts Reported for Resource Allocation Decisions

The analysis of income and expenditure by service on the face of the Comprehensive Income and Expenditure Statement is that specified by the Best Value Accounting Code of Practice. However, decisions about resource allocation are taken by the Authority's Cabinet on the basis of budget reports analysed across directorates. These reports are prepared on a different basis from the accounting policies used in the financial statements. In particular:

the cost of retirement benefits is based on cash flows (payment of employer's pensions contributions) rather than current service cost of benefits accrued in the year

The income and expenditure of the Council's departments recorded in the budget reports for the year is as follows:

Support service recharges are disclosed net in the expenditure section of the note.

Income and Expenditure 2013/14	Finance & Resources/ Customer Access	Community Services	Environmental Services	Planning / Leisure / Regulatory Client	Corporate / Legal / Bus Trans	Total
	£000s	£000s	£000s	£000s	£000s	£000s
Fees, charges & other service income	(1,151)	(638)	(3,553)	(1,973)	(2,126)	(9,441)
Government grants	(16,294)	(315)	-	(1)	(5)	(16,615)
Total Income	(17,445)	(953)	(3,553)	(1,974)	(2,131)	(26,056)
Employee expenses	809	380	3,386	1,385	3,713	9,673
Other operating expenses	17,580	2,131	2,371	3,120	2,261	27,463
Capital Charges	12	182	637	420	470	1,721
Support Service Recharges	(252)	116	1,023	654	(1,546)	(5)
Total Expenditure	18,149	2,809	7,417	5,579	4,898	38,852
Net Expenditure	704	1,856	3,864	3,605	2,767	12,796

Income and Expenditure 2012/13 Comparative Figures	Finance & Resources/ Customer Access	Community Services	Environmental Services	Planning /Leisure / Regulatory Client	Corporate / Legal / Bus Trans	Total
	£000s	£000s	£000s	£000s	£000s	£000s
Fees, charges & other service income	(1,139)	(630)	(3,140)	(2,057)	(2,105)	(9,071)
Government grants	(20,627)	(382)	(83)	(114)	-	(21,206)
Total Income	(21,766)	(1,012)	(3,223)	(2,171)	(2,105)	(30,277)
Employee expenses	1,002	351	3,260	1,402	3,631	9,646
Other operating expenses	22,072	2,899	2,145	3,191	2,297	32,604
Capital Charges	12	182	708	414	546	1,862
Support Service Recharges	(400)	162	1,077	730	(1,590)	(21)
Total Expenditure	22,686	3,594	7,190	5,737	4,884	44,091
Net Expenditure	920	2,582	3,967	3,566	2,779	13,814

# Reconciliation to Directorate Income and Expenditure to Cost of Services in the Comprehensive Income and Expenditure Statement

This reconciliation shows how the figures in the analysis of directorate income and expenditure relate to the amounts included in the Comprehensive Income and Expenditure Statement.

	2013/14 £000s	2012/13 £000s
Net expenditure in the Directorate Analysis	12,796	13,814
Add services not included in main analysis	30	8
Add amounts not reported to management	(227)	(1,241)
Cost of Services in Comprehensive Income and Expenditure Statement	12,599	12,581

# Note 30.1: Amounts Reported for Resource Allocation Decisions

#### **Reconciliation to Subjective Analysis**

This reconciliation shows how the figures in the analysis of directorate income and expenditure relate to a subjective analysis of the Surplus or Deficit on the Provision of Services included in the Comprehensive Income and Expenditure Statement. Support service recharges are disclosed net in the expenditure section of the note.

2013/14	Directorate Analysis	Not reported to Management	Services not in Analysis	Allocation of recharges	Net Cost of Services	Corporate Amounts	Total
	£000s	£000s	£000s	£000s	£000s	£000s	£000s
Fees, charges & other service income	(9,441)	-	115	25	(9,301)	-	(9,301)
Interest and investment income	-	-			-	(79)	(79)
Trading Services/Investment Properties	-	-	-	-	-	(116)	(116)
Other Income	-	-	-	-	-		-
Income from council tax	-	-			-	(7,430)	(7,430)
Government grants and contributions	(16,615)	-	1	05	(16,614)	(5,101)	(21,715)
Total Income	(26,056)	-	116	25	(25,915)	(12,726)	(38,641)
Employee expenses	9,673	(99)	(3)	454	10,025	-	10,025
Other service expenses	27,463	-	(91)	(479)	26,893	-	26,893
Support Service recharges	(5)	-	(22)	-	(27)	-	(27)
Depreciation, amortisation and impairment	1,721	(128)	31		1,624	-	1,624
Trading Services/Investment Properties		-			-	86	86
Precepts & Levies	-	-	-		-	700	700
Pensions net interest cost plus admin expenses	-	-	-		-	1,233	1,233
Gain or Loss on Disposal of Fixed Assets	-	-			-	(434)	(434)
Total Expenditure	38,852	(227)	(85)	(25)	38,515	1,585	40,100
Surplus or deficit on the provision of services	12,796	(227)	31	-	12,600	(11,141)	1,459

2012/13 Comparative Figures	Directorate Analysis	Not reported to Management	Services not in Analysis	Allocation of recharges	Net Cost of Services	Corporate Amounts	Total
	£000s	£000s	£000s	£000s	£000s	£000s	£000s
Fees, charges & other service income	(9,071)	-	142		(8,929)	-	(8,929)
Interest and investment income	-	-			-	(106)	(106)
Trading Services/Investment Properties	-	-	-	-	-	(142)	(142)
Other Income	-	-	-		-		-
Income from council tax	-	-			-	(7,809)	(7,809)
Government grants and contributions	(21,206)	-	-		(21,206)	(4,396)	(25,602)
Total Income	(30,277)	-	142	-	(30,135)	(12,453)	(42,588)
Employee expenses	9,646	(404)	(2)	423	9,663	-	9,663
Other service expenses	32,604	(837)	(134)	(423)	31,210	-	31,210
Support Service recharges	(21)	-	(23)	-	(44)	-	(44)
Depreciation, amortisation and impairment	1,862	-	25		1,887	-	1,887
Trading Services/Investment Properties					-	135	135
Precepts & Levies	-	-	-		-	670	670
Pensions net interest cost plus admin expenses	-	-	-		-	1,202	1,202
Gain or Loss on Disposal of Fixed Assets	-	-			-	(16)	(16)
Total Expenditure	44,091	(1,241)	(134)	-	42,716	1,991	44,707
Surplus or deficit on the provision of services	13,814	(1,241)	8	-	12,581	(10,462)	2,119

# Note 31: Trading Operations

These are activities of a commercial nature, which are financed substantially by charges made to the recipient of the services

	2013/14	2012/13
External Trading Services	£000s	£000s
Market Services		
Turnover	(97)	(108)
Expenditure	100	100
Profit (-) / Loss Total	3	(8)

Trading operations are incorporated into the Comprehensive Income and Expenditure Statement and are charged as Financing and Investment Income and Expenditure

## Note 32: Publicity

Set out below, under the requirements of Section 5 (1) of the Local Government Act 1986, is the Council's spending on publicity:

	2013/14 £000s	2012/13 £000s
General Advertising	24	18
Recruitment Advertising	3	6
Marketing, Promotion and Publicity	42	35
Total	69	59

## Note 33: Non Distributed Costs

In compliance with the Best Value Accounting Code of Practice specific pension related costs are not recharged to individual services:

	2013/14 £000s	2012/13 £000s
Pensions Past Service Costs Pensions Curtailment Costs Other items not charged to services	67 203 5	91 0 13
Total Non Distributed Costs	275	104

### Note 34: Members' Allowances

In accordance with Regulation the council publishes each year details of the total amount of basic and special responsibility allowances paid to members of Bromsgrove District Council

	2013/14 £000s	2012/13 £000s
Basic Allowance	173	166
Special Allowance	72	74
Expenses including car allowances	14	16
Total	259	256

Members' Allowances are reviewed by an Independent Remuneration Panel. Allowances received for 2013/14 include the basic allowance at £4,326 p.a., plus reimbursement for travel, subsistence and other expenses. Special responsibility allowances are paid to members undertaking specific duties and responsibilities for nominated roles of office (e.g. Council Leader, Deputy Leader and Scrutiny Chairs).

## Note 35: Employee remuneration

#### **Senior Officer Remuneration**

Since 2010/11 the management team has been shared between Bromsgrove District Council and Redditch Borough Council, with each Council charged 50% of the cost of each post.

The remuneration paid to the authority's senior employees is as follows:

This table shows those employed by <u>Bromsgrove District Council.</u> Redditch Borough Council are recharged 50% of their salary and other remuneration.

Post holder title 2013/14	Salary ( fees & allowances)	Expenses Allowance	Total remuneration excl pension contributions	Pension Contributions	2013/14 Total remuneration
Bromsgrove District Council	£	£	£	£	£
Chief Executive	127,500	39	127,539	13,388	140,927
Executive Director of Finance & Resources	92,500	0	92,500	9,712	102,212
Head of Legal & Democratic Services	76,500	0	76,500	8,033	84,533
Total	296,500	39	296,539	31,133	327,672
Share to Redditch - 50%	(148,250)	(20)	(148,270)	(15,566)	(163,836)
Revised Total	148,250	20	148,270	15,566	163,836

Post holder title 2012/13	Salary ( fees & allowances)	Expenses Allowance	Total remuneration excl pension contributions	Pension Contributions	2012/13 Total remuneration
Bromsgrove District Council	£	£	£	£	£
Chief Executive	127,500	19	127,519	13,388	140,907
Executive Director of Finance & Resources	92,500	-	92,500	9,712	102,212
Head of Legal & Democratic Services	76,500	1,269	77,769	8,033	85,801
Total	296,500	1,288	297,788	31,133	328,921
Share to Redditch - 50%	(148,250)	(644)	(148,894)	(15,566)	(164,460)
Revised Total	148,250	644	148,894	15,566	164,460

This table shows those employed by <u>Redditch Borough Council.</u> Bromsgrove District Council are recharged 50% of their salary and other remuneration.

Post holder title 2013/14	Salary ( fees & allowances)	Expenses Allowance	Total remuneration excl pension contributions	Pension Contributions	2013/14 Total remuneration
Redditch Borough Council	£	£	£	£	£
Executive Director of Planning &					
Regeneration, Regulatory & Housing	70,618	-	70,618	7,980	78,598
Executive Director of Leisure, Environmental					
& Community	102,000	-	102,000	11,526	113,526
Total	172,618	0	172,618	19,506	192,124
Share to Bromsgrove - 50%	(86,309)	-	(86,309)	(9,753)	(96,062)
Revised Total	86,309	0	86,309	9,753	96,062

Post holder title 2012/13	Salary ( fees & allowances)	Expenses Allowance	Total remuneration excl pension contributions	Pension Contributions	2012/13 Total remuneration
Redditch Borough Council Executive Director of Planning &	3	3	3	£	3
Regeneration, Regulatory & Housing	92,500	-	92,500	10,452	102,952
Executive Director of Leisure, Environmental & Community	102,000	7	102,007	11,526	113,533
Total	194,500	7	194,507	21,978	216,485
Share to Bromsgrove - 50%	(97,250)	(4)	(97,254)	(10,989)	(108,243)
Revised Total	97,250	4	97,254	10,989	108,243

# Note 35.1: Employee remuneration

#### **Remuneration Bands**

The number of employees whose taxable remuneration, including benefits, redundancy and other severance payments (excluding pension contributions), exceeded £50,000 is shown below, in bands of £5,000 :

Bromsgrove District Council	Number of	Employees
Remuneration Summary Salary Range	2013/14	2012/13
	Council	Council
Over £50,000 and up to £54,999	10	7
Over £55,000 and up to £59,999	1	2
Over £60,000 and up to £64,999	1	1
Over £65,000 and up to £69,999	1	0
Over £70,000 and up to £74,999	0	1
Over £75,000 and up to £79,999	1	2
Over £80,000 and up to £84,999	0	0
Over £85,000 and up to £89,999	1	1
Over £90,000 and up to £94,444	0	0
Over £95,000 and up to £99,999	0	0
Over £100,000 and up to £104,999	0	0
Over £105,000 and up to £109,999	0	0
Over £110,000 and up to £114,999	0	0
Over £115,000 and up to £119,999	0	0
Over £120,999 and up to £124,999	0	0
Tota	I 15	14

The table above shows those employed by Bromsgrove District Council. Redditch Borough Council is recharged 50% of their remuneration costs.

Three of the employees reflected in the above table for 2012/13 & 2011/12 form part of the Worcestershire Enhanced Two Tier shared services and costs are shared by all parties to the joint committee.

Redditch Borough Council	Number of	Employees
Remuneration Summary Salary Range	2013/14	2012/13
	Council	Council
Over £50,000 and up to £54,999	3	1
Over £55,000 and up to £59,999	1	1
Over £60,000 and up to £64,999	2	2
Over £65,000 and up to £69,999	0	1
Over £70,000 and up to £74,999	0	1
Over £75,000 and up to £79,999	3	3
Over £80,000 and up to £84,999	1	0
Over £85,000 and up to £89,999	0	0
Over £90,000 and up to £94,999	0	1
Over £95,000 and up to £99,999	0	0
Over £100,000 and up to £104,999	0	1
Over £105,000 and up to £109,999	0	0
Over £110,000 and up to £114,999	0	0
Over £115,000 and up to £119,999	0	0
Over £120,999 and up to £124,999	0	0
Tota	10	11

The table above shows those employed by Redditch Borough Council. Bromsgrove District Council is recharged 50% of their remuneration costs, with the exception of the Head of Housing Services post which is charged 100% to Redditch Borough Council.

### Note 35.2: Employee remuneration

#### **Termination Benefits/Exit Packages**

The authority terminated the contracts of a number of employees in 2013/14. The total number of exit packages with total cost per band and total cost of the compulsory and other redundancies are set out in the table below:

#### 2013/14

Bromsgrove District Council	Number of Compulsory redundancies	Number of other departures agreed	Total number of exit packages by cost band	Total cost of exit	packages in each Ind
Exit package cost band	2013/14	2013/14	2013/14	201	3/14
(including special payments)				Payments to Officers	Other costs to the council
£0 - £20,000	1	9	10	77,364	13,789
£20,001 - £40,000	0	2	2	26,044	41,044
£40,001 - £60,000	0	1	1	0	43,776
£60,001 - £80,000	0	0	0	0	0
£80,001 - £100,000	0	1	1	23,596	66,793
£100,001 - £150,000	0	0	0	0	0
Total	1	13	14	127,004	165,402

Of the figures above £40,766 has been charged to <u>Redditch Borough Council</u> where officers were made redundant as part of the Authority's Shared Service Agenda. £169,319 relates to officers employed as part of Worcestershire Regulatory Services; Bromsgrove District Council's share amounts to £18,709

The Net therefore charged to Bromsgrove District Council is £82,321

A further £10,549 other costs has been charged to the I&E in 2013/14 relating to the £20,001 to £40,000 band reported in 2012/13. 50% of this additional cost has been charged to Redditch Borough Council.

<u>Redditch Borough</u> Council	Number of Compulsory redundancies	Number of other departures agreed	Total number of exit packages by cost band	Total cost of exit packages in each band	
Exit package cost band	2013/14	2013/14	2013/14	2013/14	
(including special payments)				Payments to Officers	Other costs to the council
£0 - £20,000	3	8	11	37,704	24,576
£20,001 - £40,000	1	2	3	70,195	13,213
£40,001 - £60,000	0	1	1	16,192	36,183
£60,001 - £80,000	0	0	0	0	0
£80,001 - £100,000	0	0	0	0	0
£100,001 - £150,000	0	0	0	0	0
£150,001 - £200,00	1	0	1	39,612	149,895
Total	5	11	16	163,703	223,867

Of the figure above £164,694 has been charged to <u>Bromsgrove District Council</u> where officers were made redundant as part of the Authority's Shared Service Agenda

Bromsgrove District Council	Number of Compulsory redundancies 2012/13	Number of other departures agreed 2012/13	Total number of exit packages by cost band 2012/13	Total cost of exit packages in each band 2012/13	
Exit package cost band (including special payments)	2012/13	2012/13	2012/13	Payments to Officers	Other costs to the council
£0 - £20,000	0	6	6	50,587	13,549
£20,001 - £40,000	0	2	2	27,449	22,155
£40,001 - £60,000	0	1	1	16,167	27,023
£60,001 - £80,000	0	0	0	0	0
£80,001 - £100,000	0	0	0	0	0
£100,001 - £150,000	0	0	0	0	0
Total	0	9	9	94,203	62,727

2012/13

Of the figure above 50% has been charged to <u>Redditch Borough Council</u> as officers were made redundant as part of the Authority's Shared Service Agenda

Redditch Borough Council	Number of Compulsory redundancies 2012/13	Number of other departures agreed 2012/13	Total number of exit packages by cost band 2012/13	Total cost of exit packages in each band 2012/13	
Exit package cost band (including special payments)				Payments to Officers	Other costs to the council
£0 - £20,000	0	16	16	84,158	23,508
£20,001 - £40,000	0	3	3	33,768	34,053
£40,001 - £60,000	0	1	1	0	42,601
£60,001 - £80,000	0	1	1	14,828	52,395
£80,001 - £100,000	0	0	0	0	0
£100,001 - £150,000	0	0	0	0	0
Total	0	21	21	132,754	152,557

Of the figure above 50% has been charged to <u>Bromsgrove District Council</u> as officers were made redundant as part of the Authority's Shared Service Agenda

## Note 36: External Audit Costs

The Authority has incurred the following costs in relation to the audit of the Statement of Accounts, certification of grant claims and statutory inspections and to non-audit services provided by the Authority's external auditors:

Description	2013/14 £000s	2012/13 £000s
Refund from Audit Commission with regard to external audit services	(14)	0
Fees payable to the Audit Commission for the certification of grant claims and NFI	0	10
Fees payable to Grant Thornton with regard to external audit services	64	64
Fees payable to Grant Thornton for the certification of grant claims	13	1
	63	75

#### Note 37: Grant Income

The Authority has received a number of grants, contributions and donations that have yet to be recognised as income as they have conditions attached to them that will require the monies or property to be returned to the giver. The balances at the year-end are as follows:

### **Capital Grants Receipts in Advance**

Capital grants and contributions received where conditions remain outstanding are recognised as Capital Grants Receipts in Advance on the balance sheet. The grants with conditions outstanding at the year end were as follows:

	2013/14 £000s	2012/13 £000s
Other Contributions Liveability Grant	0 0	21 153
Energy Efficiency	17	7
Section 106 Agreements	622_	968
Total	639	1,149

### Note 37: Grant Income

The Council credited the following grants, contributions and donations to the Comprehensive Income and Expenditure Statement.

	2013/14 £000s	2012/13 £000s
Credited to Taxation and Non Specific Grant Income		
Business Rates Income & Expenditure	1,045	0
DCLG Revenue Support Grant/NNDR/other non ringfenced	3,395	4,106
Football Foundation	83	0
Developers S106 Contributions	424	215
DCLG System Updates	0	11
Liveability Grant	153	(18)
WCC - Energy Efficiency	0	33
WCC - Short Breaks	0	20
RIEP	0	9
Other Capital Contributions	41	20
Total	5,141	4,396

Credited to Services		
DWP Housing Benefit Subsidy	15,616	19,913
DWP Housing Benefit Admin	388	417
DWP Housing Benefit Reform	21	0
DWP Homeworking/Document Imaging	0	21
DWP Welfare Reform	0	11
DWP SHBE	0	13
DWP Local Authority Data Sharing	17	0
DWP Discretionary Housing	69	27
DCLG New Burdens	42	9
DCLG Business Rates Deferral Scheme	0	3
DCLG NNDR Cost of Collection	125	124
DFG (Refcus)	315	382
Town Centre (Refcus)	0	62
Localised Council Tax	0	84
PCT Health & Well Being	0	0
Heritage Lottery Funding	73	35
Hereford & Worcester Sports Partnership	2	0
Worcestershire County Council - Sports Partnership	1	0
Worcestershire County Council - Essential Living Fund	94	0
Worcestershire County Council - Recycling/Incentive	79	83
DEFRA Air Pollution	0	16
Community Right to Challenge	9	0
Assets Community Value	8	5
Other	4	0
Total	16,863	21,205

## Note 38: Related Parties

The Council is required to disclose material transactions with related parties – bodies or individuals that have the potential to control or influence the Council or to be controlled or influenced by the Council. Disclosure of these transactions allows readers to assess the extent to which the Council might have been constrained in its ability to operate independently or might have secured the ability to limit another party's ability to bargain freely with the Council.

## Central Government

Central government has effective control over the general operations of the Council – it is responsible for providing the statutory framework within which the Council operates, provides the majority of its funding in the form of grants and prescribes the terms of many of the transactions that the Council has with other parties (eg Council tax bills, housing benefits). Grants received from government departments are set out in the subjective analysis in Note 11 and in detail in Note 37.

## Members

Members of the Council have direct control over the Council's financial and operating policies. The total of members allowances paid in 2013/14 is shown in Note 34. The Council maintains a register of Councillors interests that is regularly updated and available for public inspection.

During 2013/14, many Bromsgrove District Councillors were also County Councillors and/or elected members of town and parish councils. The Council also has member representatives on various outside bodies, including Bromsgrove Arts Centre Trust and Bromsgrove District Housing Trust. Members also represent the Council on the Worcestershire Regulatory Shared Service Joint Committee.

The Council has paid a grant to Bromsgrove Arts Centre Trust of £120k. The council has entered into a contract with Bromsgrove District Housing Association for the provision of homelessness services and is also part of the Worcestershire wide choice based lettings housing allocations service.

## Officers

All Senior Officers have been requested to confirm if they or their direct family have any related parties, all have confirmed that this is not the case. However, Bromsgrove District Council and Redditch Borough Council do operate a shared senior management structure where Officers work at both Councils, payments to Officers are detailed at Note 35.

## Entities Controlled or Significantly Influenced by the Council

The Council is a partner in the Worcestershire Regulatory Shared Service Joint Committee, this partnership is a jointly controlled operation. The Council is also party to the Internal Audit Shared Service provided under an SLA arrangement by Worcester City Council, shared services with Wyre Forest District Council for Markets, Economic Development and Building Control and Wychavon for the operation of car park services. The Council also has various shared services with Redditch Borough Council.

As host of the Worcester Regulatory Shared Service the council received £609k from Malvern Hills District Council, £543k from Wyre Forest District Council, £846k from Wychavon District Council, £605k Worcester City Council, £1,551k Worcester County Council, £606k from Redditch Borough Council. At 31 March 2014 the following amounts were owed to partners of the shared service:

	£000
Worcester City Council	112
Redditch Borough Council	42
Wychavon District council	38
Wyre Forest District Council	38
Malvern Hills District Council	31
Worcester County Council	227

The following amounts were owed to Bromsgrove for hosting the shared service:

	£000
Worcester City Council	45
Redditch Borough Council	33
Wychavon District council	53
Wyre Forest District Council	32
Malvern Hills District Council	32
Worcester County Council	96

As part of shared services with Redditch Borough Council, Bromsgrove District Council has paid £2,889k for services hosted by Redditch and received £2,691k for services hosted by Bromsgrove District Council. As at 31 March 2014 £680k was owed to Redditch for services provided by them and £759k owed by them for services provided by Bromsgrove District Council.

A shared service arrangement has also been setup between the council, Redditch Borough Council and Wyre Forest for the provision of Building Control, the receipts from Wyre Forest for this service is £161k.

The Council has also been involved in shared service arrangements for Markets, Economic Development and Land Drainage with Wyre Forest District Council as the host, the Council has paid £205k to Wyre Forest for services hosted by them.

For the provision of Car Park Services the Council paid £205k to Wychavon District Council.

Under the Internal Audit Shared Service the Council paid £62k to Worcester City Council.

## Note 39: Leases

## **Operating leases**

## Council as lessee

Operating leases are used as a means of replacing vehicles and equipment that are relatively low cost and are not considered to be finance leases. The Council has acquired a variety of assets such as vehicles, office equipment and land and buildings by way of operating lease agreements. One of these is the lease of Wyatt House for use by Worcestershire Regulatory services. The rentals on these leases have been charged to the I&E Account when payable. The amount paid under the arrangements in 2013/14 was £77k (2012/13 £77k). Future commitments under these existing leases are:

Future minimum lease payments due	2013/14	2012/13
	£000s	£000s
Not later than one year	13	14
Later than one year & not later than five years	36	50
Later than five years	15	23
	64	87

## Council as lessor

The Council leases out Land and Buildings on operating leases these include industrial properties, Sanders Park Café and The Victoria Ground. The income for these have been credited to the I&E. The amounts received in 2012/2013 were £42k.

Future minimum lease payments receivable	2013/14	2012/13
	£000s	£000s
Not later than one year	42	38
Later than one year & not later than five years	103	115
Later than five years	268	294
	413	447

The councils operating lease agreements do not contain any contingent rent clauses. None of the operating lease agreements contain renewal or purchase options or escalation clauses or any restrictions regarding further leasing or additional debt.

# **Financial Instruments Notes**

The definition of a financial instrument is "Any contract that gives rise to a financial asset of one entity and a financial liability or equity instrument of another entity". Further details regarding the classification of financial instruments may be found in the section on accounting policies.

# Note 40: Financial Instruments Balances

The following categories of financial instrument are carried in the Balance Sheet; all balances are current:

	Current	
	31 March 2014 £000s	31 March 2013 £000s
Investments		
Loans and receivables (principal) reflected as short term investments in the balance sheet	1,000	0
Loans and receivables (principal) reflected as cash/cash equivalents in the balance sheet	9,000	10,800
Total investments	10,000	10,800
Debtors		
Loans and receivables	2,820	2,274
Total included in debtors	2,820	2,274
Borrowings		
Financial liabilities (principal)	(80)	(69)
Financial liabilities reflected as part of cash/cash equivalents in the balance sheet	(331)	(241)
Total included in borrowings	(411)	(310)
Creditors		
Financial liabilities carried at contract amount	(3,885)	(3,286)
Total creditors	(3,885)	(3,286)

The Council's portfolio of investments consists of fixed term deposits. Term deposits are classed as "Loans and Receivables" and are measured at amortised cost. This form of measurement does not change the amount of cash received under the investment. Short term debtors and creditors are carried at cost as this is a fair approximation of their value. Balances in call accounts are shown under "cash and cash equivalents" in the Balance Sheet, as they represent highly liquid investments that are readily convertible to known amounts of cash, with an insignificant risk of changes in value.

## Fair Values of Assets and Liabilities

Financial liabilities, financial assets represented by loans and receivables and long-term debtors and creditors are carried in the Balance Sheet at amortised cost. Short-term debtors and creditors are carried at cost as this is a fair approximation of their value.

# Note 41: Income, Expense, Gains and Losses

The total interest and investment income relates to the interest received from the temporary investment of surplus revenue and capital balances.

# Note 42: Short Term Investments

	31 March 2014 £000s	31 March 2013 £000s
Nationwide Building Society	1,000 1,000	-

Amounts lodged in bank call accounts, available with immediate access without penalty, are reflected as cash and cash equivalents on the balance sheet

# Note 43: Short Term Borrowing

3	81 March 2014	31 March 2013
	£000s	£000s
Loan repayments within one year:		
Obligations under finance leases	0	-
Salix energy efficiency loan	(5)	(14)
Parish loans repayable on demand	(75)	(55)
	(80)	(69)

These amounts are also reflected in the borrowings section of financial instruments balances.

# Note 44: Nature and Extent of Risks arising from financial instruments

The Council is exposed to the following risks in its dealings with financial instruments:

Credit risk – the possibility that other parties might fail to pay amounts due to the Council

 $\cdot$  Liquidity risk – the possibility that the Council might not have funds available to meet its comm payments

• Market risk – the possibility that financial loss might arise for the Council as a result of changes ir as interest rates and stock market movements.

## **Overall Procedures for Managing Risk**

The Council's overall risk management programme focuses on the unpredictability of financial marke minimise potential adverse effects by implementing procedures and restrictions. The procedures for ri are through a legal framework and associated regulations. These require the Council to comply Prudential Code and the CIPFA Treasury Management Code of Practice. The Council manages risk ways:

- By formally adopting the Code of Practice
- By approving annually in advance prudential indicators for the following three years limiting:
  - o The Council's overall borrowing
  - o Its maximum and minimum exposures to fixed and variable rates
  - o Its maximum and minimum for exposures to the maturity structure of its debt
  - o Its maximum annual exposures to investments maturing beyond a year

• By approving an investment strategy for the forthcoming year setting out its criteria for bot selecting investment counterparts in compliance with Government Guidance.

The Council's Treasury Management Strategy and Prudential Indicators are approved by Cabinet ann start of the year to which they relate. This document outlines the detailed approach to managing risk Council's treasury activity and any financial instrument exposure. Actual performance is reported quarter

The Council maintains written principles for overall risk management through its Treasury Management

## Credit Risk

Credit risk arises from deposits with banks and financial institutions, as well as credit exposures customers. Credit risk is minimised by use of a specified list of investment counterparty criteria an amount invested with each institution. The Council receives credit rating details from its Treasury Mana on a daily basis and any counterparty falling below the criteria is removed from the list.

The Council does not generally allow credit for its trade debtors. An aged analysis of the Council' balances at 31 March is shown in the table below:

	31 March 2014 £000s	31 March 2013 £000s
Less than 3 months	609	585
Three to six months	9	44
Six months to one year	32	7
More than one year	15	17

Total	665	653

The Council determines appropriate provisions for bad and doubtful debts based on the aged analysis. not had and does not expect any default losses by any of its counterparties in relation to investments.

Due to market conditions the Council has reduced its credit risk for all new investments by only investir rated instruments and has shortened the allowable length of investments in order to reduce risk.

The credit criteria in respect of financial assets managed in-house by the Council were as detailed below

•••	Minimum Criteria (Fitch ratings)	Maximum Inves
Term Deposits	Long Term: A-	£3 million
Deposits with Debt Management Account – Deposit Facility (DMADF)		£no upper limit *

\* Investments with the DMADF are guaranteed by HM Treasury. Following advice from the Council's tr from a credit perspective no upper limit was imposed on investments with the DMADF.

Fitch Ratings is an international credit rating agency (one of three nationally recognised rating age Moody's and Standard & Poor's). Fitch Rating's long-term credit ratings are set up along a scale from '4 'AAA' designates the best quality companies, reliable and stable through to 'D' where the company bigations and Fitch believes that it will generally default on all or most of its obligations. Fitch's sb indicate the potential level of default within a 12 month period. F1+ is the best quality grade, indicati strong capacity of obligor to meet its financial commitment.

The following analysis summarises the Council's exposure at the balance sheet date based on Fitch radeposit.

## Short term investments (financial instruments balance)

	Short Term Rating	Long Term Rating	Balance Invested 31 Mar 14 £000
UK Banks/Building Societies – Term Deposits	F1	A	1,000
Total UK Banks - Investments			1,000

\* These investments relate mainly to UK Treasury Gilts and Bonds issued by multilateral development the Council's investment criteria.

## Liquidity Risk

The Council's financial plans ensure sufficient monies are raised to cover annual expenditure and that as needed. In the event of an unexpected cash requirement the Council has ready access to borrowing day cash flow needs. There is therefore no significant liquidity risk.

## Market Risk

## 1. Interest rate risk

The Council is exposed to risk in terms of its exposure to interest rate movements on its investments a has a number of strategies for managing interest rate risk and these are addressed in the Treasu Strategy. In addition during periods of falling interest rates and where economic circumstances make treasury management team may take fixed rate investments for longer periods to secure better long term

Movements in interest rates have a complex impact on the authority. For instance, a rise in interest rates following effects:

- Borrowings at variable rates the interest expense charged to the Income and Expenditure Accou
- · Investments at variable rates the interest income credited to the Income and Expenditure Accour
- · Investments at fixed rates the fair value of the assets will fall

## 2. Price Risk

The Council, excluding its exposure to the pension fund, does not generally invest in equity shares.

itments to make

1 such measures

ets and seeks to isk management with the CIPFA in the following

th investing and

ually prior to the in relation to the 'ly to Members.

Practices.

to the Council's d by limiting the gement advisers

's sundry debtor

The Council has

ng in the highest

v for 2013/14:



easury advisors,

AAY to 'D' where AAA' to 'D' where has defaulted on hort term ratings ing exceptionally

atings at point of

Balance			
Invested 31 Mar			
13			
£000			
-			
_			

banks matching

cash is available g to cover day to

nd borrowings. It rry Management it favourable the n returns.

s would have the

nt will rise

nt will rise

## Note 45: Defined Benefit Pension Schemes

#### Participation in Pension Schemes

As part of the terms and conditions of employment of its officers, the Authority makes contributions towards the cost of post employm Although these benefits will not actually be payable until employees retire, the Authority has a commitment to make the payments that disclosed at the time that employees earn their future entitlement.

The council participates in the Local Government Pension Scheme which is administered by Worcestershire County Council. This benefit scheme meaning the retirement benefits are determined independently of the investments of the fund and the Council has an make contributions where assets are insufficient to meet employee benefits. This is a funded scheme, meaning both the Council and pay contributions into the fund, calculated at a level intended to balance the pension's liabilities with investment assets.

The principal risks to the Council of the scheme are the longevity assumptions, statutory changes to the scheme, structural changes to (i.e. large-scale withdrawals from the scheme), changes to inflation, bond yield and the performance of the equity investments held in These are mitigated to a certain extent by the statutory requirements to charge to the General Fund the amounts required by statute *a* the Statement of Accounting Policies.

#### **Transactions Relating to Post-employment Benefits**

IAS19 requires us to recognise the cost of retirement benefits in the reported cost of services when the employees earn the benefits when the benefits are eventually paid as pensions.

However, the charge we are required to make against council tax is based on the cash payable in the year, so the real cost of retiremereversed out of the General Fund via the Movement in Reserves Statement.

Worcestershire Regulatory Shared Services is a Jointly Controlled Operation and accordingly the Council accounts for its share of expenditure and its share of assets and liabilities in relation to the pension scheme for the joint committee. The shared service comm June 2010.

The following transactions have been made in the Comprehensive Income and Expenditure Account and Statement and the General F via the Movement in Reserves Statement during the year:

	2013/14 £000s	2013/14 £000s	2012/13 £000s
Comprehensive Income and Expenditure Statement	Excl Joint Committee	Incl Joint Committee	Excl Joint Committee
Cost of Services:			
<ul> <li>Current Service cost</li> <li>Past Service gain</li> <li>Curtailment and Settlements</li> </ul>	1,398 - 268	1,468 - 270	1,031 - 83
Other Operating Expenditure: • Pension Administration Costs	24	25	17
Financing and Investment Income and Expenditure			
<ul> <li>Net Interest Expense</li> <li>Expected return on scheme assets</li> </ul>	1,198	1,208	1,178
Total Post Employment Benefit Charged to the Surplus or Deficit on the Provision of Services	2,888	2,971	2,309

### Other Post Employment Benefit Charged to the Comprehensive Income and Expenditure Statement

Remeasurement of the net defined benefit liability comprising: Return on plan assets (excluding the amount included in the net interest expense)	(2,262)	(1,924)	(3,593)
Remeasurements (Liabiities)	( , ,		7,391
Actuarial gains and losses arising on changes in demographic assumptions Actuarial gains and losses arising on changes in financial	444	461	7,001
assumptions	(4,637)	(4,748)	
Experience (gains)/losses on liabilities	2,758	2,681	
Total remeasurements included in Other Comprehensive Income & Expenditure			
	(3,697)	(3,530)	3,798
Total Post Employment Benefit Charged to the Comprehensive Income and Expenditure Statement	(809)	(559)	6,107
Movement in Reserves Statement			
<ul> <li>Reversal of net charges made to the Surplus or Deficit</li> <li>for the Provision of Services for post employment benefits in accordance with the Code</li> </ul>	(2,888)	(2,971)	(2,309)
for the Provision of Services for post employment	(2,888)	(2,971)	(2,309)
<ul> <li>for the Provision of Services for post employment benefits in accordance with the Code</li> </ul>	(2,888) <b>1,792</b>	(2,971) <b>1,833</b>	(2,309)
<ul> <li>for the Provision of Services for post employment benefits in accordance with the Code</li> <li>Actual amount charged against the General Fund Balance for pensions in the year:</li> </ul>		<u> </u>	
<ul> <li>for the Provision of Services for post employment benefits in accordance with the Code</li> <li>Actual amount charged against the General Fund Balance for pensions in the year:</li> </ul>		<u> </u>	

## Pension Assets and Liabilities Recognised in the Balance Sheet

The amount included in the Balance Sheet arising from the authority's obligation in respect of its defined benefit plan is as follows:

	Local Government Pension Scheme (including share of Joint Committee)		Discretionary Benefits Arrangements		Total re Balanc	
	2012/13 £000	2013/14 £000	2012/13 £000	2013/14 £000	2012/13 £000	
Present value of the defined benefit	71,172	72,133	2,029	1,952	73,201	
Fair value of plan assets	-43,542	-46,817	0	0	-43,542	
Sub-total	27,630	25,316	2,029	1,952	29,659	
Other movements in the liability (asset)	-		-			
Net liability arising from defined benefit obligation	27,630	25,316	2,029	1,952	29,659	

## Reconciliation of present value of the scheme liabilities

	Discretionary 80003 Benefits Only 8003	All Benefits Excl Joint Committee	All Benefits All Benefits 30003 Committee Comm	Discretionary 8003 Benefits Only 8003	All Benefits Excl Joint Committee
Opening balance at 1 April	(2,029)	(70,786)	(73,201)	(1,924)	(61,559)
Current Service Cost Interest Cost Contributions by scheme participants Remeasurement gain/(loss) - Experience gain/Loss	(1)010) (82) 0 (13)	(1,398) (2,927) (399) (2,758)	(1,468) (3,032) (419) (2,681)	(1,021) - (91) -	(1,031) (2,961) (395)
<ul> <li>Actuarial gains/losses arising from changes in demographic assumptions</li> </ul>	(9)	(444)	(461)		
- Actuarial gains/losses arising from changes in financial assumptions Remeasurements Benefits paid	44 137	4,637 2,663	4,748	(149) 135	(7,391) 2,634
Past service cost	0	(67)	(67)	-	-
Curtailments Closing balance at 31 March	0 (1,952)	(201) (71,680)	(203) (74,059)	0 (2,029)	(83) (70,786)

### Reconciliation of the movements in the Fair Value of the Scheme Assets

	2013/14	2013/14	2012/13
	£000s	£000s	£000s
	Excl Joint	Incl Joint	Excl Joint
	Committee	Committee	Committee
Opening balance at 1 April	41,374	43,542	36,710
Interest Income	1,729	1,824	1,783
Remeasurements	2,262	1,924	3,593
Employer contributions	1,792	1,833	1,544
Contributions by scheme participants	399	419	395
Benefits paid	(2,663)	(2,725)	(2,634)
Administration Expenses	<u>(24)</u>	(25)	<u>(17)</u>
Closing balance at 31 March	44,869	<b>46,792</b>	41,374
Net Pensions Liability	(26,811)	(27,267)	(29,412)

ent benefits. needs to be

is a defined obligation to d employees

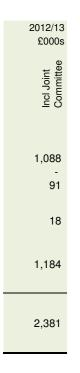
the scheme the scheme. Is detailed in

3 rather than

nt benefits is

income and nenced on 1

und Balance






(2,381)

1,591

flected in ce Sheet	
2013/14 £000	
74,085	
-46,817	
27,208	
27,268	



38,584 1,879 3,775 1,591 416 (2,685) (18) 43,542	2012/13 £000s
1,879 3,775 1,591 416 (2,685) (18)	Incl Joint Committee
43,542	1,879 3,775 1,591 416 (2,685)
	43,542

(29,659)

### Note 45: Defined Benefit Pension Schemes

Local Government Pension Scheme Assets Comprised:

	Fair value of scheme assets (excl Joint Committee)		
	2013/14 £0	2012/13 £000	
Cash and cash equivalents	1047	1502	
Equity instruments: <i>By type</i>			
- UK quoted	11,630	10,270	
<ul> <li>Overseas quoted</li> </ul>	16,164	16,023	
<ul> <li>PIV UK Managed Funds</li> </ul>	5,253	4,637	
<ul> <li>PV UK Managed Funds (Overseas equities</li> </ul>	7,678	5,672	
- PIV Overseas Managed Funds	269	662	
Sub-total equity	40,994	37,264	
Bonds:			
By sector			
- Corporate	2,828	2,608	
- Government			
Sub-total bonds	2,828	2,608	
Total assets	44,869	41,374	

#### **Basis for Estimating Assets and Liabilities**

Liabilities have been assessed on an actuarial basis using the projected unit credit method, an estimate of the pensions that will be payable in future years dependent on assumptions including mortality rates and salary levels. Both the Local Government Pension Scheme and discretionary benefits liabilities have been estimated by Mercers, an independent firm of actuaries. The last full valuation of the scheme was as at 31 March 2013.

The principal assumptions used by the actuary have been:

	2013/14	2012/13
Long-term expected rate of return on assets in the scheme:		
Equity investments	7.0%	7.0%
Gilts	3.4%	2.8%
Bonds	4.3%	3.9%
Property	6.2%	5.7%
Cash/Liquidity	0.5%	0.5%
Oasivelquidity	0.070	0.070
Mortality assumptions:		
Longevity at 65 for current pensioners:		
Men	23.3	22.5
		-
Women	25.7	25.0
Longevity at 65 for future pensioners:		
Men	25.5	24.3
Women	28.0	27.0
Other assumptions:		
Rate of inflation (CPI)	2.4%	2.4%
Rate of increase in salaries	3.9%	3.9%
Rate of increase in pensions	2.4%	2.4%
Rate for discounting scheme liabilities	4.4%	4.2%
Take-up of option to convert annual pension into retirement lump sum	n/a	50.0%
		00.070

The estimation of the defined benefit obligations is sensitive to the actuarial assumptions set out in the table above. The sensitivity analyses below have been determined based on reasonably possible changes of the assumptions occurring at the end of the reporting period and assumes for each change that the assumption analysed changes while all the other assumptions remain constant. The assumptions in longevity, for example, assume that life expectancy increases or decreases for men and women. In practice, this is unlikely to occur, and changes in some of the assumptions may be interrelated. The estimations in the sensitivity analysis have followed the accounting policies for the scheme, i.e. on an actuarial basis using the projected unit credit method. The methods and types of assumptions used in preparing the sensitivity analysis below did not change from those used in the previous period.

#### Impact on the Defined Benefit Obligation in the Scheme

	Increase in Assumption £000
Longevity (increase or decrease in 1 year)	1400
Rate of inflation (increase or decrease by 0.1%)	1288
Rate of increase in salaries (increase or decrease by 0.1%)	257
Rate of discounting scheme liabilities (increase or decrease by 0.1%)	-1266

#### Impact on the Council's Cash Flows

The objectives of the scheme are to keep employers' contributions at as constant a rate as possible. The County Council has agreed a strategy with the scheme's actuary to achieve a funding level of 100% over the next 21 years. Funding levels are monitored on an annual basis. The next triennial valuation is due to be completed on 31 March 2016.

The scheme will need to take account of the national changes to the scheme under the Public Pensions Services Act 2013. Under the Act, the Local Government Pension Scheme in England and Wales and the other main existing public services schemes may not provide benefits in relation to service after 31 March 2014 (or service after 31 March 2015 for other main exisiting public service pension schemes in England and Wales). The Act provides for scheme regulations to be made within a common framework, to establish new career average revlaued earnings schemes to pay pensions and other benefits to certain public servants.

Expected contributions to the scheme in 2014/15 amount to £1.813 million.

The weighted average duration of the defined benefit obligation for scheme members is 18 years for 2013/14.

#### Pension Liability Relating to Shared Services

The Regulatory Services function is governed by a Joint Committee hosted by Bromsgrove District Council, all of the partners (Malvern Hills District Council, Redditch Borough Council, Wyre Forest District Council, Wychavon District Council, Worcester City Council and Worcestershire County Council) transferred their staff into the Host on a fully funded basis for pension's purchases. The shared services were admitted to the pension fund as a ghost admitted body, as such any liability or surplus that accrues is the responsibility of the partners to the shared service.

The table below shows the overall position of the admitted body together with the Council's share as defined by the partnership legal agreement.

	31 March 2014 £'000
Present Value of Liabilities Fair Value of Assets	(21,545) 17,397
Deficit in scheme	(4,148)
Bromsgrove District Council Share (11.05%)	(458)

#### Note 46: Prior Year Adjustments

#### IAS 19 Change to Accounting Standards

There have been several significant changes in relation to the international reporting standard IAS19 Employee Benefits. This has resulted in changes to the accounting treatment for financial years starting on or after 1 January 2013. In order to be consistent the 2012/13 comparative figures have been restated in line with these changes. The main changes are as follows:

• Expected Return on Assets

This is in relation to the return on pension scheme assets such as those held by Worcestershire County Council Pension Fund. Advance credit for anticipated outperformance of return seeking assets (such as quities) is no longer permitted by IAS19. This has been replaced with an equivalent figure calculated using a discount rate (as opposed to using expected return on assets assumptions).

Asset Disclosures

IAS19 requires a more detailed breakdown of the Pension fund assets. The value of the assets broken down into different classes that distinguish between the nature and riak now need to be diclosed. A further breakdown is also needed showing those assets which have a quoted market price and those which do not.

#### Comprehensive Income and Expenditure Statement

	2012/13 Net Expenditure	IAS19 Pensions Restatement	Restated 2012/13 Net Expenditure
	£'000	£'000	£'000
Cost Of Services	12,556	26	12,582
Other Operating Expenditure	655	17	672
Financing and Investment Income and Expenditure	591	480	1,071
Taxation and Non-Specific Grant Income & Expenditure	(12,205)	1	(12,205)
(Surplus) or Deficit on Provision of Services (Surplus) or deficit on revaluation of property, plant & equipment assets	1,597	523	2,120
Remeasurements of the net defined pension liability	4,410	(523)	3,887
Other Comprehensive Income and Expenditure	4,410	(523)	3,887
Total Comprehensive Income and Expenditure	6,007	-	6,007

### 2012/13 Statement of Accounts

Balance at 1 April 2012	Notes	End Balance <b>50003</b> <b>581</b>	80003 80003 80005 80005 80005 80005 80005	Capital S0003 S0003 Receipts Reserve	0000 Capital Grants 0000 Capital Grants	8 ୧୦୦୫ ଜୁନ୍ମ Reserves	soros 8 Reserves 9 Reserves	Total Total Authority 80003 \$Single Entity
Movement in reserves during 2012/13 Surplus or (deficit) on provision of services		(1,597)	-	-	-	(1,597)	-	(1,597)
Other Comprehensive Income and Expenditure		-	-	-	-	-	(4,410)	(4,410)
Total Comprehensive Income and Expenditure	-	( 1,597)	-	-	-	(1,597)	(4,410)	(6,007)
Adjustments between accounting basis & funding basis under regulations		2,023	-	(322)	21	1,722	( 1,722)	-
Net Increase/Decrease before Transfers to Earmarked Reserves		426	-	(322)	21	125	(6,132)	(6,007)
Transfers to/from Earmarked Reserves	_	87	( 87)	-	-	-	-	-
Increase/(Decrease) in Year	_	513	(87)	(322)	21	125	(6,132)	(6,007)
Balance at 31 March 2013 carried forward		3,094	1,993	3,036	36	8,159	3,094	11,253

#### **IAS19** Pensions restatement

Balance at 1 April 2012	- sonce	- sonos sonos sonos sonos	Capital Capital 9007 Receipts 9 Reserve	<ul> <li>Capital Grants</li> <li>So Unapplied</li> </ul>	ය 00 Total Usable ගී Reserves	ය රට Unusable ග Reserves	Total Authority 8 Reserves - 8 Single Entity
Movement in reserves during 2012/13 Surplus or (deficit) on provision of services	(523)	-	-	-	(523)	-	(523)
Other Comprehensive Income and Expenditure	-	-	-	-	-	523	523
Total Comprehensive Income and Expenditure	( 523)	-	-	-	(523)	523	-
Adjustments between accounting basis & funding basis under regulations	523	-	-	-	523	( 523)	-
Net Increase/Decrease before Transfers to Earmarked Reserves	0	-	-	-	-	-	-
Transfers to/from Earmarked Reserves Increase/(Decrease) in Year		-		-	-	-	-
Balance at 31 March 2013 carried forward	-	-	-	-	-	-	-

#### Restated 2012/13

Balance at 1 April 2012 Movement in reserves during 2012/13	Eund Balance <b>5000</b> % <b>5000</b> % <b>5000</b> %	60003 60003 60005 60005 60005 60005 6005 6	Capital S0003 S0003 Seserve Serve	<b>51</b> <b>52</b> <b>52</b> <b>53</b> <b>53</b> <b>53</b> <b>53</b> <b>54</b> <b>54</b> <b>54</b> <b>55</b> <b>55</b> <b>55</b> <b>55</b> <b>55</b>	8 8 8 8 8 8 8 8 8 8 8 8 8 8 8 8 8 8 8	8 8 8 8 8 8 8 9 9 9 9 9 9 9 9 9 9 9 9 9	Total Total Authority 95'21 8 Single Entity
Surplus or (deficit) on provision of services	(2,120)	-	-	-	(2,120)	-	(2,120)
Other Comprehensive Income and Expenditure	-	-	-	-	-	(3,887)	(3,887)
Total Comprehensive Income and Expenditure	( 2,120)	-	-	-	(2,120)	(3,887)	(6,007)
Adjustments between accounting basis & funding basis under regulations	2,546	-	(322)	21	2,245	( 2,245)	-
Net Increase/Decrease before Transfers to Earmarked Reserves	426	-	(322)	21	125	(6,132)	(6,007)
Transfers to/from Earmarked Reserves	87	( 87)	-	-	-	-	-
Increase/(Decrease) in Year	513	(87)	(322)	21	125	(6,132)	(6,007)
Balance at 31 March 2013 carried forward	3,094	1,993	3,036	36	8,159	3,094	11,253

## 2012/13 Statement of Accounts

N Balance at 1 April 2012	Notes	General Fund s0003 Balance <b>5.581</b>	Earmarked GF 9000 <del>3</del> Reserves <b>080'5</b>	Capital Receipts sooo <del>3</del> Reserve <b>3'328</b>	51 Sono <del>3</del> Sonotal Grants So Unapplied	able 8003 Total Usable 8038 8034	nunsable Booos 8'0008	Total Authority 50003 Reserves - 5025'12
Movement in reserves during		,	,	,		,	,	,
2012/13 Surplus or (deficit) on provision of services		(1,597)	-	-	-	(1,597)	-	(1,597)
Other Comprehensive Income and Expenditure		-	-	-	-	-	(4,410)	(4,410)
Total Comprehensive Income and Expenditure		( 1,597)	-	-	-	(1,597)	(4,410)	(6,007)
Adjustments between accounting basis & funding basis under regulations		2,023	-	(322)	21	1,722	( 1,722)	-
Net Increase/Decrease before Transfers to Earmarked Reserves		426	-	(322)	21	125	(6,132)	(6,007)
Transfers to/from Earmarked Reserves		87	( 87)	-	-	-	-	-
Increase/(Decrease) in Year		513	(87)	(322)	21	125	(6,132)	(6,007)
Balance at 31 March 2013 carried forward		3,094	1,993	3,036	36	8,159	3,094	11,253

## **IAS19** Pensions restatement

	General Fund sooo <del>3</del> Balance	Earmarked GF Reserves	Capital Receipts Reserve	Capital Grants 0 Unapplied	Total Usable Reserves	Unusable Reserves	Total Authority Reserves - single Entity
Balance at 1 April 2012	-	-	-	-	-	-	-
Movement in reserves during 2012/13							
Surplus or (deficit) on provision of services	(523)	-	-	-	(523)	-	(523)
Other Comprehensive Income and Expenditure	-	-	-	-	-	523	523
Total Comprehensive Income and Expenditure	( 523)	-	-	-	(523)	523	-
Adjustments between accounting basis & funding basis under regulations	523	-	-	-	523	( 523)	-
Net Increase/Decrease before Transfers to Earmarked Reserves	0	-	-	-	-	-	-
Transfers to/from Earmarked Reserves	-	-	-	-	-	-	-
Increase/(Decrease) in Year	-	-	-	-	-	-	-
Balance at 31 March 2013 carried forward	-	-	-	-	-	-	-

## 2012/13 Statement of Accounts

## Restated 2012/13

Balance at 1 April 2012	General Fund Balance 5000s 5022	Earmarked GF soooc <b>8000</b> <b>8000</b> <b>8000</b>	Capital Capital Receipts S0003 Reserve 8 <b>222</b>	Capital Grants 90000 51 00000 51 00000 51	a Total Usable 50003 Reserves 8'034	entra Base Base Sooos 9,226	Total Authority Reserves - Single Entity
Movement in reserves during 2012/13							
Surplus or (deficit) on provision of services	(2,120)	-	-	-	(2,120)	-	(2,120)
Other Comprehensive Income and Expenditure	-	-	-	-	-	(3,887)	(3,887)
Total Comprehensive Income and Expenditure	( 2,120)	-	-	-	(2,120)	(3,887)	(6,007)
Adjustments between accounting basis & funding basis under regulations	2,546	-	(322)	21	2,245	( 2,245)	-
Net Increase/Decrease before Transfers to Earmarked Reserves	426	-	(322)	21	125	(6,132)	(6,007)
Transfers to/from Earmarked Reserves	87	( 87)	-	-	-	-	-
Increase/(Decrease) in Year	513	(87)	(322)	21	125	(6,132)	(6,007)
Balance at 31 March 2013 carried forward	3,094	1,993	3,036	36	8,159	3,094	11,253

# Note 46: Contingent Liabilities

## Personal Search Fees

A group of Property Search Companies are seeking to claim refunds of fees paid to the Council to acc data. Proceedings have not yet been issued. The Council has been informed that the value of those cli £93,712.98 plus interest and costs. The claimants have also intimated that they may bring a claim agair Welsh local authorities for alleged anti-competitive behaviour. It is not clear what the value of any such against the Council. It is possible that additional claimants may come forward to submit claims for refunbeen intimated at present. An amount has been set aside within earmarked reserves in relation to this m

## National Non Domestic Rates Potential Appeals

The Local Government Finance Act 2012 introduced a business rates retention scheme that enabled livetain a proportion of the business rates generated in their area. The new arrangements for the business effect on 1 April 2013. Billing authorities acting as agents on behalf of the major preceptors (10%), ce (50%) and themselves (40%) are required to make provisions for refunding ratepayers who have suc against the rateable value of their properties on the rating list.

The Council has included a provision of £0.37m (the overall provision in the Business Rates Collectio and this Council's share of the Local Business Rates Retention scheme is 40%) for appeals outstanding 2014 of £11.7m. However, local businesses can still appeal against the Rateable Value on the 2010 F March 2017. Therefore there are a number of future financial years where the cost of successful appeal the Council's Financial Statements.

It is difficult to estimate the likelihood of businesses both submitting and being successful with an appear has therefore made no further provision in the accounts.

# Note 47: Social Housing Contribution

The Councils' housing stock was transferred to Bromsgrove District Housing Trust (BDHT) on 29 Mar the Council still retains statutory responsibilities in respect of Strategic Housing Services. The Counci Strategic Housing Team which has responsibility for assessing the housing needs of the District, the housing strategies to meet those needs, developing partnership working with other organisations to en of affordable housing and schemes that support the improvement and regulation of private sector housing

In September 2012 members agreed to support the Business Plan / Development Programme that B the HCA which outlined the delivery of an affordable homes programme to 2017; Members approved the 30 units of BDHTs property stock up to a value of £4m for reinvestment into an affordable home Bromsgrove in support of the strategy.

In the Period to 31st March 2013 nine properties were disposed of, with a gross value of £1.680m, Br Councils share of this receipt was 50% ie £840k.

In line with the strategy detailed above BDHT were permitted to retain the total receipts for re-investm housing. During 2013/14 a further property was sold for £170k of which the Council's share was £85k.

cess land charges aims at present is nst all English and claim would be as ds, but none have atter.

ocal authorities to ss rates came into entral government cessfully appeals

n Fund is £0.92m g on the 31 March Rating list until 31 Is could impact on

al and the Council

ch 2004, however I has an in-house e development of able the provision Ig.

DHT submitted to e disposal of up to es programme in

omsgrove District

ent in local social

Fund Balance on 31 March

# Collection Fund Statement for the year ended 31 March 2014

The Collection Fund (England) is an agent's statement that reflects the statutory obligation for billing authorities to maintain a separate Collection Fund. The statement shows the transactions of the billing authority in relation to the collection from taxpayers and distribution to local authorities and the Government of council tax and non-domestic rates. Administration costs are borne by the General Fund and shown in the Comprehensive Income and Expenditure Statement. There is no requirement for a separate Collection Fund Balance Sheet. Instead, Collection Fund balances are distributed across the Balance Sheets of the billing authority, the Government and precepting authorities in accordance with their respective shares.

Revenue Account	Notes	Council	NNDR	Council	NNDR
		Тах		Tax	
		2013/14	2013/14	2012/13	2012/13
		£'000	£'000	£'000	£'000
INCOME					
Council Tax		(51,780)		(50,998)	
Council Tax benefits				(4,747)	
Non-Domestic Rates			(26,316)		(25,916)
Total Income		(51,780)	(26,316)	(55,745)	(25,916)
Expenditure					
Precepts and demands including distribution of estimated s	surplus:				
Worcestershire County Council	•	35,246	2,411	38,601	
West Mercia Police Authority		6,062	-	6,639	
Hereford and Worcester Fire & Rescue Authority		2,498	268	2,736	
Town & Parish Precepts	4	700		671	
Central Government			13,396		25,792
Bromsgrove District Council (including Parishes)		6,667	10,717	7,173	
		51,173	26,792	55,820	25,792
Business rate:					
Provision for appeals			923		-
Write offs		175	310	187	-
NNDR Cost of Collection Allowance			125		124
		175	1,358	187	124
(Surplus) / Deficit for the year		(432)	1,834	262	-
Movement of Fund Balance					
Fund balance on 1 April		(745)	-	(1,007)	
(Surplus) / Deficit for year		(432)	1,834	262	-

(1,177)

1,834

(745)

\_

## Note 1: Council Tax

Council tax income derives from charges raised according to the value of residential properties which have been classified into eight valuation bands, based upon 1 April 1991 values for this specific purpose. Individual charges are calculated by estimating the amount of income required from the Collection Fund to meet the demands of this Council, Worcestershire County Council, Police & Crime Commissioner West Mercia and Hereford & Worcester Fire & Rescue Authority and dividing this by the taxbase.

The basic amount of council tax (Bromsgrove District Council and major preceptors) for a band 'D' property was £1,487.93 (£1,484.27 2012/13). This multiplied by the proportion specified for each band gives the council tax for each property.

The Council Tax Base is the number of chargeable dwellings in each valuation band, adjusted for dwellings where discounts apply, and converted into an equivalent number of Band D properties. A collection rate of 99% has been assumed in the calculation of the tax base. Items for parish precepts are additional.

		20 <sup>-</sup>	13/14	
	Number of Properties on the valuation list	* Adjusted number of properties	Band D ratio	Band D equivalent number of properties
Property Category and Council Tax Banding				
A* - Disabled		3.50	5/9	1.94
<b>A</b> - up to £40,000	3,467	1,616.62	6/9	1,077.75
<b>B</b> - £40,001 to £52,000	7,118	5,108.86	7/9	3,973.56
<b>C</b> - £52,001 to £68,000	8,500	6,826.93	8/9	6,068.38
<b>D</b> - £68,001 to £88,000	7,578	6,593.99	9/9	6,593.99
<b>E</b> - £88,001 to £120,000	6,587	5,969.74	11/9	7,296.35
<b>F</b> - £120,001 to £160,000	3,334	3,093.27	13/9	4,468.06
<b>G</b> - £160,001 to £320,000	2,620	2,449.04	15/9	4,081.73
H - over £320,000	327	281.99	18/9	563.98
Gross Tax Base				34,125.74
Less assumed bad debt rate	1.00%			(341.23)
Council Tax Base				33,784.51

(Some of these figures have been rounded)

\* Adjusted number of properties after discounts, new & deleted dwellings

Property Category and Council Tax Banding	Number of Properties on the valuation list	* Adjusted number of properties	Band D ratio	2012/13 Band D equivalent number of properties
A* - Disabled		2.5	5/9	1.40
<b>A</b> - up to £40,000	3,396	2,722.0	6/9	1,814.70
<b>B</b> - £40,001 to £52,000	7,115	6,255.5	7/9	4,865.40
<b>C</b> - £52,001 to £68,000	8,397	7,575.0	8/9	6,733.30
<b>D</b> - £68,001 to £88,000	7,535	6,916.8	9/9	6,916.80
<b>E</b> - £88,001 to £120,000	6,558	6,114.8	11/9	7,473.60
<b>F</b> - £120,001 to £160,000	3,327	3,138.5	13/9	4,533.40
<b>G</b> - £160,001 to £320,000	2,611	2,471.3	15/9	4,118.80
H - over £320,000	329	278.8	18/9	557.50
Gross Tax Base				37,014.90
Non-Collection	1%			(371.04)
Council Tax Base				36,643.86

## Note 2: Council Tax Levels

	2013/14 BDC only	2012/13 BDC only
Property Category and Council Tax Banding	£	£
<b>A</b> - up to £40,000	131.01	128.57
<b>B</b> - £40,001 to £52,000	152.84	149.99
<b>C</b> - £52,001 to £68,000	174.68	171.42
<b>D</b> - £68,001 to £88,000	196.51	192.85
<b>E</b> - £88,001 to £120,000	240.18	235.71
<b>F</b> - £120,001 to £160,000	283.85	278.56
<b>G</b> - £160,001 to £320,000	327.52	321.42
H - over £320,000	393.02	385.70

## Note 3: National Non-Domestic Rates (NNDR)

NNDR is organised on a national basis with a Government specified rate of 46.2p for the financial year (45.8p 2012/13). Subject to the effects of transitional arrangements, local businesses pay rates calculated by multiplying their rateable value by that amount.

Following the localisation of business rates, the Council is responsible for collecting rates due from the ratepayers in its area. The Council then pays amounts over to the major preceptors - Central Government, Worcestershire County Council and Hereford & Worcester Fire & Rescue Authority, in accordance with a payment schedule determined at the start of each financial year. At year end NNDR balances are reflected in the appropriate shares across Bromsgrove District Council and the preceptors. The Council is also a member of the Greater Birmingham and Solihull Business Rates Retention Scheme Pooling Arrangement meaning that levy and safety net payments are calculated on a pooled rather than individual authority basis.

The NNDR income for the Council's area, after relief's and provisions, was £26,321,417 (£25,917,000 2012/13). This was based on a rateable value of £68,278,453 on 31st March 2014 (£68,833,071 on 31st March 2013)

## Note 4: Council Tax Major Preceptors

Worcestershire County Council West Mercia Police Authority Hereford and Worcester Fire and Rescue Authority Bromsgrove District Council (including Parish Councils) Distribution of Collection Fund Surplus	<b>2013/14</b> <b>£000s</b> 35,104 6,038 2,488 7,339	2012/13 £000s 38,075 6,549 2,699 7,737
Worcestershire County Council	142	525
West Mercia Police Authority	24	90
Hereford and Worcester Fire and Rescue Authority	10	37
Bromsgrove District Council (including Parish Councils)	29	107

## Note 5: Collection Fund Surpluses/Deficits

### **Council Tax**

The Collection Fund Balance is available for distribution to the authorities which precept on the Collection Fund. During 2013/14 a total of £0.205m was distributed to the precepting authorities as detailed in Note 5 above. The balance is set out below:

	2013/14	2012/13
	£000s	£000s
Balance brought forward 1st April	744	1,007
Surplus/Deficit(-) in the year	432	(263)
	1,176	744

This balance has accumulated due to both the collection rates and income received being higher than budgeted for at the beginning of the financial year. This surplus is available to be shared amongst the precepting authorities (prorata to the amount of the total precepts). The amount attributable to Bromsgrove District Council at 31 March 2014 is £169k (approximately 14%)

	2013/14	2012/13
	£000s	£000s
Bromsgrove District Council	169	105
Other precepting bodies	1,007	640
	1,176	745

### NNDR

Until 31 March 2013 all balances in relation to NNDR were attributable to Central Government. Following the localisation of business rates balances are attributable to Central Government, preceptors and Bromsgrove District Council in accordance with statutory proportions; the total deficit at 31 March 2014 is £1.834 million.

Preceptor	%	2013/14 £000
Central Government	50	-917
Worcestershire County Council	9	-165
Hereford and Worcester Fire & Rescue Authority	1	-18
Bromsgrove District Council	40	-734
Total		-1,834

## Note 6: Bad Debt Provision

	2013/14 £000s	2012/13 £000s
Balance as at 31st March	1,529	1,918
Council Tax		
Written-off during the year	28	(287)
Movement in provision	14	188
Non-Domestic Rates		
Written-off during the year	(325)	(554)
Movement in provision	310	265
Balance as at 31st March	1,556	1,529
Represented by:		
Council Tax Provision	1,010	967
Non-Domestic Rates Provision	546	562
	1,556	1,529

## Note 7: NNDR - Provision for Appeals

Provisions against successful appeals are charged to the Collection Fund. In addition to appeals settled during 2013/14 the following provisions have been charged and reflected in the net NNDR income figures:

	2013/14 £000s
Provision against 2012/13 and prior years amounts billed	651
Provision against 2013/14 amounts billed	<u> </u>

Bromsgrove District Council's share (40%, £369k) is reflected within provisions in Bromsgrove District Council's Balance Sheet.

## **Responsibilities for the Statement of Accounts**

### The Council's Responsibilities

The Council is required to:

- make arrangements for the proper administration of its financial affairs and to secure that one
   of its officers has the responsibility for the administration of those affairs. In this authority, that officer is the Executive Director (Finance & Resources);
- manage its affairs to secure economic, efficient and effective use of resources and safeguard its assets; and
- approve the Statement of Accounts by the date specified by the Secretary of State.

### Approval by the Council

I certify that the above Statement of Accounts was approved by Council at its meeting held on XX September 2014

Signed on behalf of Bromsgrove District Council

Councillor Margaret Sherrey Leader of the Council

XX September 2014

#### The Executive Director (Finance & Resources) Responsibilities

The Executive Director (Finance & Resources) is responsible for the preparation of the Council's Statement of Accounts in accordance with proper practice as set out in the CIPFA/LASAAC Code of Practice on Local Authority Accounting in Great Britain (the Code of Practice).

In preparing the Statement of Accounts, the Executive Director (Finance & Resources) has:

- selected suitable accounting policies and then applied them consistently;
- made judgements and estimates that were reasonable and prudent;
- complied with the Local Authority Code of Practice.

The Executive Director (Finance & Resources) has also:

- kept accounting records which were up to date;
- taken reasonable steps for the prevention and detection of fraud and other irregularities.

#### Certification of the accounts by the Executive Director (Finance & Resources)

In accordance with the requirements of the Accounts and Audit Regulations 2011, I certify that by signing this statement the Statement of Accounts give a true and fair view of the financial position of the authority at the accounting date and its income and expenditure for the year ended 31 March 2014.

# Auditor's Report

## **Glossary of Terms**

Appendix A

## ABBREVIATIONS

The symbol "k" following a figure represents thousand.

The symbol "m" following a figure represents million.

## ACCRUALS

This is the accounting concept that income and expenditure are shown in the financial year they are earned or incurred, not as money is received or paid.

## ADDED YEARS

Additional years of service awarded to increase benefits of employees taking early retirement. This is no longer provided as a benefit by Bromsgrove District Council.

## BUDGET

The Council's statement of spending plans for both revenue and capital for a financial year, expressed in financial terms.

## CAPITAL CHARGE

A charge to service revenue accounts to reflect the cost of non-current assets used in the provision of a service.

## CAPITAL EXPENDITURE

Capital expenditure is expenditure on acquisition or construction of assets which have a value to the Council for more than one year. Examples are land, buildings, vehicle, plant and equipment and computer software. Capital Expenditure can also be used to enhance existing assets so as to significantly prolong their useful life, increase their market value or increase the use of the asset.

## CAPITAL FINANCING

This term describes the method of financing capital expenditure. The principal methods are loan financing, leasing, capital receipts, capital grants and contributions from third parties.

## CAPITAL RECEIPTS

Income received from the sale of the Council's fixed assets such as land and buildings. This money is available, subject to rules laid down by Central Government to finance new capital expenditure or to repay debt.

## CODE OF PRACTICE ("THE CODE")

The purpose of the Code is to act as a guide to preparing and presenting the Council's accounts so that they conform to various legal requirements and so that the accounts present a true and fair view of the council's financial activities and financial position

## COLLECTION FUND

The Collection Fund is a statutory fund set up under the provisions of the Local Government Finance Act 1988. The fund accounts for income which is collectable from Council Tax and National Non Domestic Rates (NNDR) payers and for payments to the major precepting authorities and to the Government in relation to NNDR.

## COMMUNITY ASSETS

Assets that the local authority intends to hold in perpetuity, that have no determinable useful life and that may have restrictions on their disposal. Examples of community assets are parks and open spaces.

## CONSISTENCY

The concept that the accounting treatment of like items within an accounting period and from one period to the next is the same.

## CONTINGENT LIABILITIES

Potential losses for which a future event will establish whether a liability exists and for which it is inappropriate to set up a provision in the accounts.

## CORPORATE AND DEMOCRATIC CORE

The corporate and democratic core comprises all activities which local authorities engage in specifically because they are elected, multi-purpose authorities. The costs of these activities are thus over and above those which would be incurred by a series of independent, single purpose, nominated bodies managing the same services. There is, therefore, no logical basis for apportioning these costs to services.

## COUNCIL TAX

The Council Tax is the main form of local taxation in England, Scotland and Wales and is used to fund the service provided by local Council's and Police and Fire Authorities. The base for the tax is residential property. Each dwelling is allocated to one of eight bands coded by letters A through H on the basis of its assumed capital value as of 1<sup>st</sup> April 1991. The basic amount of Council tax, expressed as the annual levy on a Band D property, is calculated by dividing the revenue expenditure requirement by the Council tax base. The Council tax amounts of properties in other bands are calculated by applying ratios set by central Government to the basic amount of Council tax.

## CREDITORS

This is monies owed by the Council to others for goods and services that have been supplied but not paid for by the end of the financial year.

## CURTAILMENT

This relates to transactions for retirement benefits (pensions) and reflects the costs associated with an event that reduces the expected years of future service of present employees or reduces for a number of employees the accrual of defined benefits for some or all of their future service. The cost of curtailments is reflected in the employer's net cost of service in the income & expenditure account (in non distributed costs).

## DEBTORS

This is sums owing to the Council from others for goods and services that they have received but have not been paid for by the end of the financial year.

## DEFERRED CAPITAL RECEIPTS

These transactions arise when fixed assets are sold and the amounts owed by the purchasers are repaid over a number of years. The balance is reduced by the amount repayable in any financial year.

## DEFERRED LIABILITIES

These are creditor balances repayable after at least one year.

## DEPRECIATION

The measure of the wearing out, consumption or other reduction in the useful economic life of a non-current asset, whether arising from use, effluxion of time or obsolescence through technological or other changes.

## EARMARKED RESERVES

These are reserves set aside for a specific purpose, a particular service or type of expenditure.

## FIXED ASSETS

These are tangible assets that yield benefit to the Council and the services it provides for a period of more than a year.

## **EXCEPTIONAL ITEMS**

Material items which derive from events or transactions that fall within the ordinary activities of the authority and which need to be disclosed separately by virtue of their size or incidence to give fair presentation of the accounts.

## **EXTRAORDINARY ITEMS**

Material items, possessing a high degree of abnormality, which derive from events or transactions that fall outside the ordinary activities of the authority and which are not expected to recur. They do not include exceptional items, nor do they include prior period items, merely because they relate to a prior period.

## FAIR VALUE

The fair value of an asset is the price at which it could be exchanged in an arm's length transaction, less, where applicable, any grants receivable towards the purchase or use of the asset.

## FINANCE LEASE

A lease that transfers substantially all the risks and rewards of ownership of a non-current asset to the lessee. Such a transfer of risks and rewards may be presumed to occur if at the inception of the lease the present value of the minimum lease payments, including any initial payment, amounts to substantially all of the fair value of the leased asset.

## **GOING CONCERN**

The concept that the authority will remain in operational existence for the foreseeable future, in particular that the revenue accounts and balance sheet assume no intention to curtail significantly the scale of operations.

## **GOVERNMENT GRANTS**

Assistance by government and inter-government agencies and similar bodies, whether local, national or international, in the form of cash or transfers of assets to an authority in return for past or future compliance with certain conditions relating to the activities of the authority.

## HOUSING SUBSIDY

This represents a Government grant payable towards the cost of providing Local Council housing and the management and maintenance of that housing.

## IMPAIRMENT

This is when the carrying value of an asset, whether it is carried at historical cost or valuation, would no longer be recoverable. Examples of events and changes in circumstances that indicate an impairment are; a significant decline in a fixed asset's market value during the period; or evidence of obsolescence or physical damage to the asset.

## INTANGIBLE ASSETS

Intangible Assets represent expenditure that has been properly capitalised but which does not create a tangible asset for the Council. Intangible assets include acquired and internally developed software used in the services provided or administration that qualify for recognition as an intangible asset.

## **INFRASTRUCTURE ASSETS**

Non-current assets that are inalienable, expenditure on which is recoverable only by continued use of the asset created. Examples of infrastructure assets are highways and footpaths.

## INVENTORIES

Comprise the following categories:

- a) goods or other assets purchased for resale;
- b) consumable stores;
- c) raw materials and components purchased for incorporation into products for sale;
- d) products and services in intermediate stages of completion;
- e) long-term contract balances; and
- f) finished goods.

## INVESTMENTS

A long-term investment is an investment that is being held for use on a continuing basis in the activities of the authority. Investments should be so classified only where an intention to hold the investment for the long term can clearly be demonstrated or where there are restrictions as to the investor's ability to dispose of the investment.

Investments which do not meet the above criteria should be classified as current assets.

### **INVESTMENT PROPERTIES**

Interest in land and/or buildings:

- a) in respect of which construction work and development have been completed; and
- b) which is held for its investment potential, any rental income being negotiated at arm's length.

## LONG-TERM CONTRACTS

A contract entered into for the design, manufacture or construction of a substantial asset or the provision of a service (or a combination of assets or services which together constitute a single project), where the time taken to substantially complete the contract is such that the contract activity falls into different accounting periods. Some contracts with a shorter duration than one year should be accounted for as long-term contracts, if they are sufficiently material to the activity of the period.

## NATIONAL NON-DOMESTIC RATE POOL (NNDR/POOL)

Businesses pay national non domestic rates instead of Council Tax. It is a levy calculated by multiplying the national rate in the pound set by central Government by the rateable value of the property the business occupies. It is also often referred to as business rates. Non domestic rates are collected from businesses by billing authorities and paid over to the national pool. These monies are then redistributed back to the Council and other authorities based on a standard amount per head of local adult population. The amount is fixed at the beginning of each financial year.

### NET BOOK VALUE

The amount at which non-current assets are included in the balance sheet i.e. the historical cost or current value, less the cumulative amounts provided for depreciation.

### NET REALISABLE VALUE

The open market value of the asset in its existing use (or open market value in the case of a non-operational asset), less any expenses incurred in realising the asset.

## NON-CURRENT ASSETS

Tangible assets that yield benefits to the local authority and the services it provides for a period of more than one year.

## NON-OPERATIONAL ASSETS

non-current assets held by a local authority but not directly occupied, used or consumed in the delivery of services. Examples of non-operational assets are investment properties and assets that are surplus to requirements, pending sale or redevelopment.

#### **OPERATING LEASE**

A lease other than a finance lease.

## **OPERATIONAL ASSETS**

Non-current assets held and occupied, used or consumed by the local authority in the direct delivery of those services for which it has either a statutory or discretionary responsibility.

### PRECEPT

A precept is a charge raised by one authority on another authority to meet its net expenditure. The major precepting authorities for this Council which precept on the Collection Fund are Worcestershire County Council, West Mercia Police Authority and Hereford and Worcester Fire and Rescue Authority. The local precepting authorities, which precept directly on the Council's General Fund, are the 20 Parish Councils within the Bromsgrove area.

### PROVISIONS

These are sums of money set aside to meet specific expenses which are likely or certain to be incurred, but where the amounts cannot be accurately determined or dates on which they will arise.

## **POST BALANCE SHEET EVENTS**

Those events, both favourable and unfavourable, which occur between the balance sheet date and the date on which the Statement of Accounts is signed by the responsible financial officer.

## PRIOR YEAR ADJUSTMENTS

Those material adjustments applicable to prior years, arising from changes in accounting policies or from the correction of fundamental errors. They do not include normal recurring corrections or adjustments of accounting estimates in prior years.

#### PRUDENCE

The concept that revenue is not anticipated, but is recognised only when realised, in the form either of cash or of other assets, the ultimate cash realisation of which can be assessed with reasonable certainty.

### RESERVES

These are sums of money set aside to meet the cost of specific future expenditure.

### **REVENUE SUPPORT GRANT**

This is the Government Grant provided by the Department of Communities and Local Government (DCLG), which is based on the Government's perception as to what should be spent on local services via the Formula Spending Share. The amount provided by the DCLG is fixed at the beginning of each financial year.

## **REVENUE BALANCES**

These reserves represent surplus accumulated from previous years which can be used in the future.

## **REVENUE EXPENDITURE FUNDED FROM CAPITAL UNDER STATUTE**

Revenue Expenditure funded from Capital Under Statute is expenditure which does not create a tangible asset for the Council. An example would be a grant made to another organisation for them to use for capital expenditure.

## UNAPPORTIONABLE CENTRAL OVERHEADS/NON DISTRIBUTED COSTS

These are overheads for which no user now benefits and should not be apportioned to services.

#### USEFUL LIFE

The period over which the local authority will derive benefits from the use of a non-current asset.